



#### Track Rating: Soft 5, Weather: Fine, Rail Position: +2.5m Entire

Section Field		s				Overall 1:10.24 (0:12.22)	1000m 0:58.02 (0:11.27)	800m 0:46.75 (0:12.14)	600m 0:34.61 (0:11.59)	400m 0:23.02 (0:11.30)	200m 0:11.72 (0:11.72)		Last 600m 0:34.61	
Rank	TAI	3 Horse/Jockey	Barrier	Top Speed [km/h]	Fastest Section							Margin		Distance Travelled [m]
1	12	BLUE KENTUCKY GIRL	3	66.3	0:11.12	1:10.24 [1]	0:57.82 [3]	0:46.51 [3]	0:34.40 [3]	0:22.84 [3]	0:11.72 [1]	1:10.24	0:34.40	
		Jackson Murphy		1000m	400m	(0:12.42)	(0:11.31)	(0:12.11)	(0:11.56)	(0:11.12)	(0:11.72)			
2	2	BIG DEMEANOR	6	66.7	0:11.16	1:10.31 [2]	0:57.62 [4]	0:46.38 [4]	0:34.25 [4]	0:22.81 [4]	0:11.65 [4]	0.37L	0:34.25	+0
		Angela Jones		1000m	400m	(0:12.69)	(0:11.24)	(0:12.13)	(0:11.44)	(0:11.16)	(0:11.65)			
3	8	SCRUB CHAIN	12	67.5	0:11.15	1:10.51 [3]	0:57.22 [10]	0:46.06 [8]	0:34.03 [8]	0:22.86 [7]	0:11.71 [6]	1.56L	0:34.03	+4
		Justin Stanley		1000m	400m	(0:13.29)	(0:11.16)	(0:12.03)	(0:11.17)	(0:11.15)	(0:11.71)			
4	3	BIKER	2	67.2	0:11.10	1:10.53 [4]	0:57.66 [6]	0:46.56 [5]	0:34.45 [5]	0:22.96 [6]	0:11.71 [7]	1.71L	0:34.45	-1
		Melea Castle		1000m	1000m	(0:12.87)	(0:11.10)	(0:12.11)	(0:11.49)	(0:11.25)	(0:11.71)			
5	5	FRASER'S RIDGE	10	65.9	0:11.13	1:10.57 [5]	0:57.39 [9]	0:45.92 [9]	0:34.08 [9]	0:22.86 [8]	0:11.73 [8]	1.92L	0:34.08	-1
		Les Tilley		400m	400m	(0:13.18)	(0:11.47)	(0:11.84)	(0:11.22)	(0:11.13)	(0:11.73)			
6	7	OFFANGO	5	66.8	0:11.22	1:10.58 [6]	0:58.30 [2]	0:47.08 [2]	0:34.95 [1]	0:23.36 [1]	0:12.03 [2]	1.98L	0:34.95	+1
		Ryan Wiggins		1000m	1000m	(0:12.28)	(0:11.22)	(0:12.13)	(0:11.59)	(0:11.33)	(0:12.03)			
7	11	SILVERADO MISS	8	66.9	0:11.25	1:10.80 [7]	0:57.99 [5]	0:46.69 [6]	0:34.52 [6]	0:23.26 [5]	0:12.01 [5]	3.29L	0:34.52	+5
		Georgina Cartwright		Overall	400m	(0:12.81)	(0:11.30)	(0:12.17)	(0:11.26)	(0:11.25)	(0:12.01)			
8	10	SHE'SGOTACCESS	1	67.1	0:11.27	1:10.80 [8]	0:58.58 [1]	0:47.31 [1]	0:35.14 [2]	0:23.50 [2]	0:12.17 [3]	3.29L	0:35.14	+1
		Robbie Dolan		Overall	1000m	(0:12.22)	(0:11.27)	(0:12.17)	(0:11.64)	(0:11.33)	(0:12.17)			
9	4	RHUVAAL	9	66.5	0:11.28	1:10.83 [9]	0:57.92 [7]	0:46.57 [7]	0:34.45 [7]	0:23.11 [9]	0:11.83 [9]	3.47L	0:34.45	-2
		Jake Molloy		1000m	400m	(0:12.91)	(0:11.35)	(0:12.12)	(0:11.34)	(0:11.28)	(0:11.83)			
10	6	GENERAL JETBALL	13	66.4	0:11.17	1:11.74 [10]	0:58.04 [11]	0:46.74 [11]	0:34.77 [11]	0:23.60 [11]	0:12.28 [11]	8.79L	0:34.77	+3
		Marnu Potgieter		600m	600m	(0:13.70)	(0:11.30)	(0:11.97)	(0:11.17)	(0:11.32)	(0:12.28)			

Scratched: Rivelly (#13), The Dark Side (#9)

Report Created: Fri 12 July 2024 11:59 GMT+10 (Note: Timing is based on position data)

- [] Ranking at each section and finish
- -:--- No data available at this section

NA No data available

SCN Saddle cloth number

**DNF** Did not finish

**DNT** Did not track



Page 1/13





### Track Rating: Soft 5, Weather: Fine, Rail Position: +2.5m Entire

Section Field Times				Overall 1:10.24 (0:12.22)	1000m 0:58.02 (0:11.27)	800m 0:46.75 (0:12.14)	600m 0:34.61 (0:11.59)	400m 0:23.02 (0:11.30)	200m 0:11.72 (0:11.72)					
Rank	TAB	Horse/Jockey	Barrier	Top Speed [km/h]	Fastest Section							Margin		Distance Travelled [m]
11	1	AGNES WATERS	11	66.0	0:11.32	1:12.02 [11]	0:58.99 [8]	0:47.31 [10]	0:35.35 [10]	0:24.03 [10]	0:12.66 [10]	10.44L	0:35.35	+1
		Dylan Bennett		600m	600m	(0:13.03)	(0:11.68)	(0:11.96)	(0:11.32)	(0:11.37)	(0:12.66)			

Scratched: Rivelly (#13), The Dark Side (#9)

Report Created: Fri 12 July 2024 11:59 GMT+10 (Note: Timing is based on position data)

- [] Ranking at each section and finish
- -:--- No data available at this section

NA No data available

SCNSaddle cloth numberDNFDid not finish

**DNT** Did not track



Page 2/13

1	

Horse/Jockey Name	Blue Kentucky Girl	
Final Rank	1	
Fastest Section Time (Section)	0:11.12 (400m)	Ũ
Top Speed [km/h] (Section)	66.3 (1000m)	RACING
Race State	Finished	QUEENSLAND



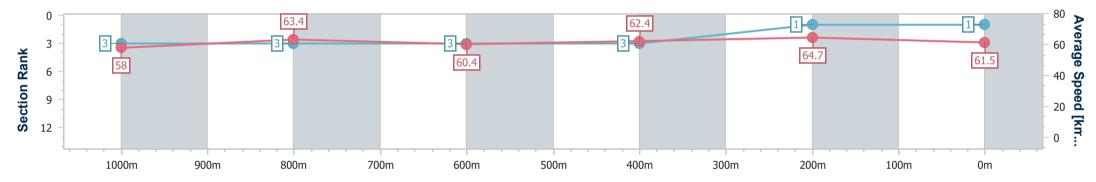
Page 3/13

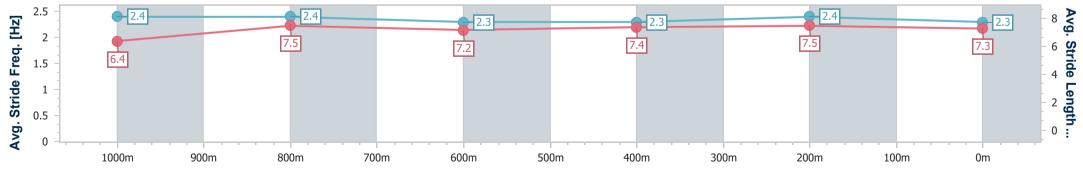
TRIPLESDATA

Track Rating: Soft 5, Weather: Fine, Rail Position: +2.5m Entire

data processed by

Section	Overall	1000m	800m	600m	400m	200m				
Section Times	1:10.24 [1] (0:12.42)	0:57.82 [3] (0:11.31)	0:46.51 [3] (0:12.11)	0:34.40 [3] (0:11.56)	0:22.84 [3] (0:11.12)	0:11.72 [1] (0:11.72)				
Average Speed [km/h]	58.0	63.4	60.4	62.4	64.7	61.5				
Top Speed [km/h]	65.9	66.3	61.8	65.2	65.9	63.8				
Avg. Dist. to Rail [m]	0.7	1.1	1.7	1.8	4.2	5.5				
Avg. Stride Freq. [Hz]	2.4	2.4	2.3	2.3	2.4	2.3				
Avg. Stride Length [m]	6.4	7.5	7.2	7.4	7.5	7.3				





Report Created: Fri 12 July 2024 11:59 GMT+10

[] Ranking at each section and finish

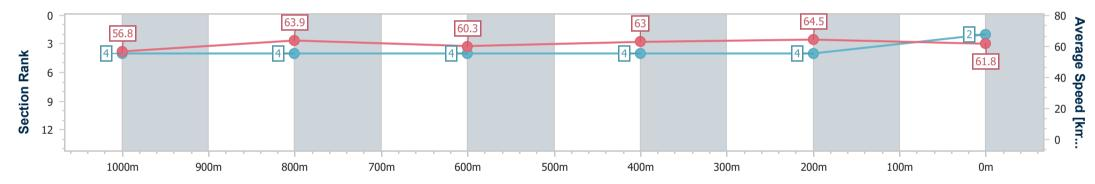
-:--- No data available at this section

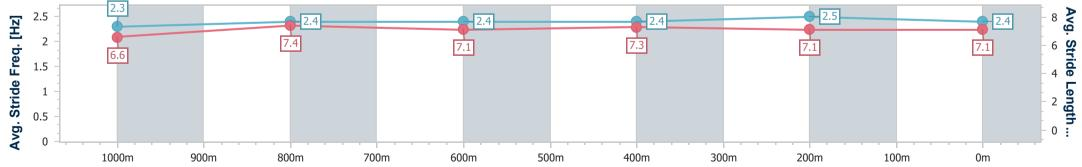
Horse/Jockey Name	Big Demeanor	
Final Rank	2	
Fastest Section Time (Section)	0:11.16 (400m)	Ũ
Top Speed [km/h] (Section)	66.7 (1000m)	RACING
Race State	Finished	QUEENSLAND



Track Rating: Soft 5, Weather: Fine, Rail Position: +2.5m Entire

Section	Overall	1000m	800m	600m	400m	200m				
Section Times	1:10.31 [2] (0:12.69)	0:57.62 [4] (0:11.24)	0:46.38 [4] (0:12.13)	0:34.25 [4] (0:11.44)	0:22.81 [4] (0:11.16)	0:11.65 [4] (0:11.65)				
Average Speed [km/h]	56.8	63.9	60.3	63.0	64.5	61.8				
Top Speed [km/h]	65.7	66.7	62.2	65.0	65.4	64.9				
Avg. Dist. to Rail [m]	1.4	0.7	2.1	4.5	7.0	8.7				
Avg. Stride Freq. [Hz]	2.3	2.4	2.4	2.4	2.5	2.4				
Avg. Stride Length [m]	6.6	7.4	7.1	7.3	7.1	7.1				





Report Created: Fri 12 July 2024 11:59 GMT+10

[] Ranking at each section and finish

-:--- No data available at this section

NA No data available



Page 4/13

Horse/Jockey Name	Scrub Chain	
Final Rank	3	
Fastest Section Time (Section)	0:11.15 (400m)	Ũ
Top Speed [km/h] (Section)	67.5 (1000m)	RACING
Race State	Finished	QUEENSLAND



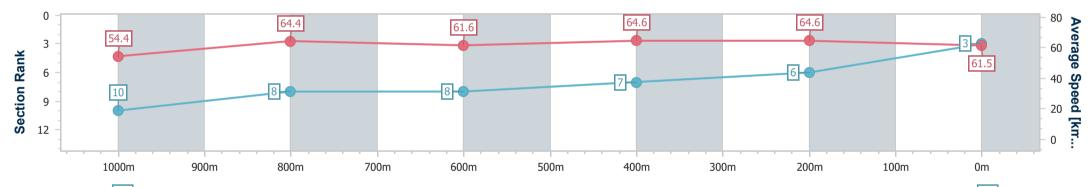
Page 5/13

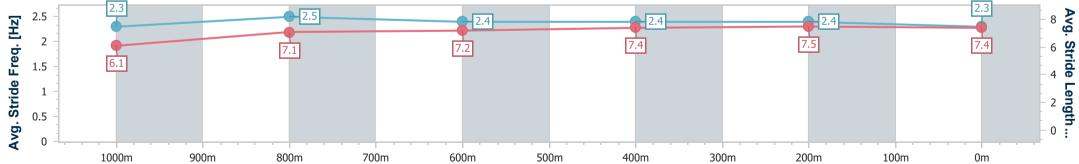
TRIPLESDATA

Track Rating: Soft 5, Weather: Fine, Rail Position: +2.5m Entire

data processed by

Section	Overall	1000m	800m	600m	400m	200m				
Section Times	1:10.51 [3] (0:13.29)	0:57.22 [10] (0:11.16)	0:46.06 [8] (0:12.03)	0:34.03 [8] (0:11.17)	0:22.86 [7] (0:11.15)	0:11.71 [6] (0:11.71)				
Average Speed [km/h]	54.4	64.4	61.6	64.6	64.6	61.5				
Top Speed [km/h]	66.3	67.5	63.1	65.9	65.3	65.0				
Avg. Dist. to Rail [m]	4.0	0.9	3.4	3.9	5.4	7.6				
Avg. Stride Freq. [Hz]	2.3	2.5	2.4	2.4	2.4	2.3				
Avg. Stride Length [m]	6.1	7.1	7.2	7.4	7.5	7.4				





Report Created: Fri 12 July 2024 11:59 GMT+10

[] Ranking at each section and finish

-:--- No data available at this section

Horse/Jockey Name	Biker	
Final Rank	4	
Fastest Section Time (Section)	0:11.10 (1000m)	Ũ
Top Speed [km/h] (Section)	67.2 (1000m)	RACING
Race State	Finished	QUEENSLAND

Rockhampton QLD Professional Race 1: CHAS JONES MEMORIAL QTIS Two-Year-Old and Three-Year-Old Maiden Plate - 1200m 12 July 2024 - 11:29



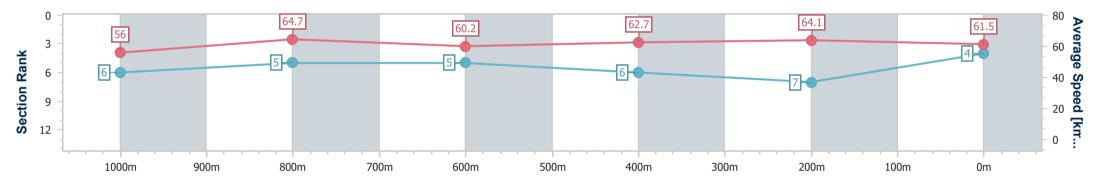
Page 6/13

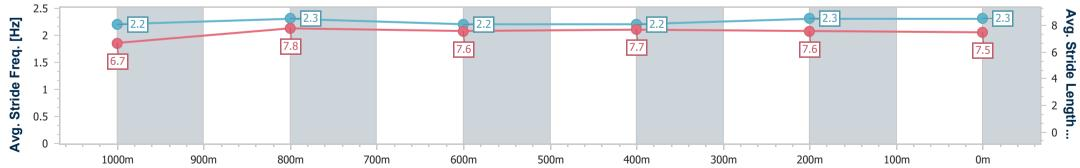
TRIPLESDATA

Track Rating: Soft 5, Weather: Fine, Rail Position: +2.5m Entire

data processed by

Section	Overall	1000m	800m	600m	400m	200m			
Section Times	1:10.53 [4] (0:12.87)	0:57.66 [6] (0:11.10)	0:46.56 [5] (0:12.11)	0:34.45 [5] (0:11.49)	0:22.96 [6] (0:11.25)	0:11.71 [7] (0:11.71)			
Average Speed [km/h]	56.0	64.7	60.2	62.7	64.1	61.5			
Top Speed [km/h]	66.5	67.2	61.3	64.3	65.5	64.1			
Avg. Dist. to Rail [m]	0.4	0.5	1.5	2.6	3.1	5.4			
Avg. Stride Freq. [Hz]	2.2	2.3	2.2	2.2	2.3	2.3			
Avg. Stride Length [m]	6.7	7.8	7.6	7.7	7.6	7.5			





Report Created: Fri 12 July 2024 11:59 GMT+10

Ranking at each section and finish []

No data available at this section (-1) =

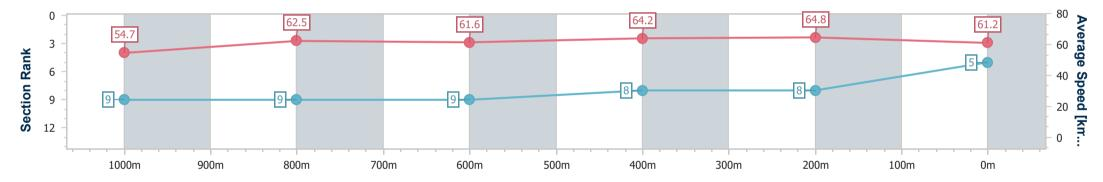
No data available NA

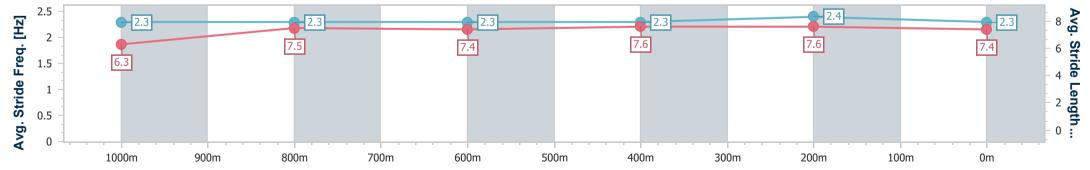
Horse/Jockey Name	Fraser's Ridge	
Final Rank	5	
Fastest Section Time (Section)	0:11.13 (400m)	Ũ
Top Speed [km/h] (Section)	65.9 (400m)	RACING
Race State	Finished	QUEENSLAND



Track Rating: Soft 5, Weather: Fine, Rail Position: +2.5m Entire

Section	Overall	1000m	800m	600m	400m	200m				
Section Times	1:10.57 [5] (0:13.18)	0:57.39 [9] (0:11.47)	0:45.92 [9] (0:11.84)	0:34.08 [9] (0:11.22)	0:22.86 [8] (0:11.13)	0:11.73 [8] (0:11.73)				
Average Speed [km/h]	54.7	62.5	61.6	64.2	64.8	61.2				
Top Speed [km/h]	63.3	63.9	63.8	65.8	65.9	65.3				
Avg. Dist. to Rail [m]	4.0	0.7	1.5	2.8	2.7	4.3				
Avg. Stride Freq. [Hz]	2.3	2.3	2.3	2.3	2.4	2.3				
Avg. Stride Length [m]	6.3	7.5	7.4	7.6	7.6	7.4				





Report Created: Fri 12 July 2024 11:59 GMT+10

[] Ranking at each section and finish

-:--- No data available at this section

NA No data available



Page 7/13

Horse/Jockey Name	Offango	
Final Rank	6	
Fastest Section Time (Section)	0:11.22 (1000m)	Ũ
Top Speed [km/h] (Section)	66.8 (1000m)	RACING
Race State	Finished	QUEENSLAND



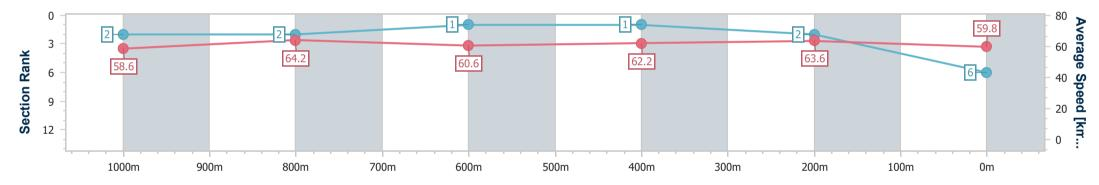
Page 8/13

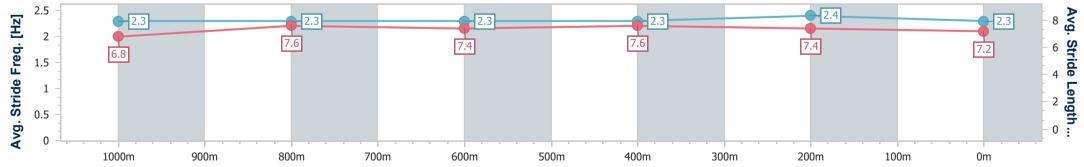
TRIPLESDATA

Track Rating: Soft 5, Weather: Fine, Rail Position: +2.5m Entire

data processed by

Section	Overall	1000m	800m	600m	400m	200m				
Section Times	1:10.58 [6] (0:12.28)	0:58.30 [2] (0:11.22)	0:47.08 [2] (0:12.13)	0:34.95 [1] (0:11.59)	0:23.36 [1] (0:11.33)	0:12.03 [2] (0:12.03)				
Average Speed [km/h]	58.6	64.2	60.6	62.2	63.6	59.8				
Top Speed [km/h]	66.8	66.8	62.6	64.0	65.4	62.8				
Avg. Dist. to Rail [m]	0.4	0.6	2.5	2.5	2.4	2.2				
Avg. Stride Freq. [Hz]	2.3	2.3	2.3	2.3	2.4	2.3				
Avg. Stride Length [m]	6.8	7.6	7.4	7.6	7.4	7.2				





Report Created: Fri 12 July 2024 11:59 GMT+10

[] Ranking at each section and finish

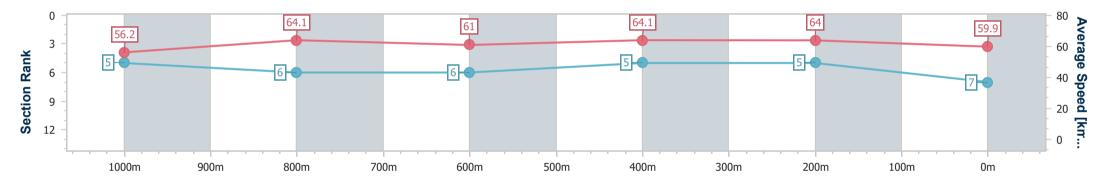
-:--- No data available at this section

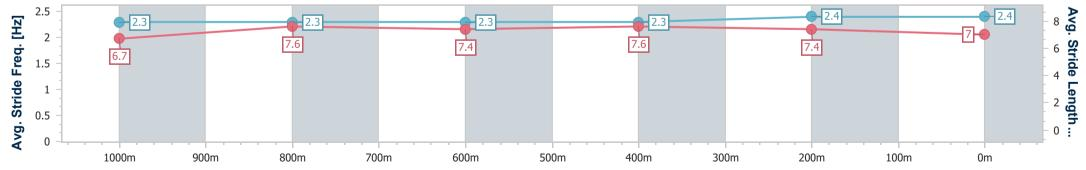
Horse/Jockey Name	Silverado Miss	
Final Rank	7	
Fastest Section Time (Section)	0:11.25 (400m)	Ũ
Top Speed [km/h] (Section)	66.9 (Overall)	RACING
Race State	Finished	QUEENSLAND



Track Rating: Soft 5, Weather: Fine, Rail Position: +2.5m Entire

Section	Overall	1000m	800m	600m	400m	200m				
Section Times	1:10.80 [7] (0:12.81)	0:57.99 [5] (0:11.30)	0:46.69 [6] (0:12.17)	0:34.52 [6] (0:11.26)	0:23.26 [5] (0:11.25)	0:12.01 [5] (0:12.01)				
Average Speed [km/h]	56.2	64.1	61.0	64.1	64.0	59.9				
Top Speed [km/h]	66.9	66.5	62.6	65.0	65.7	63.0				
Avg. Dist. to Rail [m]	2.4	1.4	3.5	4.9	6.7	7.8				
Avg. Stride Freq. [Hz]	2.3	2.3	2.3	2.3	2.4	2.4				
Avg. Stride Length [m]	6.7	7.6	7.4	7.6	7.4	7.0				





Report Created: Fri 12 July 2024 11:59 GMT+10

[] Ranking at each section and finish

-:--- No data available at this section

NA No data available



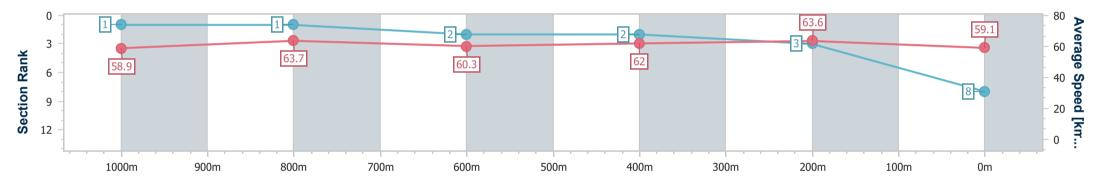
Page 9/13

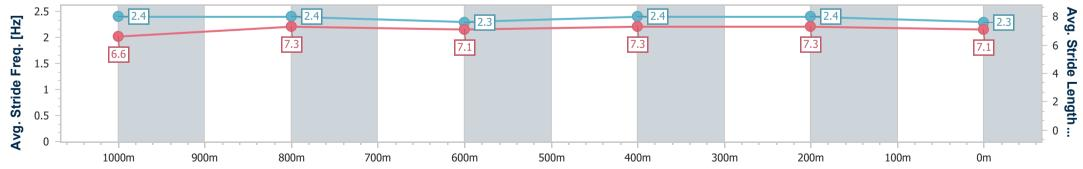
Horse/Jockey Name	She'sgotaccess	
Final Rank	8	
Fastest Section Time (Section)	0:11.27 (1000m)	Ũ
Top Speed [km/h] (Section)	67.1 (Overall)	RACING
Race State	Finished	QUEENSLAND



Track Rating: Soft 5, Weather: Fine, Rail Position: +2.5m Entire

Section	Overall	1000m	800m	600m	400m	200m				
Section Times	1:10.80 [8] (0:12.22)	0:58.58 [1] (0:11.27)	0:47.31 [1] (0:12.17)	0:35.14 [2] (0:11.64)	0:23.50 [2] (0:11.33)	0:12.17 [3] (0:12.17)				
Average Speed [km/h]	58.9	63.7	60.3	62.0	63.6	59.1				
Top Speed [km/h]	67.1	67.0	61.6	64.2	64.5	63.1				
Avg. Dist. to Rail [m]	0.8	0.7	2.5	2.6	3.0	3.3				
Avg. Stride Freq. [Hz]	2.4	2.4	2.3	2.4	2.4	2.3				
Avg. Stride Length [m]	6.6	7.3	7.1	7.3	7.3	7.1				





Report Created: Fri 12 July 2024 11:59 GMT+10

[] Ranking at each section and finish

-:--- No data available at this section

NA No data available



Page 10/13

Horse/Jockey Name	Rhuvaal	
Final Rank	9	
Fastest Section Time (Section)	0:11.28 (400m)	Ũ
Top Speed [km/h] (Section)	66.5 (1000m)	RACING
Race State	Finished	QUEENSLAND



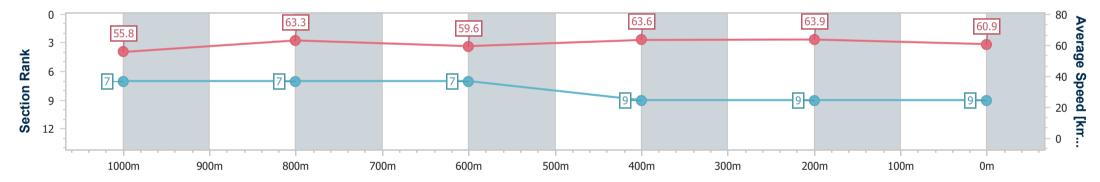
Page 11/13

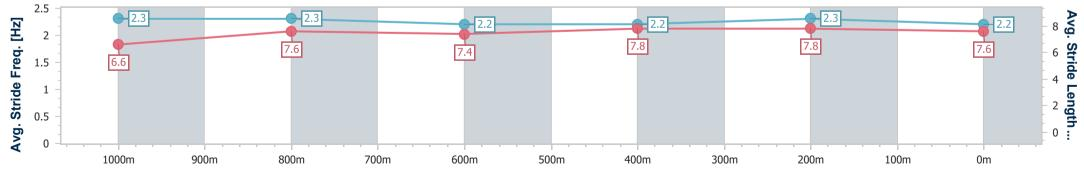
TRIPLESDATA

Track Rating: Soft 5, Weather: Fine, Rail Position: +2.5m Entire

data processed by

Section	Overall	1000m	800m	600m	400m	200m			
Section Times	1:10.83 [9] (0:12.91)	0:57.92 [7] (0:11.35)	0:46.57 [7] (0:12.12)	0:34.45 [7] (0:11.34)	0:23.11 [9] (0:11.28)	0:11.83 [9] (0:11.83)			
Average Speed [km/h]	55.8	63.3	59.6	63.6	63.9	60.9			
Top Speed [km/h]	65.8	66.5	61.0	64.6	65.1	64.0			
Avg. Dist. to Rail [m]	1.9	0.5	0.8	1.6	3.1	7.6			
Avg. Stride Freq. [Hz]	2.3	2.3	2.2	2.2	2.3	2.2			
Avg. Stride Length [m]	6.6	7.6	7.4	7.8	7.8	7.6			





Report Created: Fri 12 July 2024 11:59 GMT+10

[] Ranking at each section and finish

-:--- No data available at this section

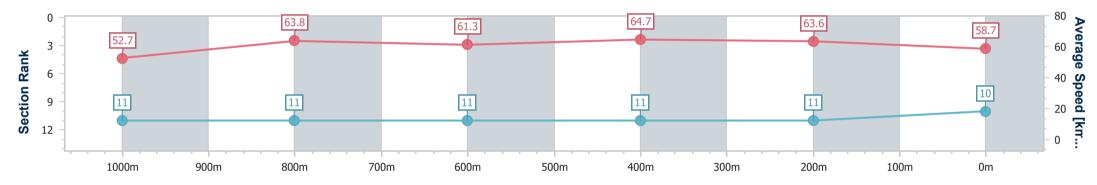
١.	

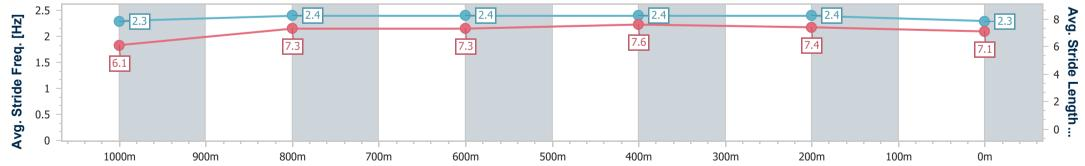
Horse/Jockey Name	General Jetball	
Final Rank	10	
Fastest Section Time (Section)	0:11.17 (600m)	Ũ
Top Speed [km/h] (Section)	66.4 (600m)	RACING
Race State	Finished	QUEENSLAND



Track Rating: Soft 5, Weather: Fine, Rail Position: +2.5m Entire

Section	Overall	1000m	800m	600m	400m	200m				
Section Times	1:11.74 [10] (0:13.70)	0:58.04 [11] (0:11.30)	0:46.74 [11] (0:11.97)	0:34.77 [11] (0:11.17)	0:23.60 [11] (0:11.32)	0:12.28 [11] (0:12.28)				
Average Speed [km/h]	52.7	63.8	61.3	64.7	63.6	58.7				
Top Speed [km/h]	64.4	65.0	63.3	66.4	65.7	61.4				
Avg. Dist. to Rail [m]	5.5	0.8	2.5	6.1	8.8	8.8				
Avg. Stride Freq. [Hz]	2.3	2.4	2.4	2.4	2.4	2.3				
Avg. Stride Length [m]	6.1	7.3	7.3	7.6	7.4	7.1				





Report Created: Fri 12 July 2024 11:59 GMT+10

[] Ranking at each section and finish

-:--- No data available at this section

NA No data available



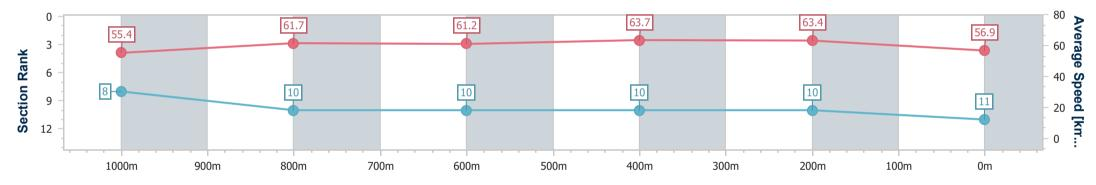
Page 12/13

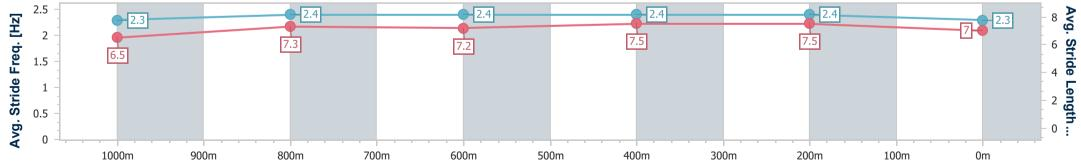
Horse/Jockey Name	Agnes Waters	
Final Rank	11	
Fastest Section Time (Section)	0:11.32 (600m)	Ũ
Top Speed [km/h] (Section)	66.0 (600m)	RACING
Race State	Finished	QUEENSLAND



Track Rating: Soft 5, Weather: Fine, Rail Position: +2.5m Entire

Section	Overall	1000m	800m	600m	400m	200m			
Section Times	1:12.02 [11] (0:13.03)	0:58.99 [8] (0:11.68)	0:47.31 [10] (0:11.96)	0:35.35 [10] (0:11.32)	0:24.03 [10] (0:11.37)	0:12.66 [10] (0:12.66)			
Average Speed [km/h]	55.4	61.7	61.2	63.7	63.4	56.9			
Top Speed [km/h]	61.7	63.6	63.0	66.0	65.7	61.2			
Avg. Dist. to Rail [m]	4.1	0.5	1.9	4.3	6.2	5.9			
Avg. Stride Freq. [Hz]	2.3	2.4	2.4	2.4	2.4	2.3			
Avg. Stride Length [m]	6.5	7.3	7.2	7.5	7.5	7.0			





Report Created: Fri 12 July 2024 11:59 GMT+10

[] Ranking at each section and finish

-:--- No data available at this section

NA No data available



Page 13/13



### Race 2: PHIL PEEL JEWELLER Class 6 Handicap - 1200m

12 July 2024 - 12:04



### Track Rating: Soft 5, Weather: Fine, Rail Position: +2.5m Entire

Sectio Field		5				Overall 1:10.12 (0:12.70)	1000m 0:57.42 (0:11.49)	800m 0:45.93 (0:11.98)	600m 0:33.95 (0:11.13)	400m 0:22.82 (0:11.14)	200m 0:11.68 (0:11.68)		Last 600m 0:33.95	
Rank	TAE	B Horse/Jockey	Barrier	Top Speed [km/h]	Fastest Section							Margin		Distance Travelled [m]
1	5	I AM LETHAL	4	67.5	0:10.78	1:10.12 [1]	0:57.05 [6]	0:45.48 [7]	0:33.35 [7]	0:22.43 [6]	0:11.65 [3]	1:10.12	0:33.35	
		Jake Bayliss		400m	400m	(0:13.07)	(0:11.57)	(0:12.13)	(0:10.92)	(0:10.78)	(0:11.65)			
2	1	VETTA VELOCITA	3	68.3	0:10.91	1:10.34 [2]	0:57.18 [7]	0:45.77 [6]	0:33.58 [6]	0:22.62 [7]	0:11.71 [6]	1.31L	0:33.58	-2
		Cody Collis		400m	400m	(0:13.16)	(0:11.41)	(0:12.19)	(0:10.96)	(0:10.91)	(0:11.71)			
3	3	DRAMMATICA	2	67.5	0:11.06	1:10.37 [3]	0:57.47 [4]	0:45.93 [4]	0:33.83 [5]	0:22.77 [5]	0:11.68 [7]	1.51L	0:33.83	-4
		Angela Jones		600m	600m	(0:12.90)	(0:11.54)	(0:12.10)	(0:11.06)	(0:11.09)	(0:11.68)			
4	6	GROOVIN' THE MOO	1	66.5	0:11.13	1:10.41 [4]	0:57.67 [2]	0:46.22 [1]	0:34.24 [1]	0:23.11 [1]	0:11.95 [2]	1.75L	0:34.24	-5
		Samantha Collett		600m	600m	(0:12.74)	(0:11.45)	(0:11.98)	(0:11.13)	(0:11.16)	(0:11.95)			
5	7	FROSTY BEAR	7	66.6	0:10.97	1:10.55 [5]	0:57.51 [5]	0:46.09 [5]	0:34.22 [4]	0:23.25 [1]	0:12.11 [1]	2.56L	0:34.22	+2
		Alisha Donald		600m	600m	(0:13.04)	(0:11.42)	(0:11.87)	(0:10.97)	(0:11.14)	(0:12.11)			
6	2	VILLADEN	5	66.8	0:11.10	1:10.89 [6]	0:58.05 [3]	0:46.49 [3]	0:34.68 [2]	0:23.58 [3]	0:12.34 [5]	4.54L	0:34.68	-1
		Brendon Newport		600m	600m	(0:12.84)	(0:11.56)	(0:11.81)	(0:11.10)	(0:11.24)	(0:12.34)			
7	4	MEDIA EMPIRE	6	67.0	0:11.06	1:11.08 [7]	0:58.38 [1]	0:46.89 [2]	0:34.82 [3]	0:23.76 [4]	0:12.55 [4]	5.65L	0:34.82	+0
		Warwick Satherley		600m	600m	(0:12.70)	(0:11.49)	(0:12.07)	(0:11.06)	(0:11.21)	(0:12.55)			

Report Created: Fri 12 July 2024 12:28 GMT+10 (Note: Timing is based on position data)

[] Ranking at each section and finish

-:--- No data available at this section

NA No data available

SCN Saddle cloth number

**DNF** Did not finish

**DNT** Did not track



Page 1/8

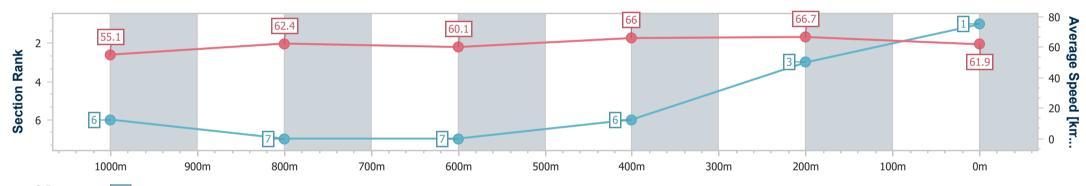
Horse/Jockey Name	I Am Lethal	
Final Rank	1	$\sim$
Fastest Section Time (Section)	0:10.78 (400m)	Ũ
Top Speed [km/h] (Section)	67.5 (400m)	RACING
Race State	Finished	QUEENSLAND

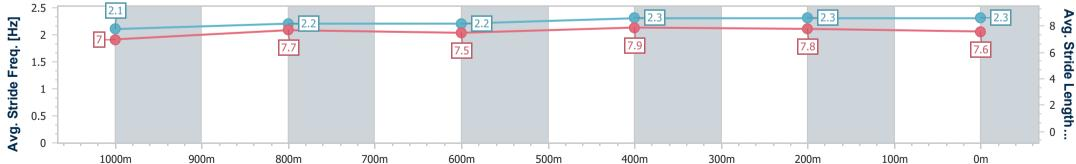
Race 2: PHIL PEEL JEWELLER Class 6 Handicap - 1200m



12 July 2024 - 12:04 Track Rating: Soft 5, Weather: Fine, Rail Position: +2.5m Entire

	Section	Overall	1000m	800m	600m	400m	200m
	Section Times	1:10.12 [1] (0:13.07)	0:57.05 [6] (0:11.57)	0:45.48 [7] (0:12.13)	0:33.35 [7] (0:10.92)	0:22.43 [6] (0:10.78)	0:11.65 [3] (0:11.65)
	Average Speed [km/h]	55.1	62.4	60.1	66.0	66.7	61.9
	Top Speed [km/h]	65.9	65.6	61.6	67.3	67.5	66.5
	Avg. Dist. to Rail [m]	1.5	0.5	1.5	1.5	4.2	4.1
	Avg. Stride Freq. [Hz]	2.1	2.2	2.2	2.3	2.3	2.3
A	Vg. Stride Length [m]	7.0	7.7	7.5	7.9	7.8	7.6





Report Created: Fri 12 July 2024 12:28 GMT+10

[] Ranking at each section and finish

-:--- No data available at this section

NA No data available



Page 2/8

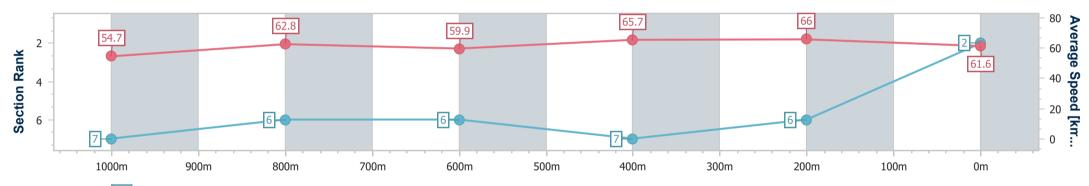
Horse/Jockey Name	Vetta Velocita	
Final Rank	2	
Fastest Section Time (Section)	0:10.91 (400m)	Ũ
Top Speed [km/h] (Section)	68.3 (400m)	RACING
Race State	Finished	QUEENSLAND

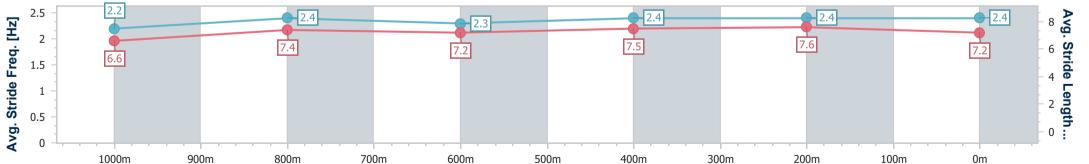
Race 2: PHIL PEEL JEWELLER Class 6 Handicap - 1200m



12 July 2024 - 12:04 Track Rating: Soft 5, Weather: Fine, Rail Position: +2.5m Entire

Section	Overall	1000m	800m	600m	400m	200m			
Section Times	1:10.34 [2] (0:13.16)	0:57.18 [7] (0:11.41)	0:45.77 [6] (0:12.19)	0:33.58 [6] (0:10.96)	0:22.62 [7] (0:10.91)	0:11.71 [6] (0:11.71)			
Average Speed [km/h]	54.7	62.8	59.9	65.7	66.0	61.6			
Top Speed [km/h]	65.4	65.7	62.5	67.9	68.3	63.8			
Avg. Dist. to Rail [m]	1.2	1.0	1.7	2.6	4.3	4.3			
Avg. Stride Freq. [Hz]	2.2	2.4	2.3	2.4	2.4	2.4			
Avg. Stride Length [m]	6.6	7.4	7.2	7.5	7.6	7.2			





Report Created: Fri 12 July 2024 12:28 GMT+10

[] Ranking at each section and finish

-:--- No data available at this section

NA No data available



Page 3/8

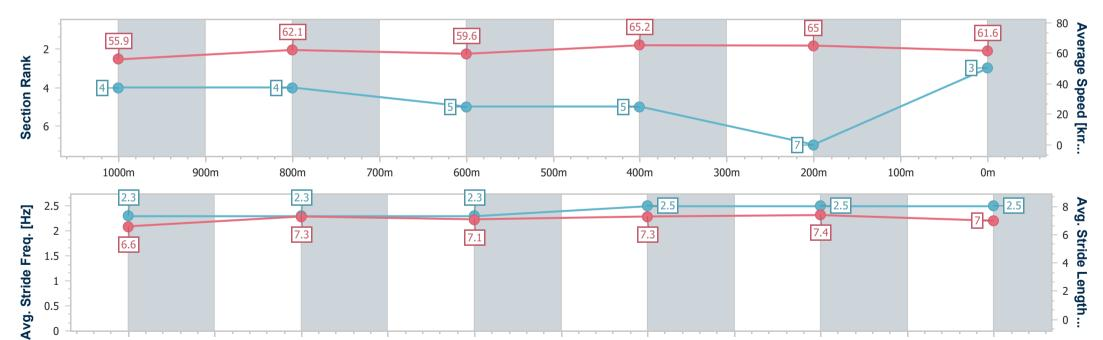
Horse/Jockey Name	Drammatica	
Final Rank	3	
Fastest Section Time (Section)	0:11.06 (600m)	Ũ
Top Speed [km/h] (Section)	67.5 (600m)	RACING
Race State	Finished	QUEENSLAND

Race 2: PHIL PEEL JEWELLER Class 6 Handicap - 1200m



12 July 2024 - 12:04 Track Rating: Soft 5, Weather: Fine, Rail Position: +2.5m Entire

Section	Overall	1000m	800m	600m	400m	200m			
Section Times	1:10.37 [3] (0:12.90)	0:57.47 [4] (0:11.54)	0:45.93 [4] (0:12.10)	0:33.83 [5] (0:11.06)	0:22.77 [5] (0:11.09)	0:11.68 [7] (0:11.68)			
Average Speed [km/h]	55.9	62.1	59.6	65.2	65.0	61.6			
Top Speed [km/h]	64.8	64.9	61.4	67.5	67.3	63.8			
Avg. Dist. to Rail [m]	0.5	0.8	0.5	2.5	5.0	7.3			
Avg. Stride Freq. [Hz]	2.3	2.3	2.3	2.5	2.5	2.5			
Avg. Stride Length [m]	6.6	7.3	7.1	7.3	7.4	7.0			



500m

400m

300m

200m

Report Created: Fri 12 July 2024 12:28 GMT+10

900m

800m

700m

600m

Ranking at each section and finish 11

No data available at this section -0----

1000m

No data available NA

0



0m

Page 4/8

100m

Ho
Fin
Fas
То
Ra

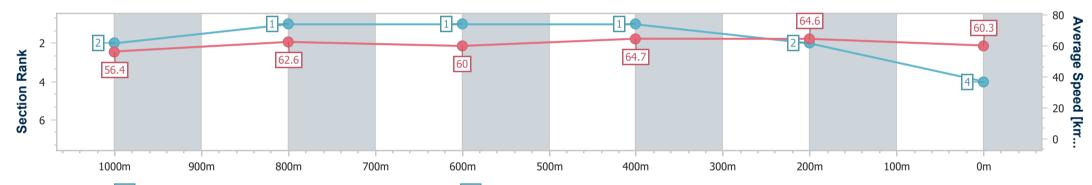
orse/Jockey Name	Groovin' The Moo	
inal Rank	4	
astest Section Time (Section)	0:11.13 (600m)	Ũ
op Speed [km/h] (Section)	66.5 (600m)	RACING
ace State	Finished	QUEENSLAND

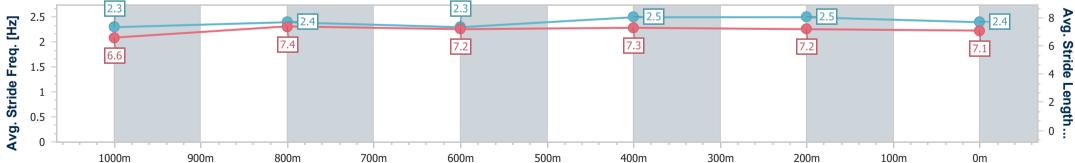
Race 2: PHIL PEEL JEWELLER Class 6 Handicap - 1200m



12 July 2024 - 12:04 Track Rating: Soft 5, Weather: Fine, Rail Position: +2.5m Entire

Section	Overall	1000m	800m	600m	400m	200m				
Section Times	1:10.41 [4] (0:12.74)	0:57.67 [2] (0:11.45)	0:46.22 [1] (0:11.98)	0:34.24 [1] (0:11.13)	0:23.11 [1] (0:11.16)	0:11.95 [2] (0:11.95)				
Average Speed [km/h]	56.4	62.6	60.0	64.7	64.6	60.3				
Top Speed [km/h]	65.0	65.2	62.3	66.5	66.5	63.3				
Avg. Dist. to Rail [m]	1.1	1.1	0.6	2.4	2.4	2.9				
Avg. Stride Freq. [Hz]	2.3	2.4	2.3	2.5	2.5	2.4				
Avg. Stride Length [m]	6.6	7.4	7.2	7.3	7.2	7.1				l





Report Created: Fri 12 July 2024 12:28 GMT+10

[] Ranking at each section and finish

-:--- No data available at this section

NA No data available



Page 5/8

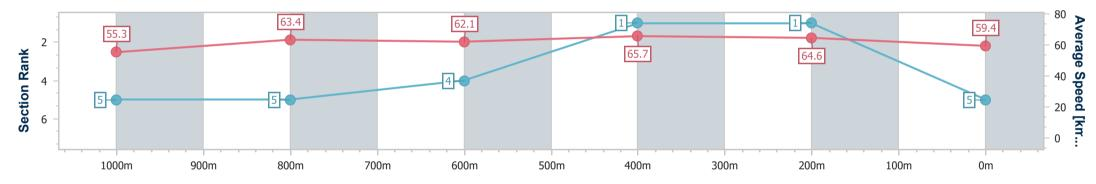
Horse/Jockey Name	Frosty Bear	
Final Rank	5	
Fastest Section Time (Section)	0:10.97 (600m)	Ũ
Top Speed [km/h] (Section)	66.6 (600m)	RACING
Race State	Finished	QUEENSLAND

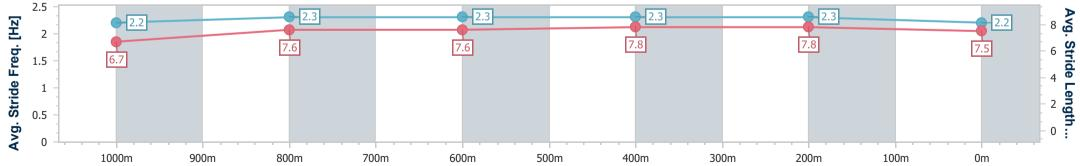
Race 2: PHIL PEEL JEWELLER Class 6 Handicap - 1200m



12 July 2024 - 12:04 Track Rating: Soft 5, Weather: Fine, Rail Position: +2.5m Entire

Section	Overall	1000m	800m	600m	400m	200m				
Section Times	1:10.55 [5] (0:13.04)	0:57.51 [5] (0:11.42)	0:46.09 [5] (0:11.87)	0:34.22 [4] (0:10.97)	0:23.25 [1] (0:11.14)	0:12.11 [1] (0:12.11)				
Average Speed [km/h]	55.3	63.4	62.1	65.7	64.6	59.4				
Top Speed [km/h]	64.5	65.0	64.0	66.6	66.4	61.8				
Avg. Dist. to Rail [m]	3.7	1.0	2.8	3.8	4.6	4.5				
Avg. Stride Freq. [Hz]	2.2	2.3	2.3	2.3	2.3	2.2				
Avg. Stride Length [m]	6.7	7.6	7.6	7.8	7.8	7.5				





Report Created: Fri 12 July 2024 12:28 GMT+10

[] Ranking at each section and finish

-:--- No data available at this section

NA No data available



Page 6/8

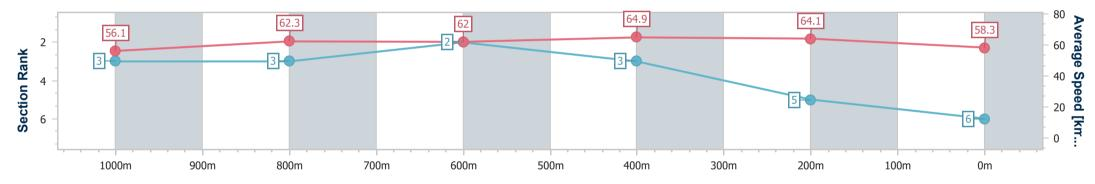
Horse/Jockey Name	Villaden	
Final Rank	6	
Fastest Section Time (Section)	0:11.10 (600m)	Ú
Top Speed [km/h] (Section)	66.8 (600m)	RACING
Race State	Finished	QUEENSLAND

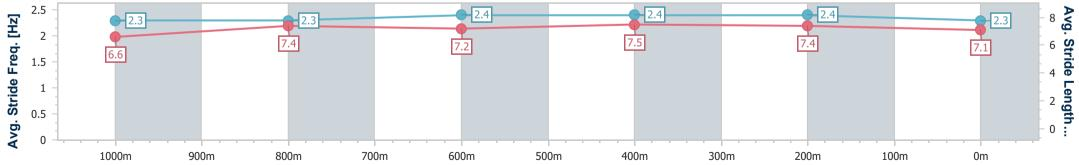
Race 2: PHIL PEEL JEWELLER Class 6 Handicap - 1200m



12 July 2024 - 12:04 Track Rating: Soft 5, Weather: Fine, Rail Position: +2.5m Entire

	Section	Overall	1000m	800m	600m	400m	200m
	Section Times	1:10.89 [6] (0:12.84)	0:58.05 [3] (0:11.56)	0:46.49 [3] (0:11.81)	0:34.68 [2] (0:11.10)	0:23.58 [3] (0:11.24)	0:12.34 [5] (0:12.34)
	Average Speed [km/h]	56.1	62.3	62.0	64.9	64.1	58.3
	Top Speed [km/h]	65.1	64.6	64.2	66.8	65.4	62.9
	Avg. Dist. to Rail [m]	1.7	0.7	1.9	2.4	3.2	3.4
	Avg. Stride Freq. [Hz]	2.3	2.3	2.4	2.4	2.4	2.3
4	Avg. Stride Length [m]	6.6	7.4	7.2	7.5	7.4	7.1





Report Created: Fri 12 July 2024 12:28 GMT+10

[] Ranking at each section and finish

-:--- No data available at this section

NA No data available



Page 7/8

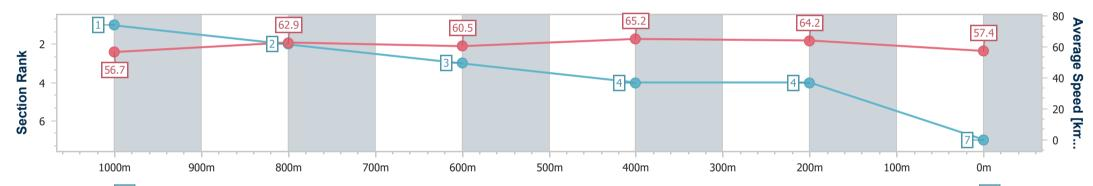
Horse/Jockey Name	Media Empire	
Final Rank	7	
Fastest Section Time (Section)	0:11.06 (600m)	Ũ
Top Speed [km/h] (Section)	67.0 (600m)	RACING
Race State	Finished	QUEENSLAND

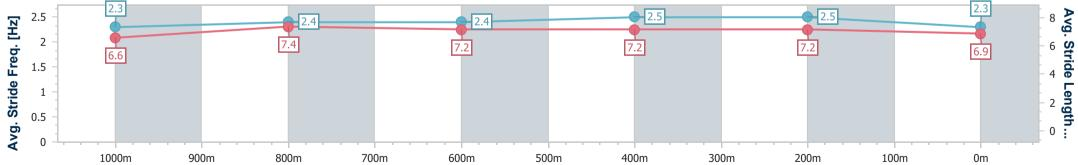
Race 2: PHIL PEEL JEWELLER Class 6 Handicap - 1200m



12 July 2024 - 12:04 Track Rating: Soft 5, Weather: Fine, Rail Position: +2.5m Entire

Section	Overall	1000m	800m	600m	400m	200m
Section Times	1:11.08 [7] (0:12.70)	0:58.38 [1] (0:11.49)	0:46.89 [2] (0:12.07)	0:34.82 [3] (0:11.06)	0:23.76 [4] (0:11.21)	0:12.55 [4] (0:12.55)
Average Speed [km/h]	56.7	62.9	60.5	65.2	64.2	57.4
Top Speed [km/h]	65.6	65.4	61.3	67.0	66.5	61.8
Avg. Dist. to Rail [m]	3.4	0.7	1.8	2.5	2.2	2.2
Avg. Stride Freq. [Hz]	2.3	2.4	2.4	2.5	2.5	2.3
Avg. Stride Length [m]	6.6	7.4	7.2	7.2	7.2	6.9





Report Created: Fri 12 July 2024 12:28 GMT+10

[] Ranking at each section and finish

-:--- No data available at this section

NA No data available



Page 8/8





#### Track Rating: Soft 5, Weather: Fine, Rail Position: +2.5m Entire

Secti Field	on Times	5				Overall 1:16.53 (0:07.58)	1200m 1:08.95 (0:11.03)	1000m 0:57.92 (0:11.04)	800m 0:46.88 (0:11.69)	600m 0:35.19 (0:11.58)	400m 0:23.61 (0:11.38)	Last 600m 0:35.19	
Rank	TAE	Horse/Jockey	Barrier	Top Speed [km/h]	Fastest Section								Distance Travelled [m]
1	8	HOLY CROWN	6	67.2	0:07.82	1:16.53 [1]	1:08.71 [3]	0:57.60 [5]	0:46.49 [4]	0:34.72 [5]	0:23.43 [4]	0:34.72	
		Cody Collis		1000m	Overall	(0:07.82)	(0:11.11)	(0:11.11)	(0:11.77)	(0:11.29)	(0:11.20)		
2	3	IRRESISTIBLE FORCE	14	68.3	0:07.85	1:16.97 [2]	1:09.12 [4]	0:58.17 [3]	0:47.25 [2]	0:35.52 [2]	0:23.99 [2]	0:35.52	+1
		Justin Stanley		1000m	Overall	(0:07.85)	(0:10.95)	(0:10.92)	(0:11.73)	(0:11.53)	(0:11.55)		
3	5	MONDAY CHOICE	5	66.8	0:07.89	1:17.01 [3]	1:09.12 [5]	0:58.10 [4]	0:46.96 [5]	0:35.31 [4]	0:23.82 [5]	0:35.31	-2
		Justin Huxtable		1200m	Overall	(0:07.89)	(0:11.02)	(0:11.14)	(0:11.65)	(0:11.49)	(0:11.56)		
4	2	HEROIC OSCAR	3	65.9	0:08.08	1:17.37 [4]	1:09.29 [6]	0:58.12 [7]	0:46.96 [7]	0:35.28 [7]	0:23.92 [7]	0:35.28	-1
		Les Tilley		1200m	Overall	(0:08.08)	(0:11.17)	(0:11.16)	(0:11.68)	(0:11.36)	(0:11.52)		
5	14	ICE BLIZZARD	13	65.9	0:08.27	1:17.47 [5]	1:09.20 [12]	0:57.49 [13]	0:46.14 [13]	0:34.76 [13]	0:23.57 [12]	0:34.76	+0
		Robbie Dolan		600m	Overall	(0:08.27)	(0:11.71)	(0:11.35)	(0:11.38)	(0:11.19)	(0:11.21)		
6	1	BUTE MOVES	9	66.3	0:08.45	1:17.51 [6]	1:09.06 [13]	0:57.84 [11]	0:46.63 [11]	0:35.11 [9]	0:23.87 [9]	0:35.11	+0
		Samantha Collett		1200m	Overall	(0:08.45)	(0:11.22)	(0:11.21)	(0:11.52)	(0:11.24)	(0:11.41)		
7	11	MR GREY	7	67.7	0:07.74	1:17.51 [7]	1:09.77 [2]	0:58.77 [2]	0:47.70 [3]	0:35.93 [3]	0:24.52 [3]	0:35.93	+0
		Warwick Satherley		1200m	Overall	(0:07.74)	(0:11.00)	(0:11.07)	(0:11.77)	(0:11.41)	(0:11.69)		
8	6	PHANTOM FLIGHT	12	66.5	0:08.60	1:17.54 [8]	1:08.94 [14]	0:57.37 [14]	0:46.02 [14]	0:34.61 [14]	0:23.52 [14]	0:34.61	+2
		Jackson Murphy		600m	Overall	(0:08.60)	(0:11.57)	(0:11.35)	(0:11.41)	(0:11.09)	(0:11.27)		
9	13	GREEN PARK	4	67.1	0:08.08	1:17.64 [9]	1:09.56 [7]	0:58.45 [6]	0:47.25 [6]	0:35.59 [6]	0:24.38 [6]	0:35.59	-2
		Brendon Newport		1000m	Overall	(0:08.08)	(0:11.11)	(0:11.20)	(0:11.66)	(0:11.21)	(0:11.53)		
10	10	GO GIRL GO	8	66.5	0:08.18	1:17.99 [10]	1:09.81 [10]	0:58.42 [9]	0:47.22 [9]	0:35.63 [8]	0:24.36 [8]	0:35.63	-2
		Angela Jones		1000m	Overall	(0:08.18)	(0:11.39)	(0:11.20)	(0:11.59)	(0:11.27)	(0:11.53)		

#### Scratched: Silverado Miss (#7)

Report Created: Fri 12 July 2024 13:09 GMT+10 (Note: Timing is based on position data)

- [] Ranking at each section and finish
- -:--- No data available at this section

NA No data available

SCN Saddle cloth number

**DNF** Did not finish

**DNT** Did not track



Page 1/18





#### Track Rating: Soft 5, Weather: Fine, Rail Position: +2.5m Entire

Sectio Field 1		5				Overall 1:16.53 (0:07.58)	1200m 1:08.95 (0:11.03)	1000m 0:57.92 (0:11.04)	800m 0:46.88 (0:11.69)	600m 0:35.19 (0:11.58)	400m 0:23.61 (0:11.38)	Last 600m 0:35.19	
Rank	TAB	Horse/Jockey	Barrier	Top Speed [km/h]	Fastest Section								Distance Travelled [m]
11	12	JUKE BOX JIMMY	15	66.1	0:08.18	1:18.09 [11]	1:09.91 [11]	0:58.30 [12]	0:47.12 [12]	0:35.57 [10]	0:24.39 [10]	0:35.57	+1
		Jake Bayliss		600m	Overall	(0:08.18)	(0:11.61)	(0:11.18)	(0:11.55)	(0:11.18)	(0:11.54)		
12	15	KING ALE	1	67.0	0:07.58	1:18.32 [12]	1:10.74 [1]	0:59.71 [1]	0:48.67 [1]	0:36.98 [1]	0:25.40 [1]	0:36.98	-5
		Melea Castle		1200m	Overall	(0:07.58)	(0:11.03)	(0:11.04)	(0:11.69)	(0:11.58)	(0:11.98)		
13	4	LATIN LOVE	10	66.4	0:08.09	1:18.38 [13]	1:10.29 [8]	0:58.89 [8]	0:47.62 [8]	0:35.85 [11]	0:24.41 [13]	0:35.85	+1
		Chris McIver		1000m	Overall	(0:08.09)	(0:11.40)	(0:11.27)	(0:11.77)	(0:11.44)	(0:11.80)		
14	9	EFFEMINATE	11	66.5	0:08.09	1:18.43 [14]	1:10.34 [9]	0:58.83 [10]	0:47.58 [10]	0:35.75 [12]	0:24.60 [11]	0:35.75	+5
		Sean Cormack		1000m	Overall	(0:08.09)	(0:11.51)	(0:11.25)	(0:11.83)	(0:11.15)	(0:11.64)		

Scratched: Silverado Miss (#7)

Report Created: Fri 12 July 2024 13:09 GMT+10 (Note: Timing is based on position data)

[] Ranking at each section and finish

-:--.- No data available at this section

NA No data available

SCNSaddle cloth numberDNFDid not finish

DNT Did not track



Page 2/18





### Track Rating: Soft 5, Weather: Fine, Rail Position: +2.5m Entire

Sectio Field		3				200m 0:12.23 (0:12.23)			Last 600m 0:35.19	
Rank	TAE	3 Horse/Jockey	Barrier	Top Speed [km/h]	Fastest Section		Margin			Distance Travelled [m]
1	8	HOLY CROWN	6	67.2	0:07.82	0:12.23 [1]	1:16.53		0:34.72	
		Cody Collis		1000m	Overall	(0:12.23)				
2	3	IRRESISTIBLE FORCE	14	68.3	0:07.85	0:12.44 [2]	2.57L		0:35.52	+1
		Justin Stanley		1000m	Overall	(0:12.44)				
3	5	MONDAY CHOICE	5	66.8	0:07.89	0:12.26 [4]	2.82L		0:35.31	-2
		Justin Huxtable		1200m	Overall	(0:12.26)				
4	2	HEROIC OSCAR	3	65.9	0:08.08	0:12.40 [7]	4.96L		0:35.28	-1
		Les Tilley		1200m	Overall	(0:12.40)				
5	14	ICE BLIZZARD	13	65.9	0:08.27	0:12.36 [9]	5.55L		0:34.76	+0
		Robbie Dolan		600m	Overall	(0:12.36)				
6	1	BUTE MOVES	9	66.3	0:08.45	0:12.46 [8]	5.76L		0:35.11	+0
		Samantha Collett		1200m	Overall	(0:12.46)				
7	11	MR GREY	7	67.7	0:07.74	0:12.83 [3]	5.79L		0:35.93	+0
		Warwick Satherley		1200m	Overall	(0:12.83)				
8	6	PHANTOM FLIGHT	12	66.5	0:08.60	0:12.25 [12]	5.94L		0:34.61	+2
		Jackson Murphy		600m	Overall	(0:12.25)				
9	13	GREEN PARK	4	67.1	0:08.08	0:12.85 [5]	6.56L		0:35.59	-2
		Brendon Newport		1000m	Overall	(0:12.85)				
10	10	GO GIRL GO	8	66.5	0:08.18	0:12.83 [10]	8.62L		0:35.63	-2
		Angela Jones		1000m	Overall	(0:12.83)				

Scratched: Silverado Miss (#7)

Report Created: Fri 12 July 2024 13:09 GMT+10 (Note: Timing is based on position data)

- [] Ranking at each section and finish
- -:--.-- No data available at this section

NA No data available

SCNSaddle cloth numberDNFDid not finish

DNT Did not track



Page 3/18





### Track Rating: Soft 5, Weather: Fine, Rail Position: +2.5m Entire

Sectio Field 1						200m 0:12.23 (0:12.23)			Last 600m 0:35.19	
Rank	TAB	Horse/Jockey	Barrier	Top Speed [km/h]	Fastest Section		Margin			Distance Travelled [m]
11	12	JUKE BOX JIMMY	15	66.1	0:08.18	0:12.85 [11]	9.18L		0:35.57	+1
		Jake Bayliss		600m	Overall	(0:12.85)				
12	15	KING ALE	1	67.0	0:07.58	0:13.42 [6]	10.55L		0:36.98	-5
		Melea Castle		1200m	Overall	(0:13.42)				
13	4	LATIN LOVE	10	66.4	0:08.09	0:12.61 [14]	10.92L		0:35.85	+1
		Chris McIver		1000m	Overall	(0:12.61)				
14	9	EFFEMINATE	11	66.5	0:08.09	0:12.96 [13]	11.21L		0:35.75	+5
		Sean Cormack		1000m	Overall	(0:12.96)				

Scratched: Silverado Miss (#7)

Report Created: Fri 12 July 2024 13:09 GMT+10 (Note: Timing is based on position data)

[] Ranking at each section and finish

-:--- No data available at this section

NA No data available

SCNSaddle cloth numberDNFDid not finish

**DNT** Did not track



Page 4/18

Horse/Jockey Name	Holy Crown	
Final Rank	1	
Fastest Section Time (Section)	0:07.82 (Overall)	Ũ
Top Speed [km/h] (Section)	67.2 (1000m)	RACING
Race State	Finished	QUEENSLAND

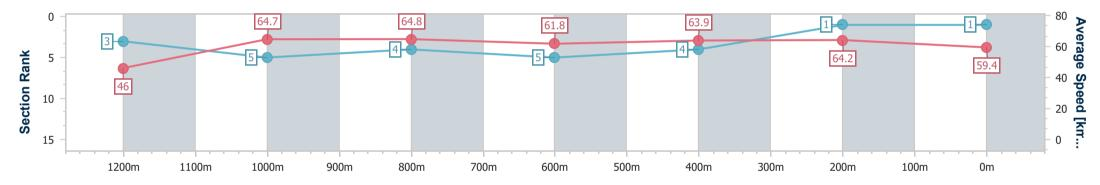


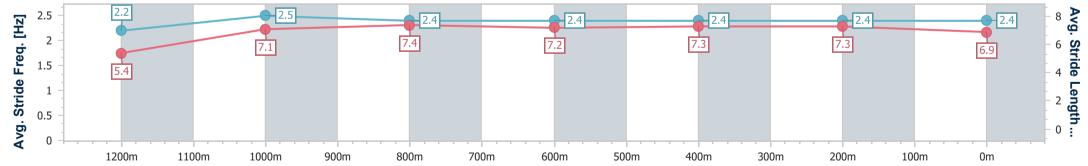
Page 5/18

Track Rating: Soft 5, Weather: Fine, Rail Position: +2.5m Entire

data processed by

Section	Overall	1200m	1000m	800m	600m	400m	200m	
Section Times	1:16.53 [1] (0:07.82)	1:08.71 [3] (0:11.11)	0:57.60 [5] (0:11.11)	0:46.49 [4] (0:11.77)	0:34.72 [5] (0:11.29)	0:23.43 [4] (0:11.20)	0:12.23 [1] (0:12.23)	
Average Speed [km/h]	46.0	64.7	64.8	61.8	63.9	64.2	59.4	
Top Speed [km/h]	62.3	67.2	67.2	63.0	66.1	65.7	62.2	
Avg. Dist. to Rail [m]	2.6	0.3	0.4	1.3	4.0	5.9	6.2	
Avg. Stride Freq. [Hz]	2.2	2.5	2.4	2.4	2.4	2.4	2.4	
Avg. Stride Length [m]	5.4	7.1	7.4	7.2	7.3	7.3	6.9	





Report Created: Fri 12 July 2024 13:09 GMT+10

[] Ranking at each section and finish

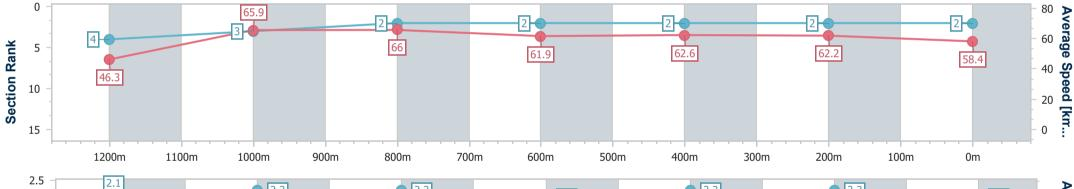
-:--- No data available at this section

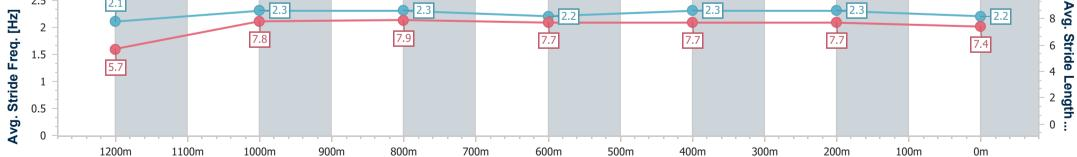
Horse/Jockey Name	Irresistible Force	
Final Rank	2	
Fastest Section Time (Section)	0:07.85 (Overall)	Ũ
Top Speed [km/h] (Section)	68.3 (1000m)	RACING
Race State	Finished	QUEENSLAND



Track Rating: Soft 5, Weather: Fine, Rail Position: +2.5m Entire

Section	Overall	1200m	1000m	800m	600m	400m	200m
Section Times	1:16.97 [2] (0:07.85)	1:09.12 [4] (0:10.95)	0:58.17 [3] (0:10.92)	0:47.25 [2] (0:11.73)	0:35.52 [2] (0:11.53)	0:23.99 [2] (0:11.55)	0:12.44 [2] (0:12.44)
Average Speed [km/h]	46.3	65.9	66.0	61.9	62.6	62.2	58.4
Top Speed [km/h]	61.6	67.5	68.3	64.3	63.8	63.9	60.0
Avg. Dist. to Rail [m]	9.0	1.6	0.7	1.4	2.3	2.7	3.8
Avg. Stride Freq. [Hz]	2.1	2.3	2.3	2.2	2.3	2.3	2.2
Avg. Stride Length [m]	5.7	7.8	7.9	7.7	7.7	7.7	7.4





Report Created: Fri 12 July 2024 13:09 GMT+10

[] Ranking at each section and finish

-:--- No data available at this section

NA No data available



Page 6/18

Horse/Jockey Name	Monday Choice	
Final Rank	3	
Fastest Section Time (Section)	0:07.89 (Overall)	Ũ
Top Speed [km/h] (Section)	66.8 (1200m)	RACING
Race State	Finished	QUEENSLAND

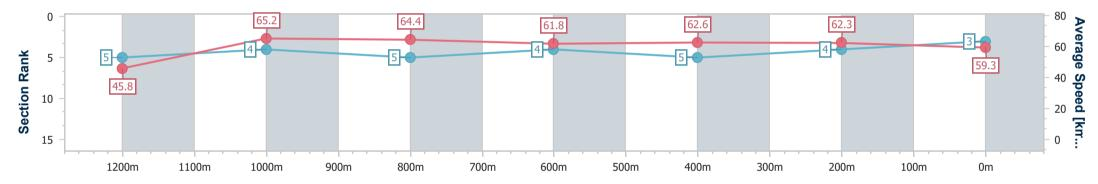


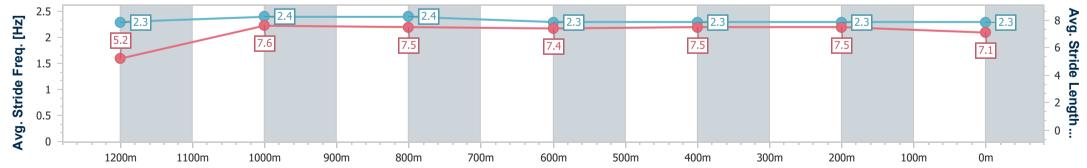
Page 7/18

Track Rating: Soft 5, Weather: Fine, Rail Position: +2.5m Entire

data processed by

Section	Overall	1200m	1000m	800m	600m	400m	200m	
Section Times	1:17.01 [3] (0:07.89)	1:09.12 [5] (0:11.02)	0:58.10 [4] (0:11.14)	0:46.96 [5] (0:11.65)	0:35.31 [4] (0:11.49)	0:23.82 [5] (0:11.56)	0:12.26 [4] (0:12.26)	
Average Speed [km/h]	45.8	65.2	64.4	61.8	62.6	62.3	59.3	
Top Speed [km/h]	62.4	66.8	66.4	62.6	63.8	63.0	61.4	
Avg. Dist. to Rail [m]	2.1	0.4	0.2	0.2	0.7	1.7	2.1	
Avg. Stride Freq. [Hz]	2.3	2.4	2.4	2.3	2.3	2.3	2.3	
Avg. Stride Length [m]	5.2	7.6	7.5	7.4	7.5	7.5	7.1	





Report Created: Fri 12 July 2024 13:09 GMT+10

[] Ranking at each section and finish

-:--- No data available at this section

1	

Horse/Jockey NameHeroic OscarFinal Rank4Fastest Section Time (Section)0:08.08 (Overall)Top Speed [km/h] (Section)65.9 (1200m)Race StateFinished

Rockhampton QLD Professional Race 3: REES R & SYDNEY JONES SOLICITORS Maiden Handicap - 1300m 12 July 2024 - 12:45



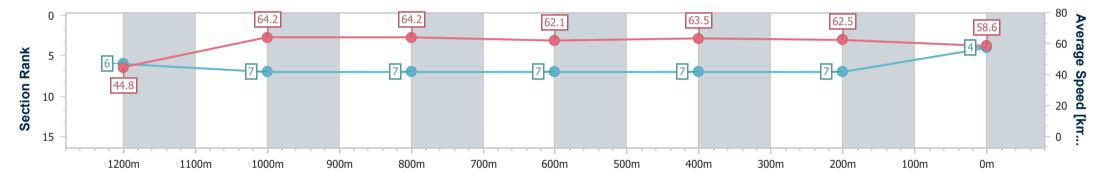
Page 8/18

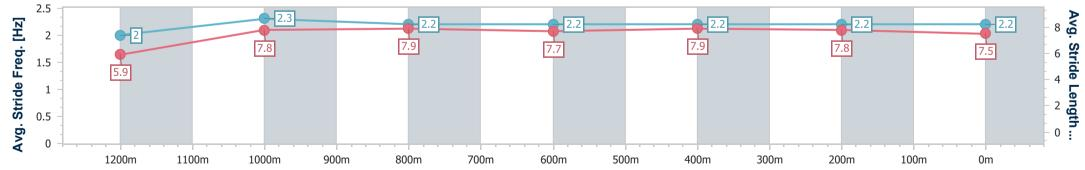
TRIPLESDATA

Track Rating: Soft 5, Weather: Fine, Rail Position: +2.5m Entire

data processed by

Section	Overall	1200m	1000m	800m	600m	400m	200m		
Section Times	1:17.37 [4] (0:08.08)	1:09.29 [6] (0:11.17)	0:58.12 [7] (0:11.16)	0:46.96 [7] (0:11.68)	0:35.28 [7] (0:11.36)	0:23.92 [7] (0:11.52)	0:12.40 [7] (0:12.40)		
Average Speed [km/h]	44.8	64.2	64.2	62.1	63.5	62.5	58.6		
Top Speed [km/h]	62.8	65.9	65.8	64.0	64.7	64.2	60.5		
Avg. Dist. to Rail [m]	1.4	1.3	1.0	1.2	3.1	5.4	7.0		
Avg. Stride Freq. [Hz]	2.0	2.3	2.2	2.2	2.2	2.2	2.2		
Avg. Stride Length [m]	5.9	7.8	7.9	7.7	7.9	7.8	7.5		





Report Created: Fri 12 July 2024 13:09 GMT+10

[] Ranking at each section and finish

-:--- No data available at this section

|--|

Horse/Jockey Name	Ice Blizzard	
Final Rank	5	
Fastest Section Time (Section)	0:08.27 (Overall)	Ú
Top Speed [km/h] (Section)	65.9 (600m)	RACING
Race State	Finished	QUEENSLAND

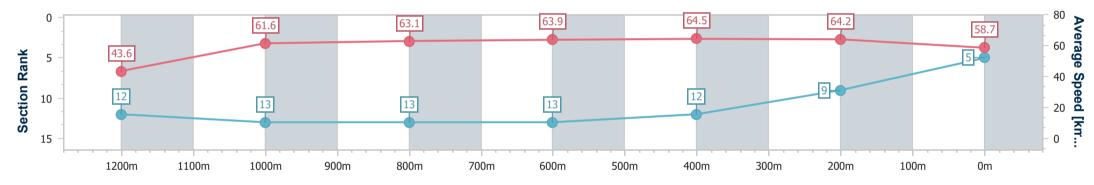


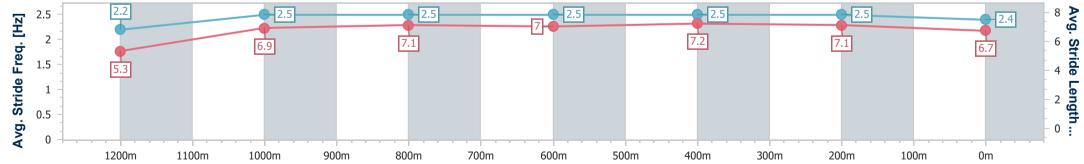
Page 9/18

data processed by

Track Rating: Soft 5, Weather: Fine, Rail Position: +2.5m Entire

Section	Overall	1200m	1000m	800m	600m	400m	200m
Section Times	1:17.47 [5] (0:08.27)	1:09.20 [12] (0:11.71)	0:57.49 [13] (0:11.35)	0:46.14 [13] (0:11.38)	0:34.76 [13] (0:11.19)	0:23.57 [12] (0:11.21)	0:12.36 [9] (0:12.36)
Average Speed [km/h]	43.6	61.6	63.1	63.9	64.5	64.2	58.7
Top Speed [km/h]	59.3	62.9	64.4	65.3	65.9	65.6	62.8
Avg. Dist. to Rail [m]	8.9	0.8	0.7	1.2	3.1	3.9	4.2
Avg. Stride Freq. [Hz]	2.2	2.5	2.5	2.5	2.5	2.5	2.4
Avg. Stride Length [m]	5.3	6.9	7.1	7.0	7.2	7.1	6.7





Report Created: Fri 12 July 2024 13:09 GMT+10

[] Ranking at each section and finish

-:--- No data available at this section

1	

Horse/Jockey Name	Bute Moves	
Final Rank	6	
Fastest Section Time (Section)	0:08.45 (Overall)	Ũ
Top Speed [km/h] (Section)	66.3 (1200m)	RACING
Race State	Finished	QUEENSLAND

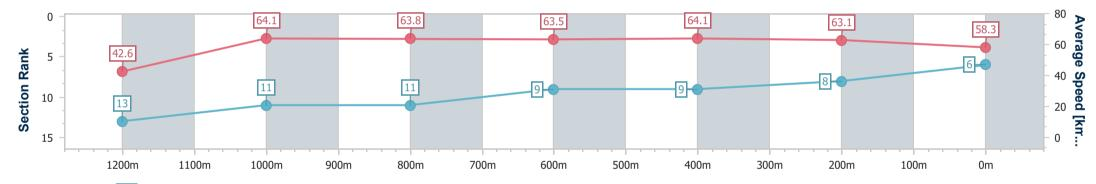


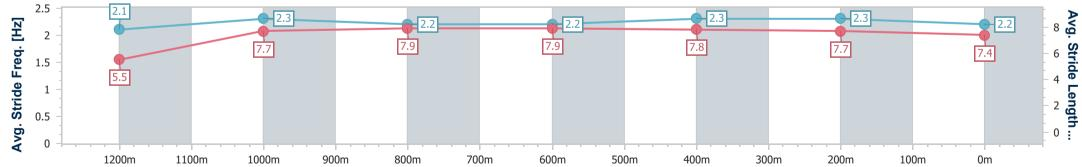
Page 10/18

data processed by

Track Rating: Soft 5, Weather: Fine, Rail Position: +2.5m Entire

Section	Overall	1200m	1000m	800m	600m	400m	200m
Section Times	1:17.51 [6] (0:08.45)	1:09.06 [13] (0:11.22)	0:57.84 [11] (0:11.21)	0:46.63 [11] (0:11.52)	0:35.11 [9] (0:11.24)	0:23.87 [9] (0:11.41)	0:12.46 [8] (0:12.46)
Average Speed [km/h]	42.6	64.1	63.8	63.5	64.1	63.1	58.3
Top Speed [km/h]	60.5	66.3	64.9	64.8	65.3	65.1	61.1
Avg. Dist. to Rail [m]	4.3	1.6	1.1	1.9	3.3	6.2	9.3
Avg. Stride Freq. [Hz]	2.1	2.3	2.2	2.2	2.3	2.3	2.2
Avg. Stride Length [m]	5.5	7.7	7.9	7.9	7.8	7.7	7.4





Report Created: Fri 12 July 2024 13:09 GMT+10

[] Ranking at each section and finish

-:--- No data available at this section

Horse/Jockey Name	Mr Grey	
Final Rank	7	
Fastest Section Time (Section)	0:07.74 (Overall)	Ũ
Top Speed [km/h] (Section)	67.7 (1200m)	RACING
Race State	Finished	QUEENSLAND

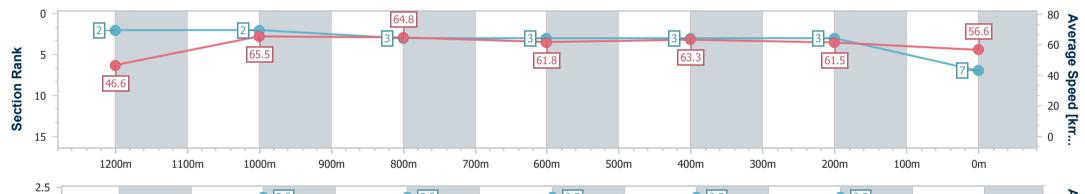


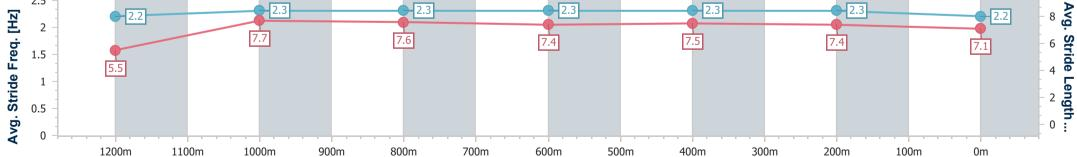
Page 11/18

Track Rating: Soft 5, Weather: Fine, Rail Position: +2.5m Entire

data processed by

Section	Overall	1200m	1000m	800m	600m	400m	200m	
Section Times	1:17.51 [7] (0:07.74)	1:09.77 [2] (0:11.00)	0:58.77 [2] (0:11.07)	0:47.70 [3] (0:11.77)	0:35.93 [3] (0:11.41)	0:24.52 [3] (0:11.69)	0:12.83 [3] (0:12.83)	
Average Speed [km/h]	46.6	65.5	64.8	61.8	63.3	61.5	56.6	
Top Speed [km/h]	63.1	67.7	66.4	63.1	64.5	63.9	59.0	
Avg. Dist. to Rail [m]	4.3	0.4	0.5	1.4	3.5	4.5	5.7	
Avg. Stride Freq. [Hz]	2.2	2.3	2.3	2.3	2.3	2.3	2.2	
Avg. Stride Length [m]	5.5	7.7	7.6	7.4	7.5	7.4	7.1	





Report Created: Fri 12 July 2024 13:09 GMT+10

[] Ranking at each section and finish

-:--- No data available at this section

Horse/Jockey Name	Phantom Flight	
Final Rank	8	
Fastest Section Time (Section)	0:08.60 (Overall)	Ũ
Top Speed [km/h] (Section)	66.5 (600m)	RACING
Race State	Finished	QUEENSLAND

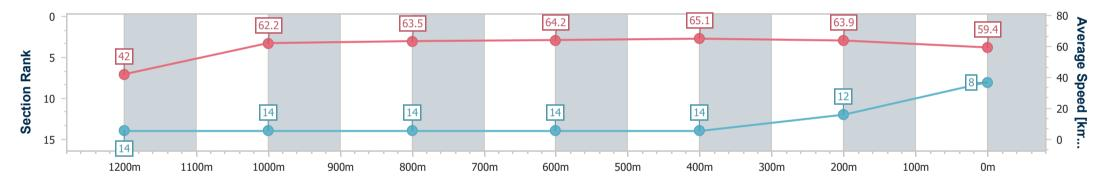


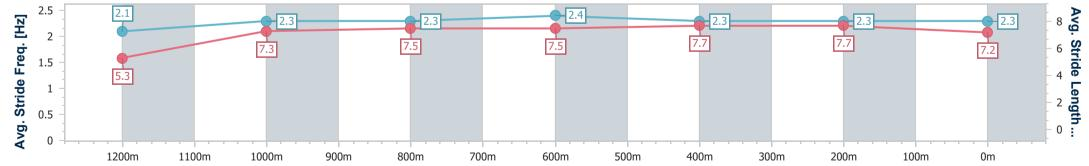
Page 12/18

data processed by

Track Rating: Soft 5, Weather: Fine, Rail Position: +2.5m Entire

Section	Overall	1200m	1000m	800m	600m	400m	200m
Section Times	1:17.54 [8] (0:08.60)	1:08.94 [14] (0:11.57)	0:57.37 [14] (0:11.35)	0:46.02 [14] (0:11.41)	0:34.61 [14] (0:11.09)	0:23.52 [14] (0:11.27)	0:12.25 [12] (0:12.25)
Average Speed [km/h]	42.0	62.2	63.5	64.2	65.1	63.9	59.4
Top Speed [km/h]	61.0	63.0	64.8	65.8	66.5	65.8	61.2
Avg. Dist. to Rail [m]	6.4	0.2	0.6	2.2	3.9	8.2	11.6
Avg. Stride Freq. [Hz]	2.1	2.3	2.3	2.4	2.3	2.3	2.3
Avg. Stride Length [m]	5.3	7.3	7.5	7.5	7.7	7.7	7.2





Report Created: Fri 12 July 2024 13:09 GMT+10

[] Ranking at each section and finish

-:--- No data available at this section

Horse/Jockey Name	Green Park	
Final Rank	9	
Fastest Section Time (Section)	0:08.08 (Overall)	Ũ
Top Speed [km/h] (Section)	67.1 (1000m)	RACING
Race State	Finished	QUEENSLAND

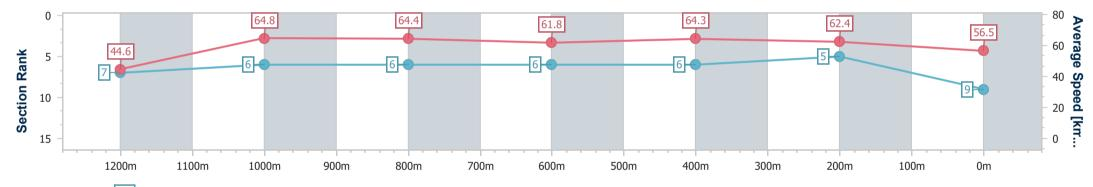


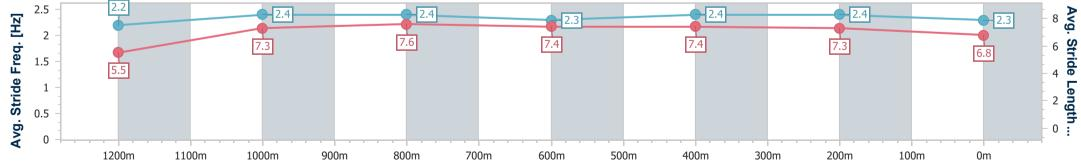
Page 13/18

Track Rating: Soft 5, Weather: Fine, Rail Position: +2.5m Entire

data processed by

Section	Overall	1200m	1000m	800m	600m	400m	200m
Section Times	1:17.64 [9] (0:08.08)	1:09.56 [7] (0:11.11)	0:58.45 [6] (0:11.20)	0:47.25 [6] (0:11.66)	0:35.59 [6] (0:11.21)	0:24.38 [6] (0:11.53)	0:12.85 [5] (0:12.85)
Average Speed [km/h]	44.6	64.8	64.4	61.8	64.3	62.4	56.5
Top Speed [km/h]	63.6	67.1	67.1	64.5	65.4	65.4	59.6
Avg. Dist. to Rail [m]	2.3	0.6	0.8	0.2	3.0	6.2	8.1
Avg. Stride Freq. [Hz]	2.2	2.4	2.4	2.3	2.4	2.4	2.3
Avg. Stride Length [m]	5.5	7.3	7.6	7.4	7.4	7.3	6.8





Report Created: Fri 12 July 2024 13:09 GMT+10

[] Ranking at each section and finish

-:--- No data available at this section

Horse/Jockey NameGo Girl GoFinal Rank10Fastest Section Time (Section)0:08.18 (Overall)Top Speed [km/h] (Section)66.5 (1000m)Race StateFinished

Rockhampton QLD Professional Race 3: REES R & SYDNEY JONES SOLICITORS Maiden Handicap - 1300m 12 July 2024 - 12:45

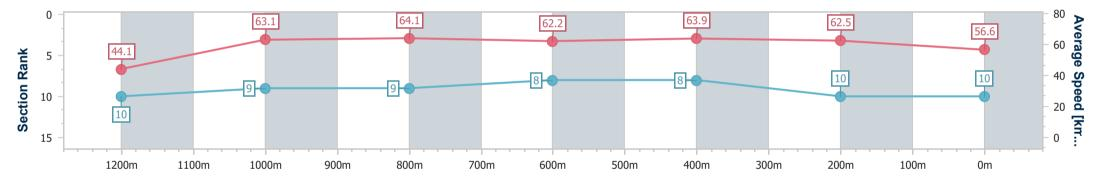


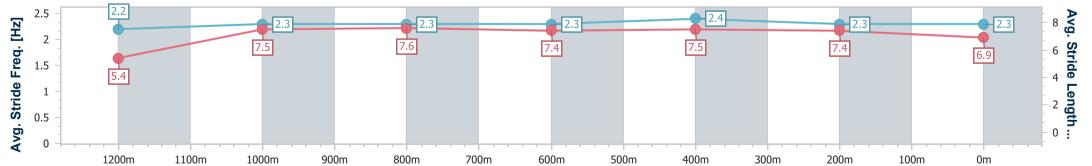
Page 14/18

Track Rating: Soft 5, Weather: Fine, Rail Position: +2.5m Entire

data processed by

Section	Overall	1200m	1000m	800m	600m	400m	200m			
Section Times	1:17.99 [10] (0:08.18)	1:09.81 [10] (0:11.39)	0:58.42 [9] (0:11.20)	0:47.22 [9] (0:11.59)	0:35.63 [8] (0:11.27)	0:24.36 [8] (0:11.53)	0:12.83 [10] (0:12.83)			
Average Speed [km/h]	44.1	63.1	64.1	62.2	63.9	62.5	56.6			
Top Speed [km/h]	61.0	65.6	66.5	64.5	64.9	64.4	59.4			
Avg. Dist. to Rail [m]	4.7	0.5	0.4	0.4	3.8	7.7	10.4			
Avg. Stride Freq. [Hz]	2.2	2.3	2.3	2.3	2.4	2.3	2.3			
Avg. Stride Length [m]	5.4	7.5	7.6	7.4	7.5	7.4	6.9			





Report Created: Fri 12 July 2024 13:09 GMT+10

[] Ranking at each section and finish

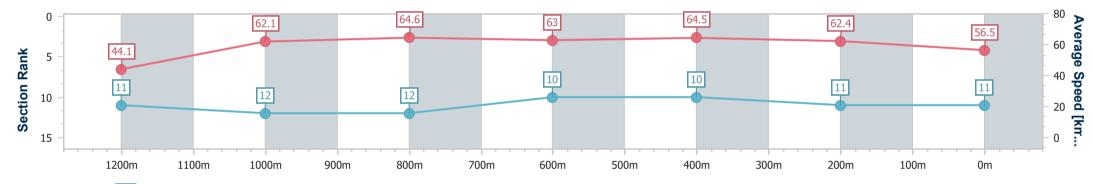
-:--- No data available at this section

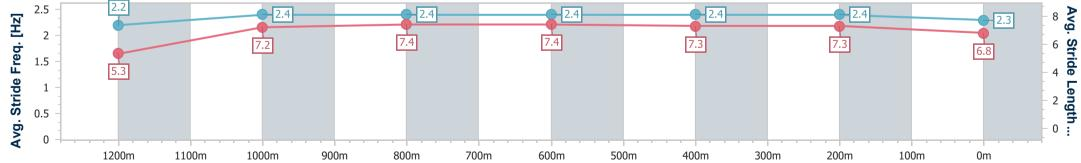
Horse/Jockey Name	Juke Box Jimmy	
Final Rank	11	
Fastest Section Time (Section)	0:08.18 (Overall)	Ũ
Top Speed [km/h] (Section)	66.1 (600m)	RACING
Race State	Finished	QUEENSLAND



Track Rating: Soft 5, Weather: Fine, Rail Position: +2.5m Entire

Section	Overall	1200m	1000m	800m	600m	400m	200m
Section Times	1:18.09 [11] (0:08.18)	1:09.91 [11] (0:11.61)	0:58.30 [12] (0:11.18)	0:47.12 [12] (0:11.55)	0:35.57 [10] (0:11.18)	0:24.39 [10] (0:11.54)	0:12.85 [11] (0:12.85)
Average Speed [km/h]	44.1	62.1	64.6	63.0	64.5	62.4	56.5
Top Speed [km/h]	59.1	64.0	66.0	65.1	66.1	65.1	59.6
Avg. Dist. to Rail [m]	10.6	1.2	0.4	1.2	3.7	6.9	8.8
Avg. Stride Freq. [Hz]	2.2	2.4	2.4	2.4	2.4	2.4	2.3
Avg. Stride Length [m]	5.3	7.2	7.4	7.4	7.3	7.3	6.8





Report Created: Fri 12 July 2024 13:09 GMT+10

[] Ranking at each section and finish

-:--- No data available at this section

NA No data available



Page 15/18

Horse/Jockey NameKing AleFinal Rank12Fastest Section Time (Section)0:07.58 (Overall)Top Speed [km/h] (Section)67.0 (1200m)Race StateFinished

Rockhampton QLD Professional Race 3: REES R & SYDNEY JONES SOLICITORS Maiden Handicap - 1300m 12 July 2024 - 12:45



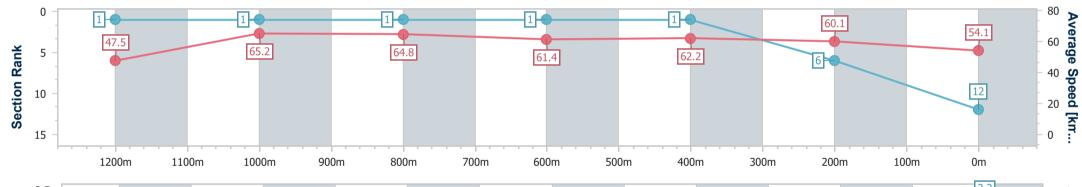
Page 16/18

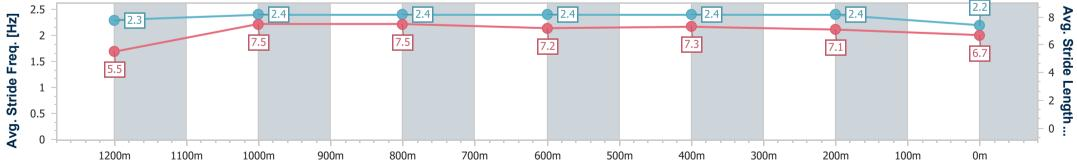
TRIPLESDATA

Track Rating: Soft 5, Weather: Fine, Rail Position: +2.5m Entire

data processed by

Section	Overall	1200m	1000m	800m	600m	400m	200m
Section Times	1:18.32 [12] (0:07.58)	1:10.74 [1] (0:11.03)	0:59.71 [1] (0:11.04)	0:48.67 [1] (0:11.69)	0:36.98 [1] (0:11.58)	0:25.40 [1] (0:11.98)	0:13.42 [6] (0:13.42)
Average Speed [km/h]	47.5	65.2	64.8	61.4	62.2	60.1	54.1
Top Speed [km/h]	64.0	67.0	66.3	65.1	63.1	62.5	57.2
Avg. Dist. to Rail [m]	0.9	0.4	1.0	0.9	1.7	2.1	2.4
Avg. Stride Freq. [Hz]	2.3	2.4	2.4	2.4	2.4	2.4	2.2
Avg. Stride Length [m]	5.5	7.5	7.5	7.2	7.3	7.1	6.7





Report Created: Fri 12 July 2024 13:09 GMT+10

[] Ranking at each section and finish

-:--- No data available at this section

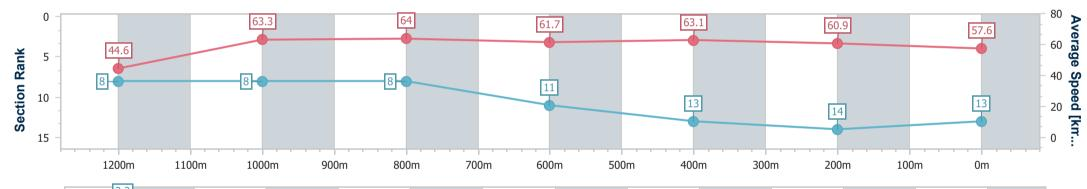
Horse/Jockey Name	Latin Love	
Final Rank	13	
Fastest Section Time (Section)	0:08.09 (Overall)	Ũ
Top Speed [km/h] (Section)	66.4 (1000m)	RACING
Race State	Finished	QUEENSLAND

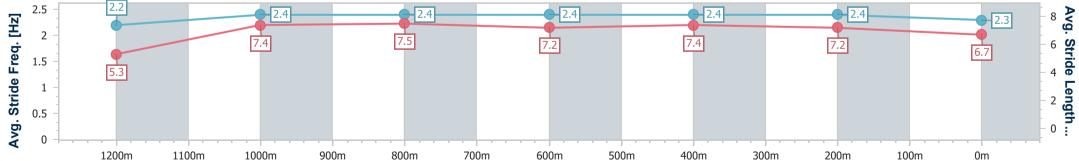
Rockhampton QLD Professional Race 3: REES R & SYDNEY JONES SOLICITORS Maiden Handicap - 1300m 12 July 2024 - 12:45



Track Rating: Soft 5, Weather: Fine, Rail Position: +2.5m Entire

Section	Overall	1200m	1000m	800m	600m	400m	200m
Section Times	1:18.38 [13] (0:08.09)	1:10.29 [8] (0:11.40)	0:58.89 [8] (0:11.27)	0:47.62 [8] (0:11.77)	0:35.85 [11] (0:11.44)	0:24.41 [13] (0:11.80)	0:12.61 [14] (0:12.61)
Average Speed [km/h]	44.6	63.3	64.0	61.7	63.1	60.9	57.6
Top Speed [km/h]	62.0	65.4	66.4	63.0	63.7	63.1	59.4
Avg. Dist. to Rail [m]	7.0	1.2	0.6	1.2	4.2	7.1	6.6
Avg. Stride Freq. [Hz]	2.2	2.4	2.4	2.4	2.4	2.4	2.3
Avg. Stride Length [m]	5.3	7.4	7.5	7.2	7.4	7.2	6.7





Report Created: Fri 12 July 2024 13:09 GMT+10

[] Ranking at each section and finish

-:--- No data available at this section

NA No data available

Page 17/18

Horse/Jockey Name	Effeminate	
Final Rank	14	$\sim$
Fastest Section Time (Section)	0:08.09 (Overall)	Ũ
Top Speed [km/h] (Section)	66.5 (1000m)	RACING
Race State	Finished	QUEENSLAND

Rockhampton QLD Professional Race 3: REES R & SYDNEY JONES SOLICITORS Maiden Handicap - 1300m 12 July 2024 - 12:45

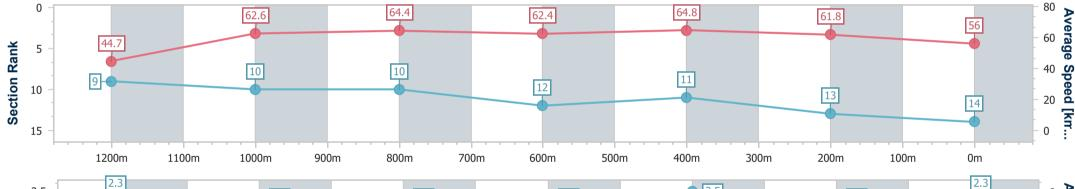


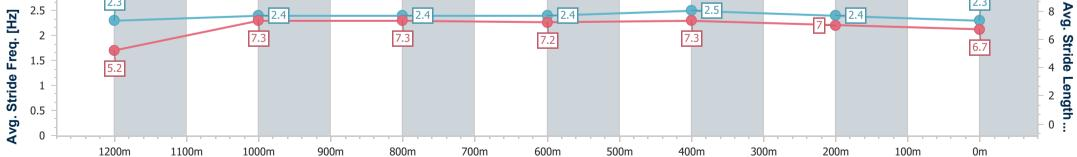
Page 18/18

data processed by

Track Rating: Soft 5, Weather: Fine, Rail Position: +2.5m Entire

Section	Overall	1200m	1000m	800m	600m	400m	200m
Section Times	1:18.43 [14] (0:08.09)	1:10.34 [9] (0:11.51)	0:58.83 [10] (0:11.25)	0:47.58 [10] (0:11.83)	0:35.75 [12] (0:11.15)	0:24.60 [11] (0:11.64)	0:12.96 [13] (0:12.96)
Average Speed [km/h]	44.7	62.6	64.4	62.4	64.8	61.8	56.0
Top Speed [km/h]	61.1	64.0	66.5	64.2	65.7	63.8	59.3
Avg. Dist. to Rail [m]	7.4	1.3	0.9	3.0	6.2	9.0	9.5
Avg. Stride Freq. [Hz]	2.3	2.4	2.4	2.4	2.5	2.4	2.3
Avg. Stride Length [m]	5.2	7.3	7.3	7.2	7.3	7.0	6.7





Report Created: Fri 12 July 2024 13:09 GMT+10

[] Ranking at each section and finish

-:--- No data available at this section





#### Track Rating: Soft 5, Weather: Fine, Rail Position: +2.5m Entire

Secti Field		5				Overall 1:16.92 (0:07.66)	1200m 1:09.26 (0:11.05)	1000m 0:58.21 (0:11.62)	800m 0:46.59 (0:12.22)	600m 0:34.37 (0:11.42)	400m 0:22.95 (0:11.08)	Last 600m 0:34.37	
Rank	TAE	B Horse/Jockey	Barrier	Top Speed [km/h]	Fastest Section								Distance Travelled [m]
1	2	OBLIQUITY	10	67.9	0:07.87	1:16.92 [1]	1:09.05 [4]	0:58.21 [1]	0:46.55 [2]	0:34.32 [2]	0:22.95 [1]	0:34.32	
		Samantha Collett		1200m	Overall	(0:07.87)	(0:10.84)	(0:11.66)	(0:12.23)	(0:11.37)	(0:11.08)		
2	7	MIL CIENTO	4	66.0	0:07.84	1:16.95 [2]	1:09.11 [3]	0:57.88 [4]	0:46.28 [4]	0:34.22 [4]	0:22.89 [3]	0:34.22	-5
		Jake Bayliss		1200m	Overall	(0:07.84)	(0:11.23)	(0:11.60)	(0:12.06)	(0:11.33)	(0:11.12)		
3	3	SANTORINI SUMMER	11	67.9	0:08.41	1:17.16 [3]	1:08.75 [10]	0:57.22 [10]	0:45.67 [10]	0:33.64 [10]	0:22.37 [10]	0:33.64	-2
		Sean Cormack		400m	Overall	(0:08.41)	(0:11.53)	(0:11.55)	(0:12.03)	(0:11.27)	(0:10.82)		
4	1	ALEACO	1	66.0	0:07.66	1:17.26 [4]	1:09.60 [1]	0:58.43 [3]	0:46.76 [3]	0:34.64 [3]	0:23.11 [4]	0:34.64	-4
		Les Tilley		1200m	Overall	(0:07.66)	(0:11.17)	(0:11.67)	(0:12.12)	(0:11.53)	(0:11.22)		
5	10	YEAH COPY	8	66.9	0:08.24	1:17.40 [5]	1:09.16 [9]	0:57.69 [9]	0:46.09 [9]	0:33.98 [9]	0:22.98 [6]	0:33.98	+1
		Georgina Cartwright		600m	Overall	(0:08.24)	(0:11.47)	(0:11.60)	(0:12.11)	(0:11.00)	(0:11.09)		
6	6	YULE MY HERO	5	66.0	0:08.02	1:17.44 [6]	1:09.42 [6]	0:58.05 [7]	0:46.32 [8]	0:34.19 [8]	0:22.83 [9]	0:34.19	+2
		Tahlia Fenlon		400m	Overall	(0:08.02)	(0:11.37)	(0:11.73)	(0:12.13)	(0:11.36)	(0:11.03)		
7	5	MAXIE TAP	2	66.2	0:07.97	1:17.53 [7]	1:09.56 [5]	0:58.37 [5]	0:46.73 [5]	0:34.62 [5]	0:23.24 [5]	0:34.62	-7
		Jake Molloy		1200m	Overall	(0:07.97)	(0:11.19)	(0:11.64)	(0:12.11)	(0:11.38)	(0:11.35)		
8	11	DOONA	9	65.7	0:08.03	1:17.65 [8]	1:09.62 [7]	0:58.38 [6]	0:46.66 [6]	0:34.45 [7]	0:23.07 [8]	0:34.45	-1
		Robbie Dolan		600m	Overall	(0:08.03)	(0:11.24)	(0:11.72)	(0:12.21)	(0:11.38)	(0:11.15)		
9	9	SPRING VALLEY	3	66.3	0:08.20	1:17.81 [9]	1:09.61 [8]	0:58.30 [8]	0:46.73 [7]	0:34.79 [6]	0:23.31 [7]	0:34.79	-6
		Warwick Satherley		400m	Overall	(0:08.20)	(0:11.31)	(0:11.57)	(0:11.94)	(0:11.48)	(0:11.30)		
10	14	TELMESOMETHIN'GIRL	6	66.8	0:07.75	1:18.75 [10]	1:11.00 [2]	1:00.01 [2]	0:48.42 [1]	0:36.20 [1]	0:24.77 [2]	0:36.20	-9
		Melea Castle		1200m	Overall	(0:07.75)	(0:10.99)	(0:11.59)	(0:12.22)	(0:11.43)	(0:11.81)		

Scratched: Seisme (#8), Gulf Of Sidra (#4), Scottish Farmer (#12), Zuri Zuri (#13)

Report Created: Fri 12 July 2024 13:46 GMT+10 (Note: Timing is based on position data)

[] Ranking at each section and finish

-:--- No data available at this section

NA No data available

SCN Saddle cloth number

**DNF** Did not finish

**DNT** Did not track



Page 1/12





#### Track Rating: Soft 5, Weather: Fine, Rail Position: +2.5m Entire

Section Field		5				200m 0:11.87 (0:11.87)			Last 600m 0:34.37	
Rank	TAE	3 Horse/Jockey	Barrier	Top Speed [km/h]	Fastest Section		Margin			Distance Travelled [m]
1	2	OBLIQUITY	10	67.9	0:07.87	0:11.87 [1]	1:16.92		0:34.32	
		Samantha Collett		1200m	Overall	(0:11.87)				
2	7	MIL CIENTO	4	66.0	0:07.84	0:11.77 [2]	0.17L		0:34.22	-5
		Jake Bayliss		1200m	Overall	(0:11.77)				
3	3	SANTORINI SUMMER	11	67.9	0:08.41	0:11.55 [5]	1.44L		0:33.64	-2
		Sean Cormack		400m	Overall	(0:11.55)				
4	1	ALEACO	1	66.0	0:07.66	0:11.89 [3]	2.02L		0:34.64	-4
		Les Tilley		1200m	Overall	(0:11.89)				
5	10	YEAH COPY	8	66.9	0:08.24	0:11.89 [4]	2.82L		0:33.98	+1
		Georgina Cartwright		600m	Overall	(0:11.89)				
6	6	YULE MY HERO	5	66.0	0:08.02	0:11.80 [6]	3.08L		0:34.19	+2
		Tahlia Fenlon		400m	Overall	(0:11.80)				
7	5	MAXIE TAP	2	66.2	0:07.97	0:11.89 [7]	3.6L		0:34.62	-7
		Jake Molloy		1200m	Overall	(0:11.89)				
8	11	DOONA	9	65.7	0:08.03	0:11.92 [8]	4.3L		0:34.45	-1
		Robbie Dolan		600m	Overall	(0:11.92)				
9	9	SPRING VALLEY	3	66.3	0:08.20	0:12.01 [10]	5.27L		0:34.79	-6
		Warwick Satherley		400m	Overall	(0:12.01)				
10	14	TELMESOMETHIN'GIRL	6	66.8	0:07.75	0:12.96 [9]	10.79L		0:36.20	-9
		Melea Castle		1200m	Overall	(0:12.96)				

Scratched: Seisme (#8), Gulf Of Sidra (#4), Scottish Farmer (#12), Zuri Zuri (#13)

Report Created: Fri 12 July 2024 13:46 GMT+10 (Note: Timing is based on position data)

- [] Ranking at each section and finish
- -:--- No data available at this section

NA No data available

SCNSaddle cloth numberDNFDid not finishDNTDid not track



Page 2/12

Horse/Jockey Name	Obliquity	
Final Rank	1	
Fastest Section Time (Section)	0:07.87 (Overall)	Ũ
Top Speed [km/h] (Section)	67.9 (1200m)	RACING
Race State	Finished	QUEENSLAND

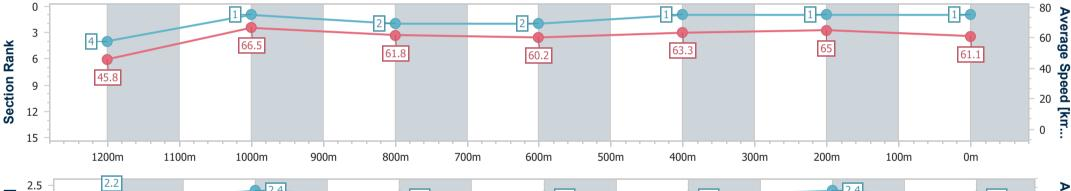


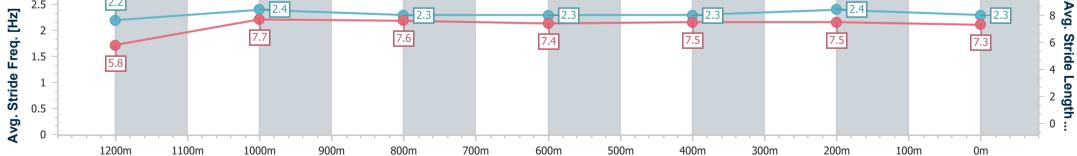
Page 3/12

12 July 2024 - 13:25 Track Rating: Soft 5, Weather: Fine, Rail Position: +2.5m Entire

data processed by

Section	Overall	1200m	1000m	800m	600m	400m	200m
Section Times	1:16.92 [1] (0:07.87)	1:09.05 [4] (0:10.84)	0:58.21 [1] (0:11.66)	0:46.55 [2] (0:12.23)	0:34.32 [2] (0:11.37)	0:22.95 [1] (0:11.08)	0:11.87 [1] (0:11.87)
Average Speed [km/h]	45.8	66.5	61.8	60.2	63.3	65.0	61.1
Top Speed [km/h]	64.2	67.9	65.4	62.2	64.5	65.8	64.2
Avg. Dist. to Rail [m]	6.0	0.9	1.3	2.6	0.6	0.7	0.3
Avg. Stride Freq. [Hz]	2.2	2.4	2.3	2.3	2.3	2.4	2.3
Avg. Stride Length [m]	5.8	7.7	7.6	7.4	7.5	7.5	7.3





Report Created: Fri 12 July 2024 13:46 GMT+10

[] Ranking at each section and finish

-:--- No data available at this section

7

Horse/Jockey NameMil CientoFinal Rank2Fastest Section Time (Section)0:07.84 (Overall)Top Speed [km/h] (Section)66.0 (1200m)Race StateFinished

Rockhampton QLD Professional Race 4: ROCKHAMPTON MINI LOADS KEN RUSSELL MEMORIAL RATINGS BAND 0 - 58 Handicap - 1300m



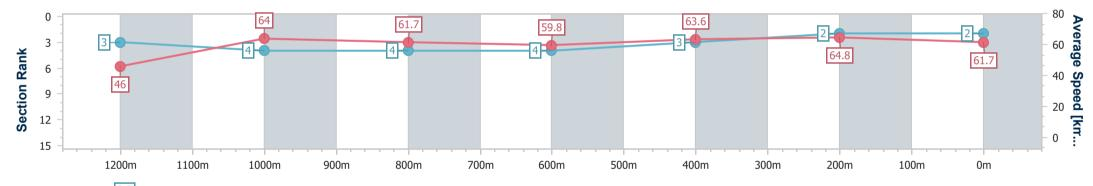
Page 4/12

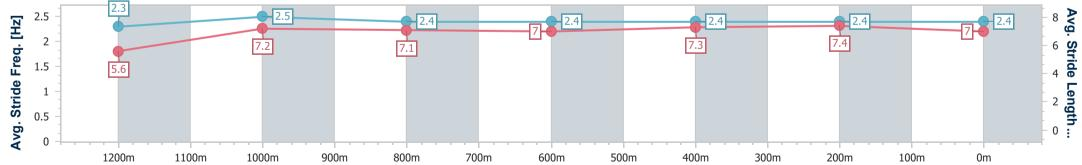
TRIPLESDATA

12 July 2024 - 13:25 Track Rating: Soft 5, Weather: Fine, Rail Position: +2.5m Entire

data processed by

Section	Overall	1200m	1000m	800m	600m	400m	200m
Section Times	1:16.95 [2] (0:07.84)	1:09.11 [3] (0:11.23)	0:57.88 [4] (0:11.60)	0:46.28 [4] (0:12.06)	0:34.22 [4] (0:11.33)	0:22.89 [3] (0:11.12)	0:11.77 [2] (0:11.77)
Average Speed [km/h]	46.0	64.0	61.7	59.8	63.6	64.8	61.7
Top Speed [km/h]	60.6	66.0	66.0	60.8	65.2	65.4	64.4
Avg. Dist. to Rail [m]	1.6	0.7	0.9	0.6	2.5	3.8	4.3
Avg. Stride Freq. [Hz]	2.3	2.5	2.4	2.4	2.4	2.4	2.4
Avg. Stride Length [m]	5.6	7.2	7.1	7.0	7.3	7.4	7.0





Report Created: Fri 12 July 2024 13:46 GMT+10

[] Ranking at each section and finish

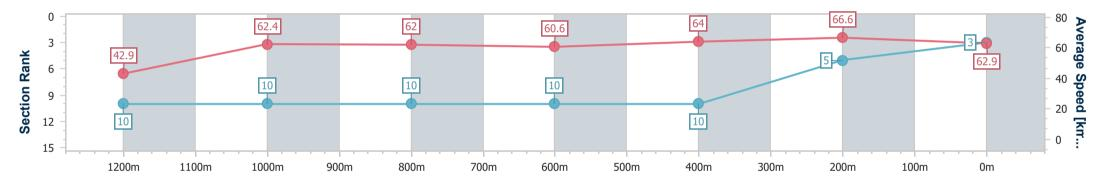
-:--- No data available at this section

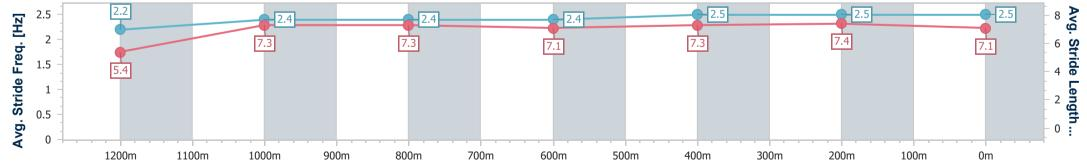
Horse/Jockey Name	Santorini Summer	
Final Rank	3	
Fastest Section Time (Section)	0:08.41 (Overall)	Ũ
Top Speed [km/h] (Section)	67.9 (400m)	RACING
Race State	Finished	QUEENSLAND



12 July 2024 - 13:25 Track Rating: Soft 5, Weather: Fine, Rail Position: +2.5m Entire

Section	Overall	1200m	1000m	800m	600m	400m	200m
Section Times	1:17.16 [3] (0:08.41)	1:08.75 [10] (0:11.53)	0:57.22 [10] (0:11.55)	0:45.67 [10] (0:12.03)	0:33.64 [10] (0:11.27)	0:22.37 [10] (0:10.82)	0:11.55 [5] (0:11.55)
Average Speed [km/h]	42.9	62.4	62.0	60.6	64.0	66.6	62.9
Top Speed [km/h]	57.7	66.8	66.7	63.8	67.8	67.9	65.2
Avg. Dist. to Rail [m]	6.9	0.8	0.9	1.4	2.7	1.6	0.5
Avg. Stride Freq. [Hz]	2.2	2.4	2.4	2.4	2.5	2.5	2.5
Avg. Stride Length [m]	5.4	7.3	7.3	7.1	7.3	7.4	7.1





Report Created: Fri 12 July 2024 13:46 GMT+10

[] Ranking at each section and finish

-:--- No data available at this section

NA No data available



Page 5/12

Horse/Jockey NameAleacoFinal Rank4Fastest Section Time (Section)0:07.66 (Overall)Top Speed [km/h] (Section)66.0 (1200m)Race StateFinished

Rockhampton QLD Professional Race 4: ROCKHAMPTON MINI LOADS KEN RUSSELL MEMORIAL RATINGS BAND 0 - 58 Handicap - 1300m



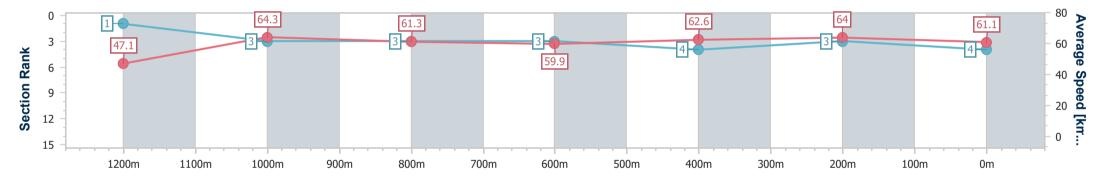
Page 6/12

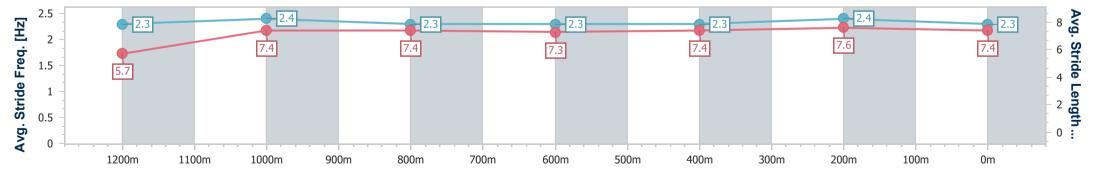
TRIPLESDATA

12 July 2024 - 13:25 Track Rating: Soft 5, Weather: Fine, Rail Position: +2.5m Entire

data processed by

Section	Overall	1200m	1000m	800m	600m	400m	200m		
Section Times	1:17.26 [4] (0:07.66)	1:09.60 [1] (0:11.17)	0:58.43 [3] (0:11.67)	0:46.76 [3] (0:12.12)	0:34.64 [3] (0:11.53)	0:23.11 [4] (0:11.22)	0:11.89 [3] (0:11.89)		
Average Speed [km/h]	47.1	64.3	61.3	59.9	62.6	64.0	61.1		
Top Speed [km/h]	62.0	66.0	63.7	61.0	64.9	65.0	63.3		
Avg. Dist. to Rail [m]	1.0	1.2	1.0	1.2	2.0	2.4	2.0		
Avg. Stride Freq. [Hz]	2.3	2.4	2.3	2.3	2.3	2.4	2.3		
Avg. Stride Length [m]	5.7	7.4	7.4	7.3	7.4	7.6	7.4		





Report Created: Fri 12 July 2024 13:46 GMT+10

[] Ranking at each section and finish

-:--- No data available at this section

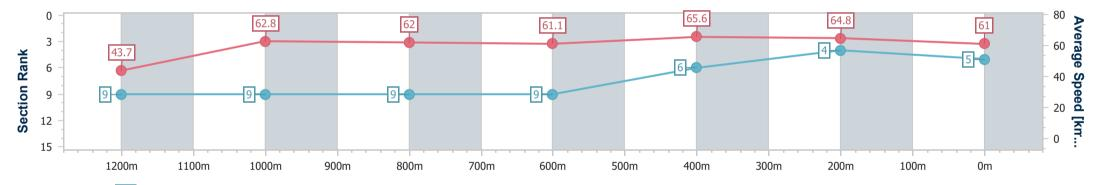
Horse/Jockey NameYeah CopyFinal Rank5Fastest Section Time (Section)0:08.24 (Overall)Top Speed [km/h] (Section)66.9 (600m)Race StateFinished

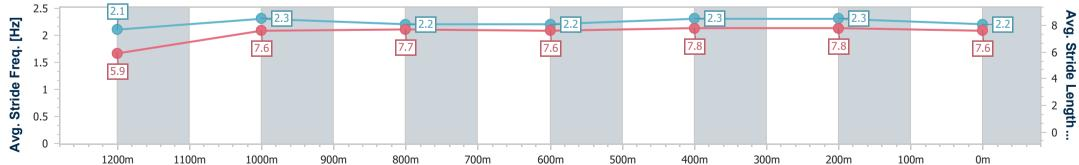
Rockhampton QLD Professional Race 4: ROCKHAMPTON MINI LOADS KEN RUSSELL MEMORIAL RATINGS BAND 0 - 58 Handicap - 1300m



12 July 2024 - 13:25 Track Rating: Soft 5, Weather: Fine, Rail Position: +2.5m Entire

Section	Overall	1200m	1000m	800m	600m	400m	200m
Section Times	1:17.40 [5] (0:08.24)	1:09.16 [9] (0:11.47)	0:57.69 [9] (0:11.60)	0:46.09 [9] (0:12.11)	0:33.98 [9] (0:11.00)	0:22.98 [6] (0:11.09)	0:11.89 [4] (0:11.89)
Average Speed [km/h]	43.7	62.8	62.0	61.1	65.6	64.8	61.0
Top Speed [km/h]	57.9	64.9	64.9	64.2	66.9	66.8	63.7
Avg. Dist. to Rail [m]	3.5	0.5	0.8	3.1	5.1	4.9	4.8
Avg. Stride Freq. [Hz]	2.1	2.3	2.2	2.2	2.3	2.3	2.2
Avg. Stride Length [m]	5.9	7.6	7.7	7.6	7.8	7.8	7.6





Report Created: Fri 12 July 2024 13:46 GMT+10

[] Ranking at each section and finish

-:--- No data available at this section

NA No data available

Page 7/12

Horse/Jockey NameYule My HeroFinal Rank6Fastest Section Time (Section)0:08.02 (Overall)Top Speed [km/h] (Section)66.0 (400m)Race StateFinished

Rockhampton QLD Professional Race 4: ROCKHAMPTON MINI LOADS KEN RUSSELL MEMORIAL RATINGS BAND 0 - 58 Handicap - 1300m



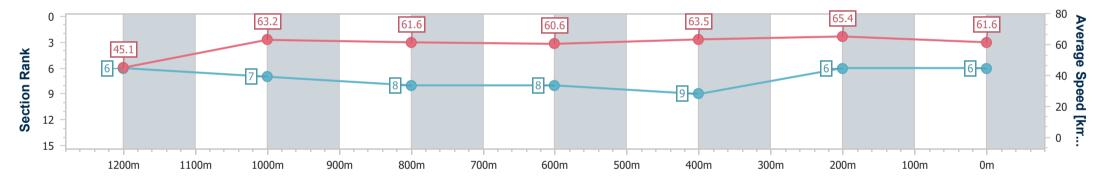
Page 8/12

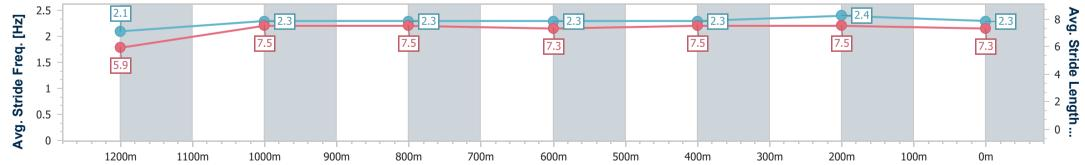
TRIPLESDATA

12 July 2024 - 13:25 Track Rating: Soft 5, Weather: Fine, Rail Position: +2.5m Entire

data processed by

Section	Overall	1200m	1000m	800m	600m	400m	200m
Section Times	1:17.44 [6] (0:08.02)	1:09.42 [6] (0:11.37)	0:58.05 [7] (0:11.73)	0:46.32 [8] (0:12.13)	0:34.19 [8] (0:11.36)	0:22.83 [9] (0:11.03)	0:11.80 [6] (0:11.80)
Average Speed [km/h]	45.1	63.2	61.6	60.6	63.5	65.4	61.6
Top Speed [km/h]	59.1	65.2	65.2	62.1	65.7	66.0	64.1
Avg. Dist. to Rail [m]	1.9	0.7	0.8	2.6	3.5	5.3	5.6
Avg. Stride Freq. [Hz]	2.1	2.3	2.3	2.3	2.3	2.4	2.3
Avg. Stride Length [m]	5.9	7.5	7.5	7.3	7.5	7.5	7.3





Report Created: Fri 12 July 2024 13:46 GMT+10

[] Ranking at each section and finish

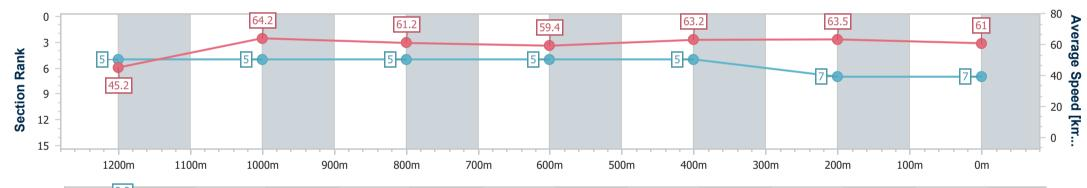
-:--- No data available at this section

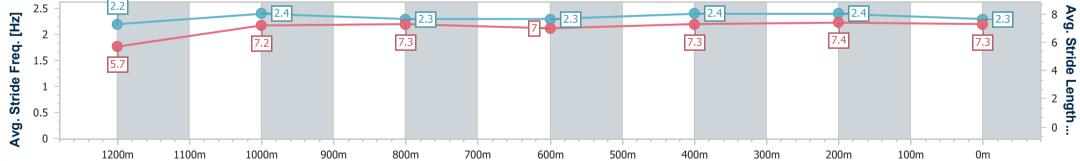
Horse/Jockey Name	Maxie Tap	
Final Rank	7	
Fastest Section Time (Section)	0:07.97 (Overall)	Ũ
Top Speed [km/h] (Section)	66.2 (1200m)	RACING
Race State	Finished	QUEENSLAND



12 July 2024 - 13:25 Track Rating: Soft 5, Weather: Fine, Rail Position: +2.5m Entire

Section	Overall	1200m	1000m	800m	600m	400m	200m			
Section Times	1:17.53 [7] (0:07.97)	1:09.56 [5] (0:11.19)	0:58.37 [5] (0:11.64)	0:46.73 [5] (0:12.11)	0:34.62 [5] (0:11.38)	0:23.24 [5] (0:11.35)	0:11.89 [7] (0:11.89)			
Average Speed [km/h]	45.2	64.2	61.2	59.4	63.2	63.5	61.0			
Top Speed [km/h]	59.9	66.2	65.1	60.7	65.9	65.3	64.0			
Avg. Dist. to Rail [m]	1.2	1.6	1.8	0.6	0.6	1.6	2.1			
Avg. Stride Freq. [Hz]	2.2	2.4	2.3	2.3	2.4	2.4	2.3			
Avg. Stride Length [m]	5.7	7.2	7.3	7.0	7.3	7.4	7.3			





Report Created: Fri 12 July 2024 13:46 GMT+10

[] Ranking at each section and finish

-:--- No data available at this section

NA No data available



Page 9/12

Horse/Jockey NameDoonaFinal Rank8Fastest Section Time (Section)0:08.03 (Overall)Top Speed [km/h] (Section)65.7 (600m)Race StateFinished

Rockhampton QLD Professional Race 4: ROCKHAMPTON MINI LOADS KEN RUSSELL MEMORIAL RATINGS BAND 0 - 58 Handicap - 1300m



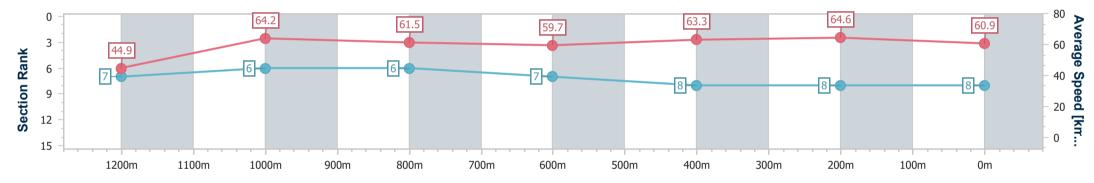
Page 10/12

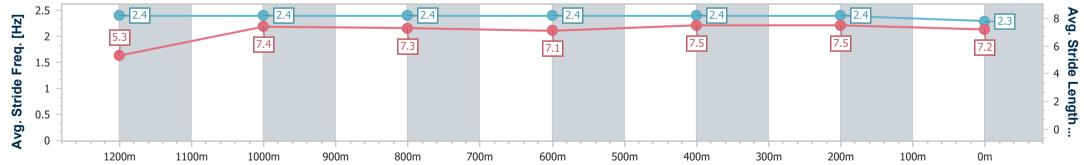
TRIPLESDATA

12 July 2024 - 13:25 Track Rating: Soft 5, Weather: Fine, Rail Position: +2.5m Entire

data processed by

Section	Overall	1200m	1000m	800m	600m	400m	200m
Section Times	1:17.65 [8] (0:08.03)	1:09.62 [7] (0:11.24)	0:58.38 [6] (0:11.72)	0:46.66 [6] (0:12.21)	0:34.45 [7] (0:11.38)	0:23.07 [8] (0:11.15)	0:11.92 [8] (0:11.92)
Average Speed [km/h]	44.9	64.2	61.5	59.7	63.3	64.6	60.9
Top Speed [km/h]	61.1	65.5	65.1	60.9	65.7	65.6	63.8
Avg. Dist. to Rail [m]	5.0	0.4	0.8	1.7	2.0	2.9	3.4
Avg. Stride Freq. [Hz]	2.4	2.4	2.4	2.4	2.4	2.4	2.3
Avg. Stride Length [m]	5.3	7.4	7.3	7.1	7.5	7.5	7.2





Report Created: Fri 12 July 2024 13:46 GMT+10

[] Ranking at each section and finish

-:--- No data available at this section

Horse/Jockey Name	Spring Valley	
Final Rank	9	
Fastest Section Time (Section)	0:08.20 (Overall)	Ũ
Top Speed [km/h] (Section)	66.3 (400m)	RACING
Race State	Finished	QUEENSLAND

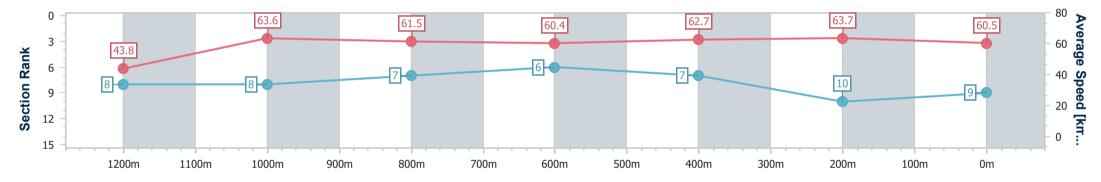


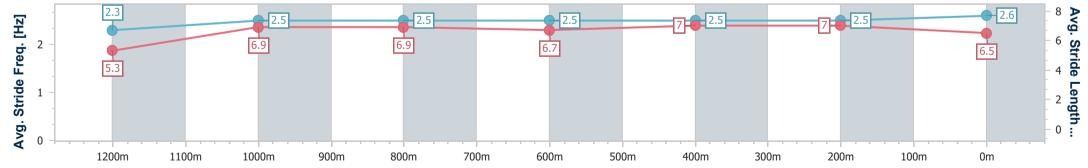
Page 11/12

data processed by

12 July 2024 - 13:25 Track Rating: Soft 5, Weather: Fine, Rail Position: +2.5m Entire

Section	Overall	1200m	1000m	800m	600m	400m	200m
Section Times	1:17.81 [9] (0:08.20)	1:09.61 [8] (0:11.31)	0:58.30 [8] (0:11.57)	0:46.73 [7] (0:11.94)	0:34.79 [6] (0:11.48)	0:23.31 [7] (0:11.30)	0:12.01 [10] (0:12.01)
Average Speed [km/h]	43.8	63.6	61.5	60.4	62.7	63.7	60.5
Top Speed [km/h]	58.8	65.4	65.0	61.4	64.8	66.3	63.2
Avg. Dist. to Rail [m]	1.7	1.6	1.8	0.7	1.2	3.1	5.5
Avg. Stride Freq. [Hz]	2.3	2.5	2.5	2.5	2.5	2.5	2.6
Avg. Stride Length [m]	5.3	6.9	6.9	6.7	7.0	7.0	6.5





Report Created: Fri 12 July 2024 13:46 GMT+10

[] Ranking at each section and finish

-:--- No data available at this section

Horse/Jockey Name	Telmesomethin'girl	
Final Rank	10	
Fastest Section Time (Section)	0:07.75 (Overall)	Ũ
Top Speed [km/h] (Section)	66.8 (1200m)	RACING
Race State	Finished	QUEENSLAND

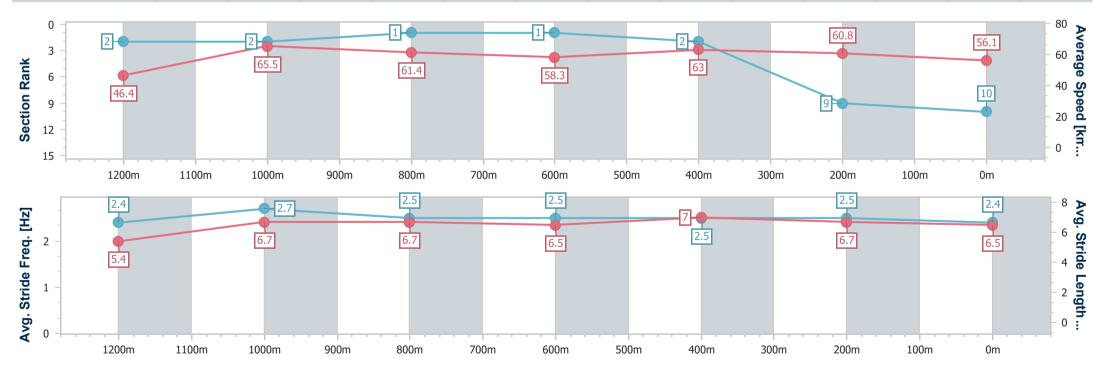


Page 12/12

data processed by

12 July 2024 - 13:25 Track Rating: Soft 5, Weather: Fine, Rail Position: +2.5m Entire

Section	Overall	1200m	1000m	800m	600m	400m	200m			
Section Times	1:18.75 [10] (0:07.75)	1:11.00 [2] (0:10.99)	1:00.01 [2] (0:11.59)	0:48.42 [1] (0:12.22)	0:36.20 [1] (0:11.43)	0:24.77 [2] (0:11.81)	0:12.96 [9] (0:12.96)			
Average Speed [km/h]	46.4	65.5	61.4	58.3	63.0	60.8	56.1			
Top Speed [km/h]	63.3	66.8	64.4	60.4	64.3	63.8	59.0			
Avg. Dist. to Rail [m]	3.5	0.4	1.8	1.2	1.3	0.1	1.2			
Avg. Stride Freq. [Hz]	2.4	2.7	2.5	2.5	2.5	2.5	2.4			
Avg. Stride Length [m]	5.4	6.7	6.7	6.5	7.0	6.7	6.5			



Report Created: Fri 12 July 2024 13:46 GMT+10

[] Ranking at each section and finish

-:--- No data available at this section





### Track Rating: Soft 5, Weather: Fine, Rail Position: +2.5m Entire

Secti Field		s				Overall 1:16.81 (0:07.54)	1200m 1:09.27 (0:10.60)	1000m 0:58.67 (0:11.21)	800m 0:47.46 (0:11.94)	600m 0:35.52 (0:11.42)	400m 0:24.10 (0:11.76)	Last 600m 0:35.52	
Rank		B Horse/Jockey	Barrier	Top Speed [km/h]	Fastest Section								Distance Travelled [m]
1	3	BARRY'S LANE	11	67.3	0:07.77	1:16.81 [1]	1:09.04 [8]	0:57.94 [10]	0:46.60 [11]	0:34.78 [8]	0:23.50 [7]	0:34.78	
		Justin Stanley		1200m	Overall	(0:07.77)	(0:11.10)	(0:11.34)	(0:11.82)	(0:11.28)	(0:11.33)		
2	5	SENNAPROST	10	67.0	0:07.61	1:16.97 [2]	1:09.36 [2]	0:58.47 [6]	0:47.06 [7]	0:35.06 [7]	0:23.78 [6]	0:35.06	+4
		Ryan Wiggins		1200m	Overall	(0:07.61)	(0:10.89)	(0:11.41)	(0:12.00)	(0:11.28)	(0:11.47)		
3	4	LEICA BITA FUN	7	66.7	0:07.85	1:17.10 [3]	1:09.25 [10]	0:58.03 [12]	0:46.62 [12]	0:34.82 [12]	0:23.62 [10]	0:34.82	+2
		Melea Castle		1200m	Overall	(0:07.85)	(0:11.22)	(0:11.41)	(0:11.80)	(0:11.20)	(0:11.41)		
4	7	ISHOTTHEDEPUTY	5	66.7	0:07.68	1:17.11 [4]	1:09.43 [5]	0:58.45 [8]	0:47.06 [8]	0:34.86 [11]	0:23.63 [11]	0:34.86	+4
		Jason Missen		1200m	Overall	(0:07.68)	(0:10.98)	(0:11.39)	(0:12.20)	(0:11.23)	(0:11.31)		
5	2	STORM FORCE TEN	2	68.1	0:07.83	1:17.23 [5]	1:09.40 [9]	0:58.58 [7]	0:47.34 [6]	0:35.33 [6]	0:23.79 [9]	0:35.33	+3
		Cody Collis		1200m	Overall	(0:07.83)	(0:10.82)	(0:11.24)	(0:12.01)	(0:11.54)	(0:11.66)		
6	6	ICY ISEA	4	68.4	0:07.94	1:17.66 [6]	1:09.72 [11]	0:58.99 [9]	0:47.55 [9]	0:35.60 [9]	0:24.30 [8]	0:35.60	-2
		Justin Huxtable		1200m	Overall	(0:07.94)	(0:10.73)	(0:11.44)	(0:11.95)	(0:11.30)	(0:11.58)		
7	8	VICTORY'S GHOST	6	69.5	0:07.66	1:17.79 [7]	1:10.13 [3]	0:59.65 [1]	0:48.44 [1]	0:36.50 [1]	0:25.08 [1]	0:36.50	-3
		Tahlia Fenlon		1200m	Overall	(0:07.66)	(0:10.48)	(0:11.21)	(0:11.94)	(0:11.42)	(0:11.76)		
8	9	HOOKS	8	69.1	0:07.67	1:17.88 [8]	1:10.21 [4]	0:59.52 [3]	0:48.12 [5]	0:36.28 [5]	0:24.86 [3]	0:36.28	+4
		Warwick Satherley		1200m	Overall	(0:07.67)	(0:10.69)	(0:11.40)	(0:11.84)	(0:11.42)	(0:11.87)		
9	11	PLAYFUL KISS	13	69.0	0:08.08	1:18.08 <b>[9]</b>	1:10.00 [12]	0:59.18 [11]	0:47.89 [10]	0:35.87 [10]	0:24.60 [11]	0:35.87	+4
		Georgina Cartwright		1200m	Overall	(0:08.08)	(0:10.82)	(0:11.29)	(0:12.02)	(0:11.27)	(0:11.62)		
10	1	HOLLYWOOD PARK	1	67.8	0:07.69	1:18.34 [10]	1:10.65 [6]	0:59.95 [4]	0:48.85 [3]	0:36.81 [3]	0:25.26 [4]	0:36.81	-3
		Ashley Butler		1200m	Overall	(0:07.69)	(0:10.70)	(0:11.10)	(0:12.04)	(0:11.55)	(0:11.97)		

Scratched: Unique Elle (#12)

Report Created: Fri 12 July 2024 14:33 GMT+10 (Note: Timing is based on position data)

[] Ranking at each section and finish

-:--- No data available at this section

NA No data available

SCN Saddle cloth number

**DNF** Did not finish

**DNT** Did not track



Page 1/16





### Track Rating: Soft 5, Weather: Fine, Rail Position: +2.5m Entire

Section Field		5				Overall 1:16.81 (0:07.54)	1200m 1:09.27 (0:10.60)	1000m 0:58.67 (0:11.21)	800m 0:47.46 (0:11.94)	600m 0:35.52 (0:11.42)	400m 0:24.10 (0:11.76)	Last 600m 0:35.52	
Rank	TAB	Horse/Jockey	Barrier	Top Speed [km/h]	Fastest Section								Distance Travelled [m]
11	13	TREBLA	3	68.1	0:07.71	1:18.68 [11]	1:10.97 [7]	1:00.26 [5]	0:49.03 [4]	0:37.09 [4]	0:25.49 [5]	0:37.09	+1
		Chris McIver		1200m	Overall	(0:07.71)	(0:10.71)	(0:11.23)	(0:11.94)	(0:11.60)	(0:12.05)		
12	10	THE BLONDE GODDESS	12	68.0	0:07.54	1:19.95 [12]	1:12.41 [1]	1:01.78 [2]	0:50.47 [2]	0:38.46 [2]	0:27.03 [2]	0:38.46	+1
		Les Tilley		1200m	Overall	(0:07.54)	(0:10.63)	(0:11.31)	(0:12.01)	(0:11.43)	(0:12.36)		

#### Scratched: Unique Elle (#12)

Report Created: Fri 12 July 2024 14:33 GMT+10 (Note: Timing is based on position data)

[] Ranking at each section and finish

-:--- No data available at this section

NA No data available

SCNSaddle cloth numberDNFDid not finish

**DNT** Did not track



Page 2/16





### Track Rating: Soft 5, Weather: Fine, Rail Position: +2.5m Entire

Sectio Field		5				200m 0:12.34 (0:12.34)			Last 600m 0:35.52	
Rank	TAE	3 Horse/Jockey	Barrier	Top Speed [km/h]	Fastest Section		Margin			Distance Travelled [m]
1	3	BARRY'S LANE	11	67.3	0:07.77	0:12.17 [2]	1:16.81		0:34.78	
		Justin Stanley		1200m	Overall	(0:12.17)				
2	5	SENNAPROST	10	67.0	0:07.61	0:12.31 [3]	0.96L		0:35.06	+4
		Ryan Wiggins		1200m	Overall	(0:12.31)				
3	4	LEICA BITA FUN	7	66.7	0:07.85	0:12.21 [6]	1.69L		0:34.82	+2
		Melea Castle		1200m	Overall	(0:12.21)				
4	7	ISHOTTHEDEPUTY	5	66.7	0:07.68	0:12.32 [4]	1.75L		0:34.86	+4
		Jason Missen		1200m	Overall	(0:12.32)				
5	2	STORM FORCE TEN	2	68.1	0:07.83	0:12.13 [10]	2.48L		0:35.33	+3
		Cody Collis		1200m	Overall	(0:12.13)				
6	6	ICY ISEA	4	68.4	0:07.94	0:12.72 [7]	5L		0:35.60	-2
		Justin Huxtable		1200m	Overall	(0:12.72)				
7	8	VICTORY'S GHOST	6	69.5	0:07.66	0:13.32 [1]	5.79L		0:36.50	-3
		Tahlia Fenlon		1200m	Overall	(0:13.32)				
8	9	HOOKS	8	69.1	0:07.67	0:12.99 [5]	6.29L		0:36.28	+4
		Warwick Satherley		1200m	Overall	(0:12.99)				
9	11	PLAYFUL KISS	13	69.0	0:08.08	0:12.98 [9]	7.46L		0:35.87	+4
		Georgina Cartwright		1200m	Overall	(0:12.98)				
10	1	HOLLYWOOD PARK	1	67.8	0:07.69	0:13.29 [8]	8.97L		0:36.81	-3
		Ashley Butler		1200m	Overall	(0:13.29)				

Scratched: Unique Elle (#12)

Report Created: Fri 12 July 2024 14:33 GMT+10 (Note: Timing is based on position data)

- [] Ranking at each section and finish
- -:--.-- No data available at this section

NA No data available

SCNSaddle cloth numberDNFDid not finish

**DNT** Did not track



Page 3/16





### Track Rating: Soft 5, Weather: Fine, Rail Position: +2.5m Entire

Secti Field	on Times					200m 0:12.34 (0:12.34)		Last 6 0:35	
Rank	TAB	Horse/Jockey	Barrier	Top Speed [km/h]	Fastest Section		Margin		Distance Travelled [m]
11	13	TREBLA	3	68.1	0:07.71	0:13.44 [11]	11.01L	0:37	09 +1
		Chris McIver		1200m	Overall	(0:13.44)			
12	10	THE BLONDE GODDESS	12	68.0	0:07.54	0:14.67 [12]	18.48L	0:38	46 +1
		Les Tilley		1200m	Overall	(0:14.67)			

Scratched: Unique Elle (#12)

Report Created: Fri 12 July 2024 14:33 GMT+10 (Note: Timing is based on position data)

[] Ranking at each section and finish

-:--.-- No data available at this section

NA No data available

SCNSaddle cloth numberDNFDid not finish

DNT Did not track



Page 4/16

Horse/Jockey Name	Barry's Lane	
Final Rank	1	
Fastest Section Time (Section)	0:07.77 (Overall)	Ũ
Top Speed [km/h] (Section)	67.3 (1200m)	RACING
Race State	Finished	QUEENSLAND

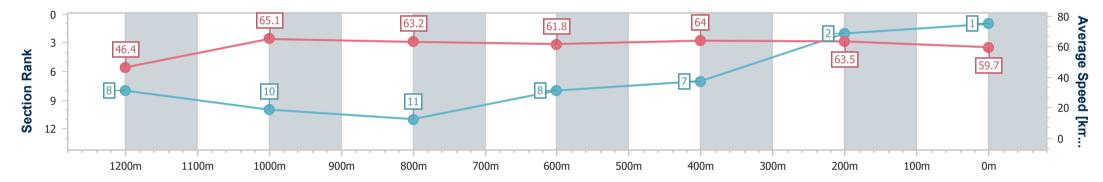


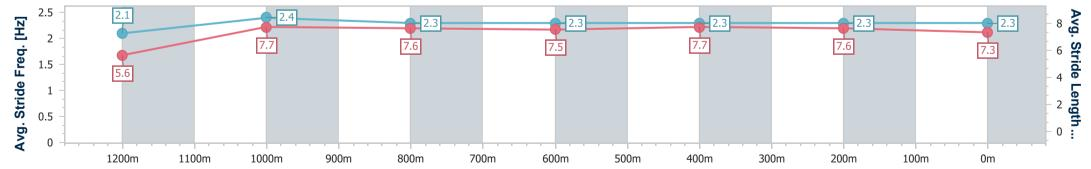
Page 5/16

data processed by

12 July 2024 - 14:04 Track Rating: Soft 5, Weather: Fine, Rail Position: +2.5m Entire

Section	Overall	1200m	1000m	800m	600m	400m	200m
Section Times	1:16.81 [1] (0:07.77)	1:09.04 [8] (0:11.10)	0:57.94 [10] (0:11.34)	0:46.60 [11] (0:11.82)	0:34.78 [8] (0:11.28)	0:23.50 [7] (0:11.33)	0:12.17 [2] (0:12.17)
Average Speed [km/h]	46.4	65.1	63.2	61.8	64.0	63.5	59.7
Top Speed [km/h]	62.1	67.3	64.7	63.3	65.0	65.1	62.4
Avg. Dist. to Rail [m]	8.0	1.7	0.6	1.8	4.8	5.5	5.8
Avg. Stride Freq. [Hz]	2.1	2.4	2.3	2.3	2.3	2.3	2.3
Avg. Stride Length [m]	5.6	7.7	7.6	7.5	7.7	7.6	7.3





Report Created: Fri 12 July 2024 14:33 GMT+10

[] Ranking at each section and finish

-:--- No data available at this section

Horse/Jockey Name	Sennaprost	
Final Rank	2	
Fastest Section Time (Section)	0:07.61 (Overall)	Ũ
Top Speed [km/h] (Section)	67.0 (1200m)	RACING
Race State	Finished	QUEENSLAND

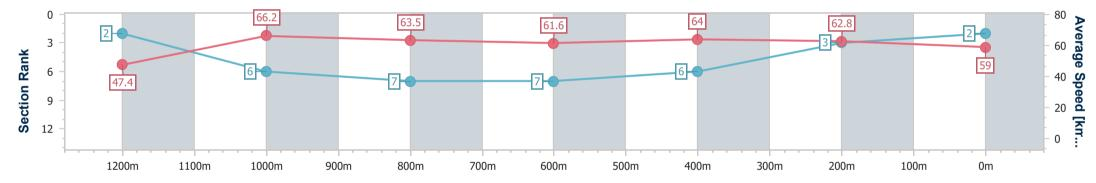


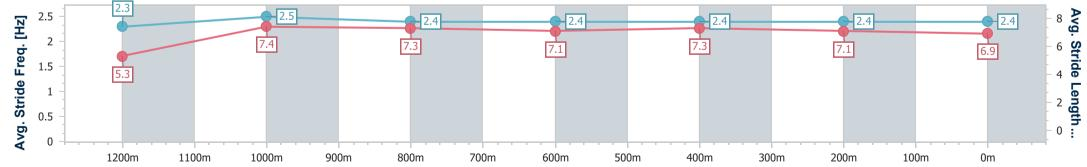
Page 6/16

data processed by

12 July 2024 - 14:04 Track Rating: Soft 5, Weather: Fine, Rail Position: +2.5m Entire

Section	Overall	1200m	1000m	800m	600m	400m	200m			
Section Times	1:16.97 [2] (0:07.61)	1:09.36 [2] (0:10.89)	0:58.47 [6] (0:11.41)	0:47.06 [7] (0:12.00)	0:35.06 [7] (0:11.28)	0:23.78 [6] (0:11.47)	0:12.31 [3] (0:12.31)			
Average Speed [km/h]	47.4	66.2	63.5	61.6	64.0	62.8	59.0			
Top Speed [km/h]	63.7	67.0	66.8	63.0	64.9	64.6	61.3			
Avg. Dist. to Rail [m]	6.6	1.6	0.9	3.3	4.7	4.9	5.4			
Avg. Stride Freq. [Hz]	2.3	2.5	2.4	2.4	2.4	2.4	2.4			
Avg. Stride Length [m]	5.3	7.4	7.3	7.1	7.3	7.1	6.9			





Report Created: Fri 12 July 2024 14:33 GMT+10

[] Ranking at each section and finish

-:--- No data available at this section

Horse/Jockey Name	Leica Bita Fun	
Final Rank	3	
Fastest Section Time (Section)	0:07.85 (Overall)	Ũ
Top Speed [km/h] (Section)	66.7 (1200m)	RACING
Race State	Finished	QUEENSLAND

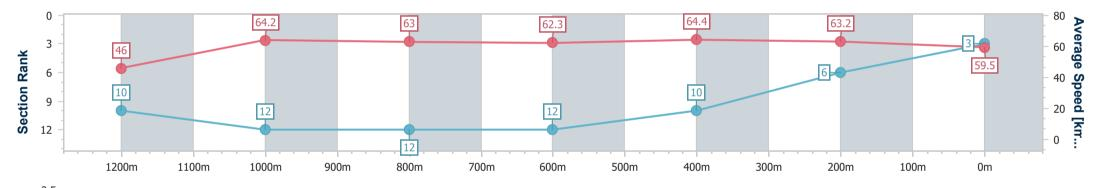


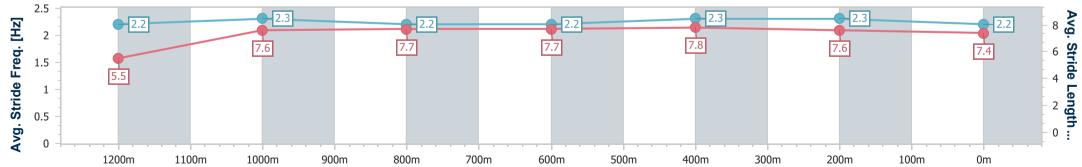
Page 7/16

12 July 2024 - 14:04 Track Rating: Soft 5, Weather: Fine, Rail Position: +2.5m Entire

data processed by

Section	Overall	1200m	1000m	800m	600m	400m	200m	
Section Times	1:17.10 [3] (0:07.85)	1:09.25 [10] (0:11.22)	0:58.03 [12] (0:11.41)	0:46.62 [12] (0:11.80)	0:34.82 [12] (0:11.20)	0:23.62 [10] (0:11.41)	0:12.21 [6] (0:12.21)	
Average Speed [km/h]	46.0	64.2	63.0	62.3	64.4	63.2	59.5	
Top Speed [km/h]	60.2	66.7	65.4	63.8	65.5	65.1	61.4	
Avg. Dist. to Rail [m]	4.8	0.8	0.5	2.5	6.8	8.0	8.5	
Avg. Stride Freq. [Hz]	2.2	2.3	2.2	2.2	2.3	2.3	2.2	
Avg. Stride Length [m]	5.5	7.6	7.7	7.7	7.8	7.6	7.4	





Report Created: Fri 12 July 2024 14:33 GMT+10

[] Ranking at each section and finish

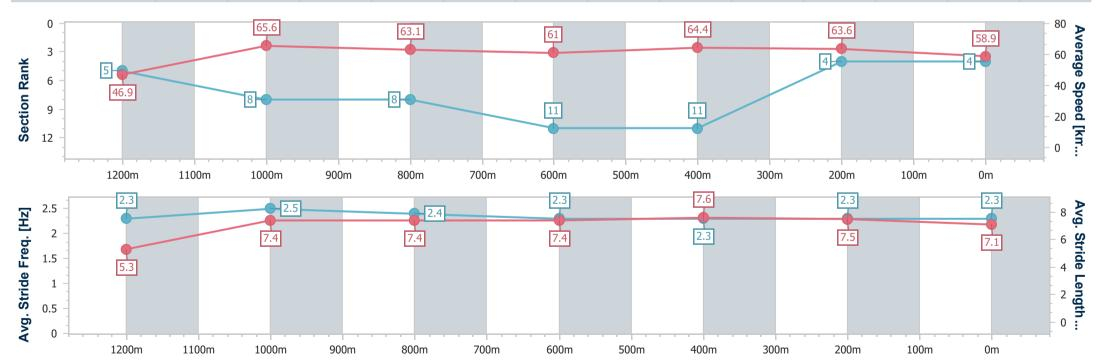
-:--- No data available at this section

Horse/Jockey Name	Ishotthedeputy	
Final Rank	4	
Fastest Section Time (Section)	0:07.68 (Overall)	Ũ
Top Speed [km/h] (Section)	66.7 (1200m)	RACING
Race State	Finished	QUEENSLAND



12 July 2024 - 14:04 Track Rating: Soft 5, Weather: Fine, Rail Position: +2.5m Entire

Section	Overall	1200m	1000m	800m	600m	400m	200m
Section Times	1:17.11 [4] (0:07.68)	1:09.43 [5] (0:10.98)	0:58.45 [8] (0:11.39)	0:47.06 [8] (0:12.20)	0:34.86 [11] (0:11.23)	0:23.63 [11] (0:11.31)	0:12.32 [4] (0:12.32)
Average Speed [km/h]	46.9	65.6	63.1	61.0	64.4	63.6	58.9
Top Speed [km/h]	63.5	66.7	66.7	62.9	66.4	65.7	61.4
Avg. Dist. to Rail [m]	2.9	0.3	0.6	4.1	6.9	8.3	8.6
Avg. Stride Freq. [Hz]	2.3	2.5	2.4	2.3	2.3	2.3	2.3
Avg. Stride Length [m]	5.3	7.4	7.4	7.4	7.6	7.5	7.1



Report Created: Fri 12 July 2024 14:33 GMT+10

[] Ranking at each section and finish

-:--- No data available at this section

NA No data available



Page 8/16

Horse/Jockey Name	Storm Force Ten	
Final Rank	5	
Fastest Section Time (Section)	0:07.83 (Overall)	Ũ
Top Speed [km/h] (Section)	68.1 (1200m)	RACING
Race State	Finished	QUEENSLAND

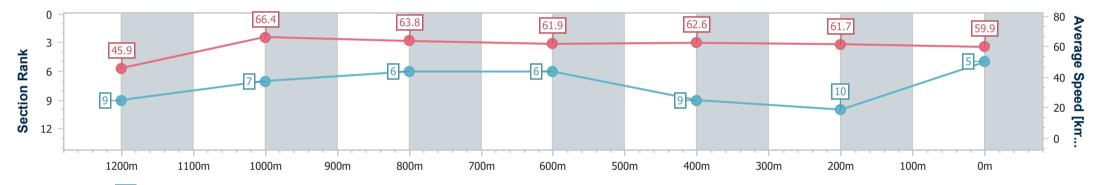


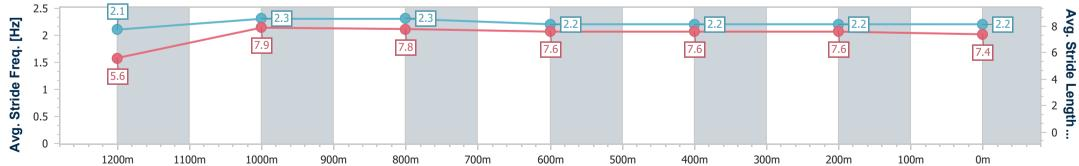
Page 9/16

data processed by

12 July 2024 - 14:04 Track Rating: Soft 5, Weather: Fine, Rail Position: +2.5m Entire

Section	Overall	1200m	1000m	800m	600m	400m	200m			
Section Times	1:17.23 [5] (0:07.83)	1:09.40 [9] (0:10.82)	0:58.58 [7] (0:11.24)	0:47.34 [6] (0:12.01)	0:35.33 [6] (0:11.54)	0:23.79 [9] (0:11.66)	0:12.13 [10] (0:12.13)			
Average Speed [km/h]	45.9	66.4	63.8	61.9	62.6	61.7	59.9			
Top Speed [km/h]	61.9	68.1	66.3	63.3	63.6	62.6	61.8			
Avg. Dist. to Rail [m]	1.4	2.0	1.3	3.9	3.7	3.2	4.9			
Avg. Stride Freq. [Hz]	2.1	2.3	2.3	2.2	2.2	2.2	2.2			
Avg. Stride Length [m]	5.6	7.9	7.8	7.6	7.6	7.6	7.4			





Report Created: Fri 12 July 2024 14:33 GMT+10

[] Ranking at each section and finish

-:--- No data available at this section

Horse/Jockey Name	lcy Isea	
Final Rank	6	
Fastest Section Time (Section)	0:07.94 (Overall)	Ũ
Top Speed [km/h] (Section)	68.4 (1200m)	RACING
Race State	Finished	QUEENSLAND

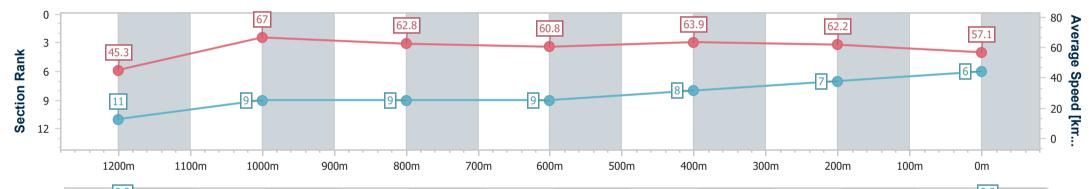


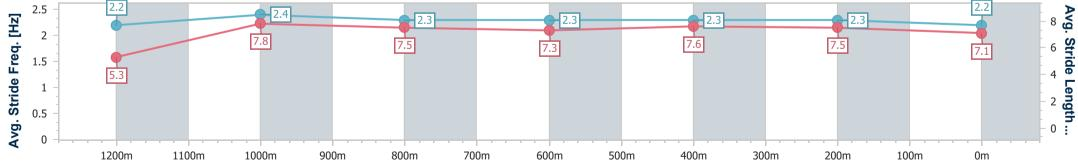
Page 10/16

data processed by

12 July 2024 - 14:04 Track Rating: Soft 5, Weather: Fine, Rail Position: +2.5m Entire

Section	Overall	1200m	1000m	800m	600m	400m	200m
Section Times	1:17.66 [6] (0:07.94)	1:09.72 [11] (0:10.73)	0:58.99 [9] (0:11.44)	0:47.55 [9] (0:11.95)	0:35.60 [9] (0:11.30)	0:24.30 [8] (0:11.58)	0:12.72 [7] (0:12.72)
Average Speed [km/h]	45.3	67.0	62.8	60.8	63.9	62.2	57.1
Top Speed [km/h]	63.2	68.4	65.5	61.9	65.3	65.4	60.3
Avg. Dist. to Rail [m]	2.5	0.3	0.5	1.4	3.4	4.6	7.3
Avg. Stride Freq. [Hz]	2.2	2.4	2.3	2.3	2.3	2.3	2.2
Avg. Stride Length [m]	5.3	7.8	7.5	7.3	7.6	7.5	7.1





Report Created: Fri 12 July 2024 14:33 GMT+10

[] Ranking at each section and finish

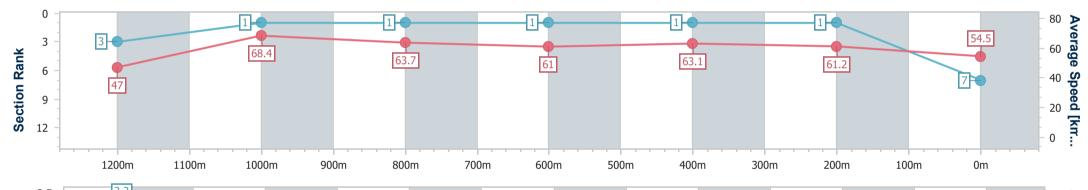
-:--- No data available at this section

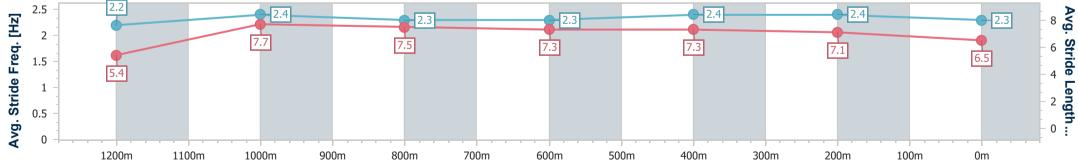
Horse/Jockey Name	Victory's Ghost	
Final Rank	7	
Fastest Section Time (Section)	0:07.66 (Overall)	Ũ
Top Speed [km/h] (Section)	69.5 (1200m)	RACING
Race State	Finished	QUEENSLAND



12 July 2024 - 14:04 Track Rating: Soft 5, Weather: Fine, Rail Position: +2.5m Entire

Section	Overall	1200m	1000m	800m	600m	400m	200m		
Section Times	1:17.79 [7] (0:07.66)	1:10.13 [3] (0:10.48)	0:59.65 [1] (0:11.21)	0:48.44 [1] (0:11.94)	0:36.50 [1] (0:11.42)	0:25.08 [1] (0:11.76)	0:13.32 [1] (0:13.32)		
Average Speed [km/h]	47.0	68.4	63.7	61.0	63.1	61.2	54.5		
Top Speed [km/h]	65.8	69.5	66.7	62.0	64.5	64.4	58.1		
Avg. Dist. to Rail [m]	3.5	0.6	1.6	1.7	2.1	1.1	2.8		
Avg. Stride Freq. [Hz]	2.2	2.4	2.3	2.3	2.4	2.4	2.3		
Avg. Stride Length [m]	5.4	7.7	7.5	7.3	7.3	7.1	6.5		





Report Created: Fri 12 July 2024 14:33 GMT+10

[] Ranking at each section and finish

-:--- No data available at this section

NA No data available

Page 11/16

Horse/Jockey Name	Hooks	
Final Rank	8	
Fastest Section Time (Section)	0:07.67 (Overall)	Ũ
Top Speed [km/h] (Section)	69.1 (1200m)	RACING
Race State	Finished	QUEENSLAND

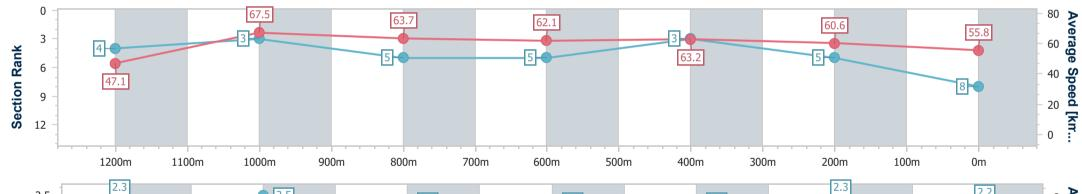


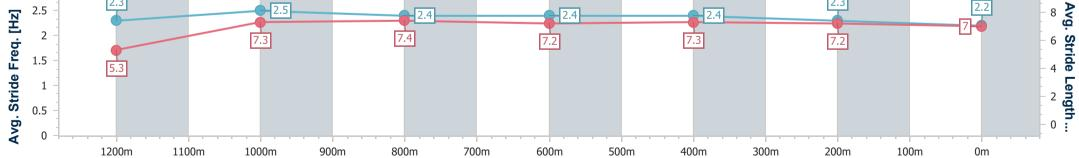
Page 12/16

12 July 2024 - 14:04 Track Rating: Soft 5, Weather: Fine, Rail Position: +2.5m Entire

data processed by

Section	Overall	1200m	1000m	800m	600m	400m	200m
Section Times	1:17.88 [8] (0:07.67)	1:10.21 [4] (0:10.69)	0:59.52 [3] (0:11.40)	0:48.12 [5] (0:11.84)	0:36.28 [5] (0:11.42)	0:24.86 [3] (0:11.87)	0:12.99 [5] (0:12.99)
Average Speed [km/h]	47.1	67.5	63.7	62.1	63.2	60.6	55.8
Top Speed [km/h]	65.1	69.1	66.5	63.5	64.5	64.1	58.5
Avg. Dist. to Rail [m]	5.8	2.1	1.7	2.5	4.0	3.6	5.3
Avg. Stride Freq. [Hz]	2.3	2.5	2.4	2.4	2.4	2.3	2.2
Avg. Stride Length [m]	5.3	7.3	7.4	7.2	7.3	7.2	7.0





Report Created: Fri 12 July 2024 14:33 GMT+10

[] Ranking at each section and finish

-:--- No data available at this section

|--|

Horse/Jockey Name	Playful Kiss	
Final Rank	9	
Fastest Section Time (Section)	0:08.08 (Overall)	Ũ
Top Speed [km/h] (Section)	69.0 (1200m)	RACING
Race State	Finished	QUEENSLAND



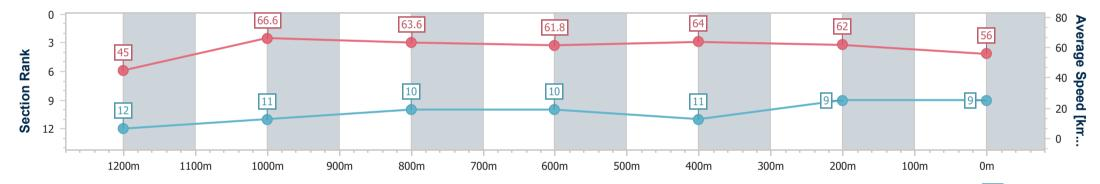


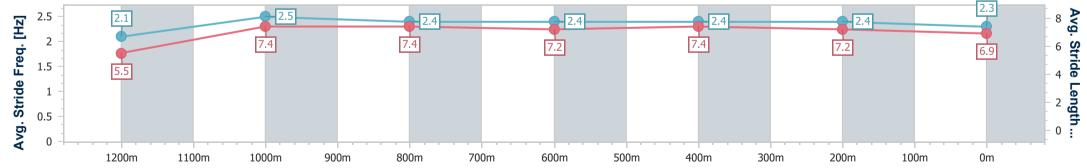
Page 13/16

data processed by

Track Rating: Soft 5, Weather: Fine, Rail Position: +2.5m Entire

Section	Overall	1200m	1000m	800m	600m	400m	200m			
Section Times	1:18.08 [9] (0:08.08)	1:10.00 [12] (0:10.82)	0:59.18 [11] (0:11.29)	0:47.89 [10] (0:12.02)	0:35.87 [10] (0:11.27)	0:24.60 [11] (0:11.62)	0:12.98 [9] (0:12.98)			
Average Speed [km/h]	45.0	66.6	63.6	61.8	64.0	62.0	56.0			
Top Speed [km/h]	60.6	69.0	66.7	63.5	65.0	64.5	59.7			
Avg. Dist. to Rail [m]	9.8	0.9	0.9	3.8	5.1	6.0	6.6			
Avg. Stride Freq. [Hz]	2.1	2.5	2.4	2.4	2.4	2.4	2.3			
Avg. Stride Length [m]	5.5	7.4	7.4	7.2	7.4	7.2	6.9			





Report Created: Fri 12 July 2024 14:33 GMT+10

[] Ranking at each section and finish

-:--- No data available at this section

7

Horse/Jockey Name	Hollywood Park	
Final Rank	10	
Fastest Section Time (Section)	0:07.69 (Overall)	Ũ
Top Speed [km/h] (Section)	67.8 (1200m)	RACING
Race State	Finished	QUEENSLAND

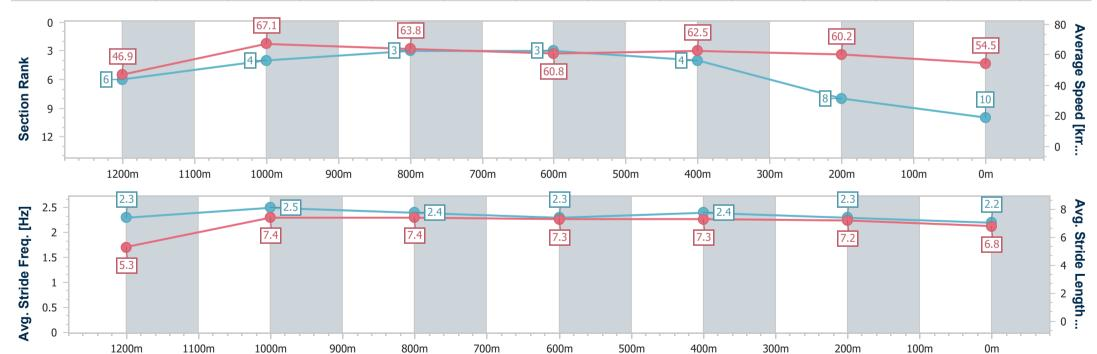


Page 14/16

12 July 2024 - 14:04 Track Rating: Soft 5, Weather: Fine, Rail Position: +2.5m Entire

data processed by

Section	Overall	1200m	1000m	800m	600m	400m	200m
Section Times	1:18.34 [10] (0:07.69)	1:10.65 [6] (0:10.70)	0:59.95 [4] (0:11.10)	0:48.85 [3] (0:12.04)	0:36.81 [3] (0:11.55)	0:25.26 [4] (0:11.97)	0:13.29 [8] (0:13.29)
Average Speed [km/h]	46.9	67.1	63.8	60.8	62.5	60.2	54.5
Top Speed [km/h]	64.5	67.8	67.2	62.2	63.0	62.3	58.5
Avg. Dist. to Rail [m]	1.7	3.1	2.7	2.4	3.7	3.2	3.2
Avg. Stride Freq. [Hz]	2.3	2.5	2.4	2.3	2.4	2.3	2.2
Avg. Stride Length [m]	5.3	7.4	7.4	7.3	7.3	7.2	6.8



Report Created: Fri 12 July 2024 14:33 GMT+10

[] Ranking at each section and finish

-:--- No data available at this section

Horse/Jockey Name	Trebla	
Final Rank	11	$\sim$
Fastest Section Time (Section)	0:07.71 (Overall)	Ũ
Top Speed [km/h] (Section)	68.1 (1200m)	RACING
Race State	Finished	QUEENSLAND

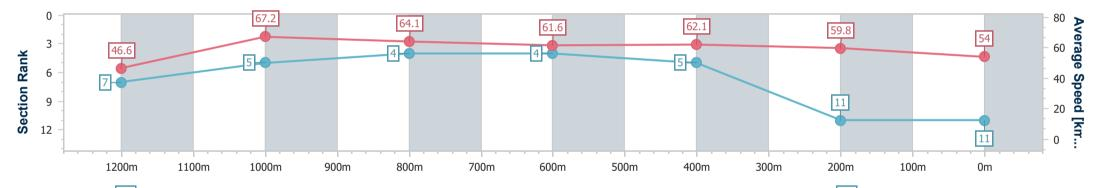


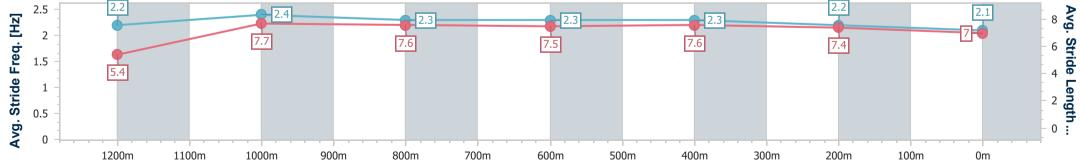
Page 15/16

data processed by

12 July 2024 - 14:04 Track Rating: Soft 5, Weather: Fine, Rail Position: +2.5m Entire

Section	Overall	1200m	1000m	800m	600m	400m	200m
Section Times	1:18.68 [11] (0:07.71)	1:10.97 [7] (0:10.71)	1:00.26 [5] (0:11.23)	0:49.03 [4] (0:11.94)	0:37.09 [4] (0:11.60)	0:25.49 [5] (0:12.05)	0:13.44 [11] (0:13.44)
Average Speed [km/h]	46.6	67.2	64.1	61.6	62.1	59.8	54.0
Top Speed [km/h]	64.7	68.1	65.7	62.4	62.4	62.2	57.1
Avg. Dist. to Rail [m]	1.9	0.4	0.4	2.6	3.8	4.3	6.4
Avg. Stride Freq. [Hz]	2.2	2.4	2.3	2.3	2.3	2.2	2.1
Avg. Stride Length [m]	5.4	7.7	7.6	7.5	7.6	7.4	7.0





Report Created: Fri 12 July 2024 14:33 GMT+10

[] Ranking at each section and finish

-:--- No data available at this section

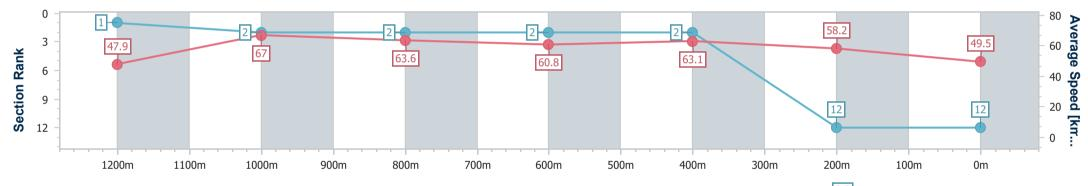
1	

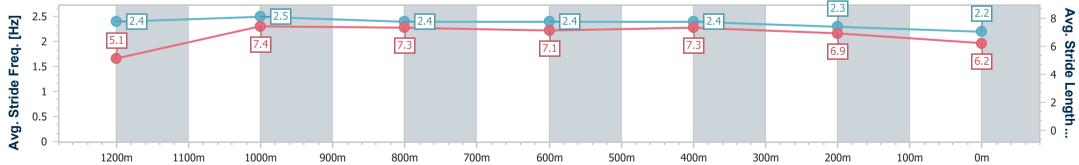
Horse/Jockey Name	The Blonde Goddess	
Final Rank	12	
Fastest Section Time (Section)	0:07.54 (Overall)	Ũ
Top Speed [km/h] (Section)	68.0 (1200m)	RACING
Race State	Finished	QUEENSLAND



12 July 2024 - 14:04 Track Rating: Soft 5, Weather: Fine, Rail Position: +2.5m Entire

Section	Overall	1200m	1000m	800m	600m	400m	200m
Section Times	1:19.95 [12] (0:07.54)	1:12.41 [1] (0:10.63)	1:01.78 [2] (0:11.31)	0:50.47 [2] (0:12.01)	0:38.46 [2] (0:11.43)	0:27.03 [2] (0:12.36)	0:14.67 [12] (0:14.67)
Average Speed [km/h]	47.9	67.0	63.6	60.8	63.1	58.2	49.5
Top Speed [km/h]	65.6	68.0	66.4	62.8	63.4	62.1	54.5
Avg. Dist. to Rail [m]	9.7	3.9	0.6	2.1	3.1	3.5	4.5
Avg. Stride Freq. [Hz]	2.4	2.5	2.4	2.4	2.4	2.3	2.2
Avg. Stride Length [m]	5.1	7.4	7.3	7.1	7.3	6.9	6.2





Report Created: Fri 12 July 2024 14:33 GMT+10

[] Ranking at each section and finish

-:--- No data available at this section

NA No data available



Page 16/16



# Rockhampton QLD Professional

### Race 6: HIGGINS COATINGS BENCHMARK 65 Handicap - 1050m

12 July 2024 - 14:44



#### Track Rating: Soft 5, Weather: Fine, Rail Position: +2.5m Entire

Section Field		15				Overall 0:59.86 (0:04.02)	1000m 0:55.84 (0:11.13)	800m 0:44.71 (0:11.09)	600m 0:33.62 (0:11.07)	400m 0:22.55 (0:11.01)	200m 0:11.54 (0:11.54)		Last 600m 0:33.62	
Rank	ТА	B Horse/Jockey	Barrier	Top Speed [km/h]	Fastest Section							Margin		Distance Travelled [m]
1	3	SIMBU	1	68.0	0:04.06	0:59.86 [1]	0:55.80 [2]	0:44.71 [1]	0:33.47 [2]	0:22.51 [2]	0:11.54 [1]	0:59.86	0:33.47	
		Angela Jones		400m	Overall	(0:04.06)	(0:11.09)	(0:11.24)	(0:10.96)	(0:10.97)	(0:11.54)			
2	9	PRETTY SLICK	5	66.3	0:04.25	1:00.13 [2]	0:55.88 [7]	0:44.63 [5]	0:33.62 [3]	0:22.63 [3]	0:11.59 [4]	1.56L	0:33.62	-6
		Ryan Wiggins		800m	Overall	(0:04.25)	(0:11.25)	(0:11.01)	(0:10.99)	(0:11.04)	(0:11.59)			
3	5	BARNEY RABBLE	6	66.9	0:04.19	1:00.28 [3]	0:56.09 [6]	0:44.57 [7]	0:33.44 [6]	0:22.46 [8]	0:11.54 [7]	2.42L	0:33.44	-3
		Justin Huxtable		600m	Overall	(0:04.19)	(0:11.52)	(0:11.13)	(0:10.98)	(0:10.92)	(0:11.54)			
4	4	VAST KAMA	10	69.1	0:04.15	1:00.40 [4]	0:56.25 [4]	0:44.71 [6]	0:33.53 [7]	0:22.80 [6]	0:11.87 [3]	3.13L	0:33.53	+8
		Samantha Collett		600m	Overall	(0:04.15)	(0:11.54)	(0:11.18)	(0:10.73)	(0:10.93)	(0:11.87)			
5	6	MR ENCORE	7	68.1	0:04.15	1:00.49 [5]	0:56.34 [3]	0:45.17 [4]	0:33.83 [5]	0:22.92 [5]	0:11.96 [2]	3.65L	0:33.83	+6
		Warwick Satherley		400m	Overall	(0:04.15)	(0:11.17)	(0:11.34)	(0:10.91)	(0:10.96)	(0:11.96)			
6	10	SUPER FAST	8	67.9	0:04.29	1:00.82 [6]	0:56.53 [8]	0:44.92 [8]	0:33.94 [8]	0:23.14 [7]	0:12.12 [6]	5.61L	0:33.94	+0
		Georgina Cartwright		600m	Overall	(0:04.29)	(0:11.61)	(0:10.98)	(0:10.80)	(0:11.02)	(0:12.12)			
7	1	MR TANGLES	2	67.4	0:04.17	1:01.06 [7]	0:56.89 [5]	0:45.87 [2]	0:34.82 [1]	0:23.75 [1]	0:12.42 [5]	7.06L	0:34.82	-4
		Ashley Butler		800m	Overall	(0:04.17)	(0:11.02)	(0:11.05)	(0:11.07)	(0:11.33)	(0:12.42)			
8	8	RUBUNKAR	3	67.3	0:04.02	1:01.12 [8]	0:57.10 [1]	0:45.82 [3]	0:34.61 [4]	0:23.61 [4]	0:12.36 [8]	7.41L	0:34.61	+3
		Ron Stewart		1000m	Overall	(0:04.02)	(0:11.28)	(0:11.21)	(0:11.00)	(0:11.25)	(0:12.36)			

Scratched: Single Memo (#2), Luvarchie (#7)

Report Created: Fri 12 July 2024 15:03 GMT+10 (Note: Timing is based on position data)

- [] Ranking at each section and finish
- -:--- No data available at this section

NA No data available

SCN Saddle cloth number DNF Did not finish

**DNT** Did not track



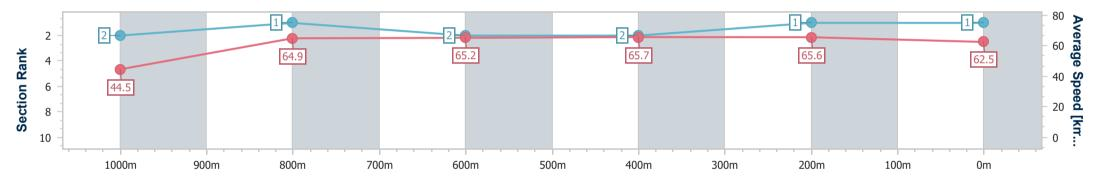
Page 1/9

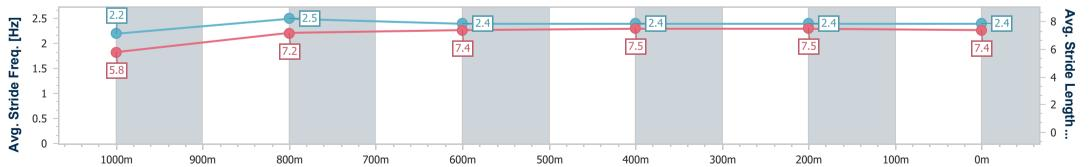
Horse/Jockey Name	Simbu	
Final Rank	1	$\sim$
Fastest Section Time (Section)	0:04.06 (Overall)	Ũ
Top Speed [km/h] (Section)	68.0 (400m)	RACING
Race State	Finished	QUEENSLAND



Track Rating: Soft 5, Weather: Fine, Rail Position: +2.5m Entire

Section	Overall	1000m	800m	600m	400m	200m				
Section Times	0:59.86 [1] (0:04.06)	0:55.80 [2] (0:11.09)	0:44.71 [1] (0:11.24)	0:33.47 [2] (0:10.96)	0:22.51 [2] (0:10.97)	0:11.54 [1] (0:11.54)				
Average Speed [km/h]	44.5	64.9	65.2	65.7	65.6	62.5				
Top Speed [km/h]	56.7	67.6	67.5	66.5	68.0	66.6				
Avg. Dist. to Rail [m]	3.8	0.6	2.1	3.2	3.6	4.8				
Avg. Stride Freq. [Hz]	2.2	2.5	2.4	2.4	2.4	2.4				
Avg. Stride Length [m]	5.8	7.2	7.4	7.5	7.5	7.4				





Report Created: Fri 12 July 2024 15:03 GMT+10

[] Ranking at each section and finish

-:--- No data available at this section

NA No data available



Page 2/9

Horse/Jockey Name	Pretty Slick	
Final Rank	2	
Fastest Section Time (Section)	0:04.25 (Overall)	Ũ
Top Speed [km/h] (Section)	66.3 (800m)	RACING
Race State	Finished	QUEENSLAND



Page 3/9

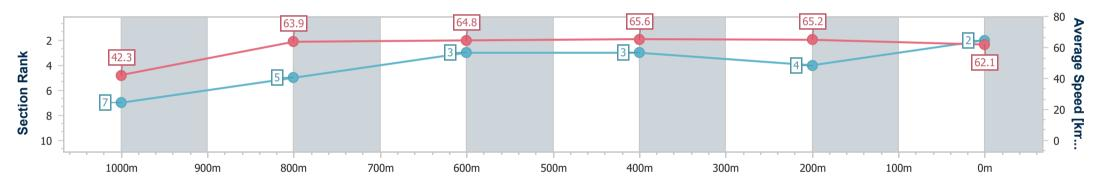
TRIPLESDATA

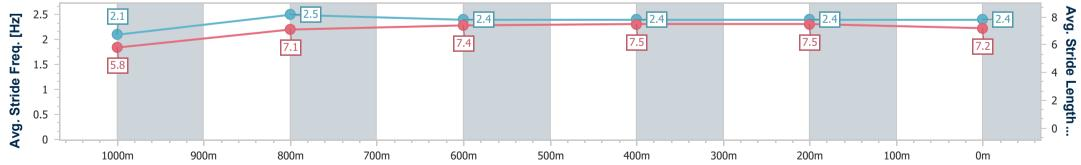
Track Rating: Soft 5, Weather: Fine, Rail Position: +2.5m Entire

data processed by

(1)

Section	Overall	1000m	800m	600m	400m	200m				
Section Times	1:00.13 [2] (0:04.25)	0:55.88 [7] (0:11.25)	0:44.63 [5] (0:11.01)	0:33.62 [3] (0:10.99)	0:22.63 [3] (0:11.04)	0:11.59 [4] (0:11.59)				
Average Speed [km/h]	42.3	63.9	64.8	65.6	65.2	62.1				
Top Speed [km/h]	55.7	65.9	66.3	66.2	65.9	65.5				
Avg. Dist. to Rail [m]	6.7	1.7	0.8	0.6	1.3	2.5				
Avg. Stride Freq. [Hz]	2.1	2.5	2.4	2.4	2.4	2.4				
Avg. Stride Length [m]	5.8	7.1	7.4	7.5	7.5	7.2				





Report Created: Fri 12 July 2024 15:03 GMT+10

[] Ranking at each section and finish

-:--- No data available at this section

Horse/Jockey Name	Barney Rabble	
Final Rank	3	$\sim$
Fastest Section Time (Section)	0:04.19 (Overall)	Ũ
Top Speed [km/h] (Section)	66.9 (600m)	RACING
Race State	Finished	QUEENSLAND



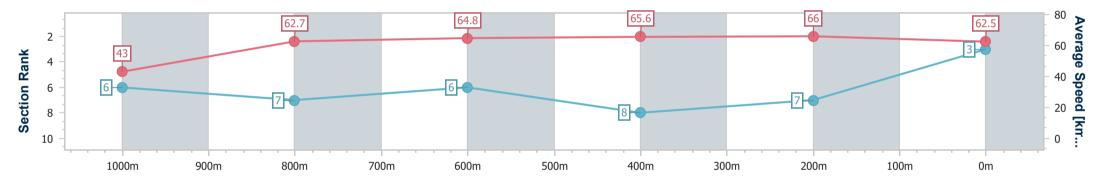
Page 4/9

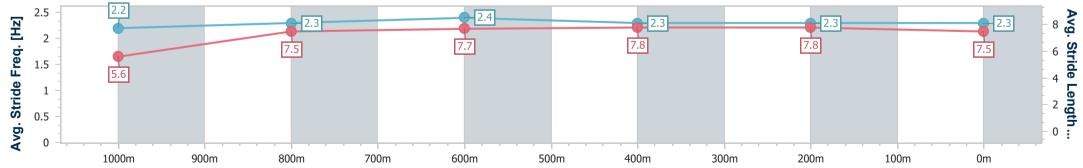
TRIPLESDATA

data processed by

Track Rating: Soft 5, Weather: Fine, Rail Position: +2.5m Entire

Section	Overall	1000m	800m	600m	400m	200m				
Section Times	1:00.28 [3] (0:04.19)	0:56.09 [6] (0:11.52)	0:44.57 [7] (0:11.13)	0:33.44 [6] (0:10.98)	0:22.46 [8] (0:10.92)	0:11.54 [7] (0:11.54)				
Average Speed [km/h]	43.0	62.7	64.8	65.6	66.0	62.5				
Top Speed [km/h]	54.4	66.0	66.6	66.9	66.7	66.3				
Avg. Dist. to Rail [m]	7.9	1.9	0.7	1.6	1.5	1.4				
Avg. Stride Freq. [Hz]	2.2	2.3	2.4	2.3	2.3	2.3				
Avg. Stride Length [m]	5.6	7.5	7.7	7.8	7.8	7.5				





Report Created: Fri 12 July 2024 15:03 GMT+10

[] Ranking at each section and finish

-:--- No data available at this section

Horse/Jockey Name	Vast Kama	
Final Rank	4	
Fastest Section Time (Section)	0:04.15 (Overall)	Ũ
Top Speed [km/h] (Section)	69.1 (600m)	RACING
Race State	Finished	QUEENSLAND



Page 5/9

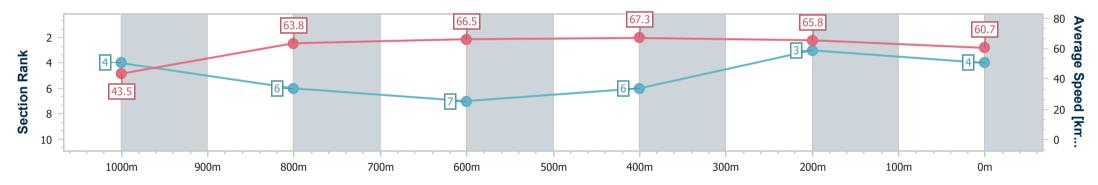
TRIPLESDATA

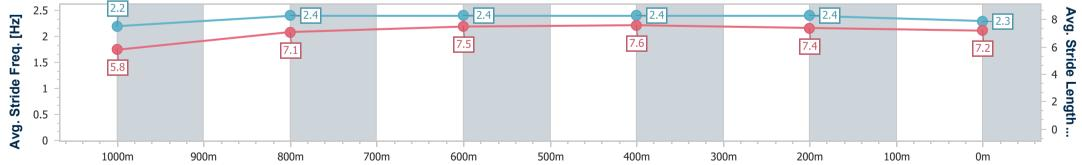
Track Rating: Soft 5, Weather: Fine, Rail Position: +2.5m Entire

data processed by

(1)

Section	Overall	1000m	800m	600m	400m	200m			
Section Times	1:00.40 [4] (0:04.15)	0:56.25 [4] (0:11.54)	0:44.71 [6] (0:11.18)	0:33.53 [7] (0:10.73)	0:22.80 [6] (0:10.93)	0:11.87 [3] (0:11.87)			
Average Speed [km/h]	43.5	63.8	66.5	67.3	65.8	60.7			
Top Speed [km/h]	54.3	68.7	68.6	69.1	68.0	64.3			
Avg. Dist. to Rail [m]	11.0	5.4	4.0	6.0	8.2	7.7			
Avg. Stride Freq. [Hz]	2.2	2.4	2.4	2.4	2.4	2.3			
Avg. Stride Length [m]	5.8	7.1	7.5	7.6	7.4	7.2			





Report Created: Fri 12 July 2024 15:03 GMT+10

[] Ranking at each section and finish

-:--- No data available at this section

Horse/Jockey Name	Mr Encore	
Final Rank	5	
Fastest Section Time (Section)	0:04.15 (Overall)	Ũ
Top Speed [km/h] (Section)	68.1 (400m)	RACING
Race State	Finished	QUEENSLAND



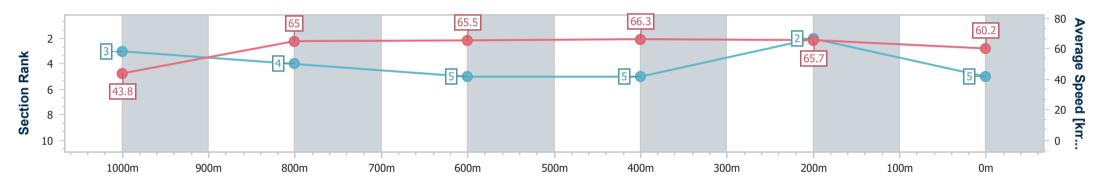
Page 6/9

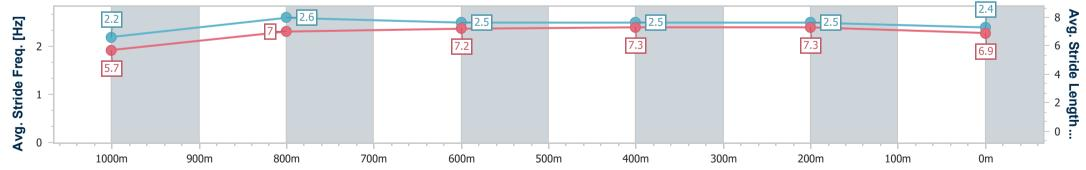
TRIPLESDATA

data processed by

Track Rating: Soft 5, Weather: Fine, Rail Position: +2.5m Entire

Section	Overall	1000m	800m	600m	400m	200m			
Section Times	1:00.49 [5] (0:04.15)	0:56.34 [3] (0:11.17)	0:45.17 [4] (0:11.34)	0:33.83 [5] (0:10.91)	0:22.92 [5] (0:10.96)	0:11.96 [2] (0:11.96)			
Average Speed [km/h]	43.8	65.0	65.5	66.3	65.7	60.2			
Top Speed [km/h]	56.3	66.5	66.8	67.9	68.1	63.6			
Avg. Dist. to Rail [m]	9.2	3.0	3.9	5.9	5.8	7.2			
Avg. Stride Freq. [Hz]	2.2	2.6	2.5	2.5	2.5	2.4			
Avg. Stride Length [m]	5.7	7.0	7.2	7.3	7.3	6.9			





Report Created: Fri 12 July 2024 15:03 GMT+10

[] Ranking at each section and finish

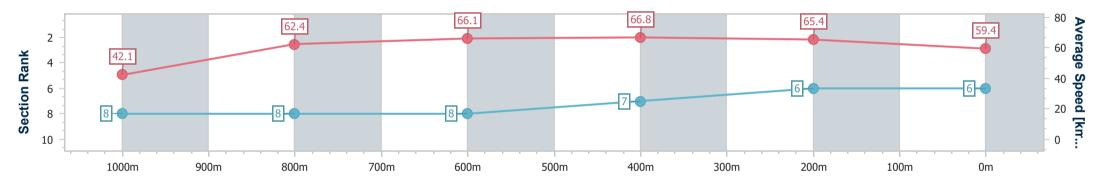
-:--- No data available at this section

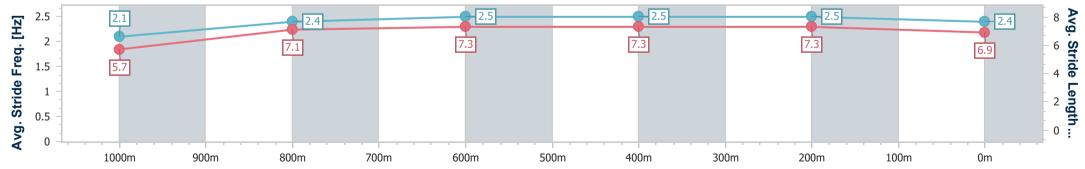
Horse/Jockey Name	Super Fast	
Final Rank	6	
Fastest Section Time (Section)	0:04.29 (Overall)	Ũ
Top Speed [km/h] (Section)	67.9 (600m)	RACING
Race State	Finished	QUEENSLAND



Track Rating: Soft 5, Weather: Fine, Rail Position: +2.5m Entire

Section	Overall	1000m	800m	600m	400m	200m				
Section Times	1:00.82 [6] (0:04.29)	0:56.53 [8] (0:11.61)	0:44.92 [8] (0:10.98)	0:33.94 [8] (0:10.80)	0:23.14 [7] (0:11.02)	0:12.12 [6] (0:12.12)				
Average Speed [km/h]	42.1	62.4	66.1	66.8	65.4	59.4				
Top Speed [km/h]	55.7	67.6	67.8	67.9	67.3	62.6				
Avg. Dist. to Rail [m]	10.2	3.0	1.2	4.2	5.2	7.1				
Avg. Stride Freq. [Hz]	2.1	2.4	2.5	2.5	2.5	2.4				
Avg. Stride Length [m]	5.7	7.1	7.3	7.3	7.3	6.9				





Report Created: Fri 12 July 2024 15:03 GMT+10

[] Ranking at each section and finish

-:--- No data available at this section

NA No data available



Page 7/9

Horse/Jockey Name	Mr Tangles	
Final Rank	7	
Fastest Section Time (Section)	0:04.17 (Overall)	Ũ
Top Speed [km/h] (Section)	67.4 (800m)	RACING
Race State	Finished	QUEENSLAND

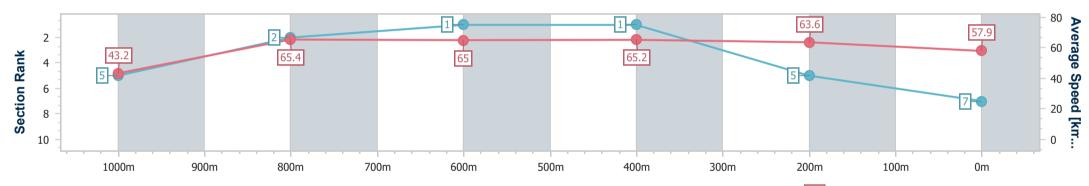


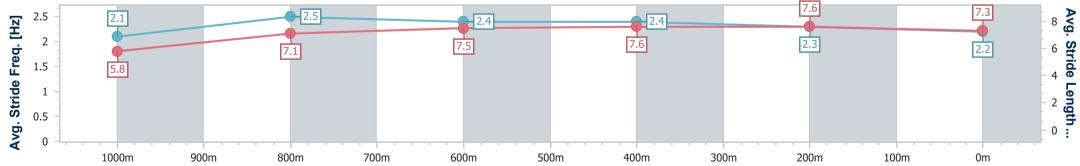
Page 8/9

data processed by

Track Rating: Soft 5, Weather: Fine, Rail Position: +2.5m Entire

Section	Overall	1000m	800m	600m	400m	200m				
Section Times	1:01.06 [7] (0:04.17)	0:56.89 [5] (0:11.02)	0:45.87 [2] (0:11.05)	0:34.82 [1] (0:11.07)	0:23.75 [1] (0:11.33)	0:12.42 [5] (0:12.42)				
Average Speed [km/h]	43.2	65.4	65.0	65.2	63.6	57.9				
Top Speed [km/h]	58.2	67.3	67.4	66.2	64.9	62.0				
Avg. Dist. to Rail [m]	3.6	0.6	0.7	2.3	3.1	4.0				
Avg. Stride Freq. [Hz]	2.1	2.5	2.4	2.4	2.3	2.2				
Avg. Stride Length [m]	5.8	7.1	7.5	7.6	7.6	7.3				





Report Created: Fri 12 July 2024 15:03 GMT+10

[] Ranking at each section and finish

-:--- No data available at this section

Horse/Jockey Name	Rubunkar	
Final Rank	8	
Fastest Section Time (Section)	0:04.02 (Overall)	Ũ
Top Speed [km/h] (Section)	67.3 (1000m)	RACING
Race State	Finished	QUEENSLAND



Page 9/9

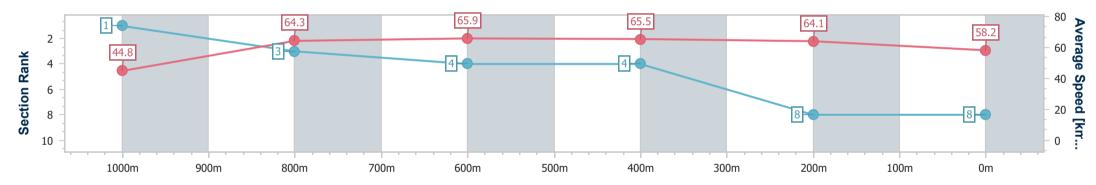
TRIPLESDATA

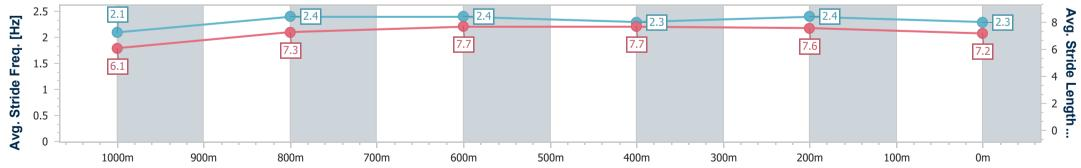
Track Rating: Soft 5, Weather: Fine, Rail Position: +2.5m Entire

data processed by

(1)

Section	Overall	1000m	800m	600m	400m	200m				
Section Times	1:01.12 [8] (0:04.02)	0:57.10 [1] (0:11.28)	0:45.82 [3] (0:11.21)	0:34.61 [4] (0:11.00)	0:23.61 [4] (0:11.25)	0:12.36 [8] (0:12.36)				
Average Speed [km/h]	44.8	64.3	65.9	65.5	64.1	58.2				
Top Speed [km/h]	56.9	67.3	66.7	66.4	65.3	62.1				
Avg. Dist. to Rail [m]	6.1	2.2	3.0	2.7	3.7	5.8				
Avg. Stride Freq. [Hz]	2.1	2.4	2.4	2.3	2.4	2.3				
Avg. Stride Length [m]	6.1	7.3	7.7	7.7	7.6	7.2				





Report Created: Fri 12 July 2024 15:03 GMT+10

[] Ranking at each section and finish

-:--- No data available at this section





### Track Rating: Soft 5, Weather: Fine, Rail Position: +2.5m Entire

Section Field		5				Overall 1:22.48 (0:12.81)	1200m 1:09.67 (0:11.06)	1000m 0:58.61 (0:11.61)	800m 0:47.00 (0:12.32)	600m 0:34.68 (0:11.67)	400m 0:23.01 (0:11.05)	Last 600m 0:34.68	
Rank	TAE	3 Horse/Jockey	Barrier	Top Speed [km/h]	Fastest Section								Distance Travelled [m]
1	2	TOP SPY	2	68.7	0:11.01	1:22.48 [1]	1:09.13 [8]	0:57.89 [7]	0:46.20 [6]	0:34.00 [7]	0:22.99 [2]	0:34.00	
		Justin Huxtable		600m	600m	(0:13.35)	(0:11.24)	(0:11.69)	(0:12.20)	(0:11.01)	(0:11.03)		
2	8	EL OF A SENORITA	11	65.8	0:11.19	1:22.93 [2]	1:10.08 [2]	0:58.89 [2]	0:47.17 [2]	0:35.00 [2]	0:23.41 [3]	0:35.00	-3
		Justin Stanley		1200m	1200m	(0:12.85)	(0:11.19)	(0:11.72)	(0:12.17)	(0:11.59)	(0:11.36)		
3	7	I PROMISE YOU	7	66.3	0:11.06	1:23.10 [3]	1:10.29 [1]	0:59.23 [1]	0:47.62 [1]	0:35.30 [1]	0:23.63 [1]	0:35.30	-5
		Samantha Collett		Overall	1200m	(0:12.81)	(0:11.06)	(0:11.61)	(0:12.32)	(0:11.67)	(0:11.36)		
4	5	GOLDEN ATHENA	3	66.2	0:11.23	1:23.11 [4]	1:10.10 [4]	0:58.87 [3]	0:47.02 [4]	0:34.82 [4]	0:23.41 [5]	0:34.82	-5
		Warwick Satherley		400m	1200m	(0:13.01)	(0:11.23)	(0:11.85)	(0:12.20)	(0:11.41)	(0:11.25)		
5	3	HARBELLE	6	66.1	0:11.26	1:23.27 [5]	1:09.80 [9]	0:58.54 [8]	0:46.93 [8]	0:34.85 [6]	0:23.55 [6]	0:34.85	-1
		Sean Cormack		600m	1200m	(0:13.47)	(0:11.26)	(0:11.61)	(0:12.08)	(0:11.30)	(0:11.33)		
6	11	UNIQUE ELLE	1	64.4	0:11.28	1:23.38 [6]	1:10.18 [6]	0:58.90 [5]	0:47.38 [3]	0:35.42 [3]	0:23.74 [4]	0:35.42	-9
		Dylan Bennett		1200m	1200m	(0:13.20)	(0:11.28)	(0:11.52)	(0:11.96)	(0:11.68)	(0:11.49)		
7	9	SHOWSUMGRIT	8	65.2	0:11.39	1:23.43 [7]	1:09.82 [11]	0:58.26 [11]	0:46.63 [11]	0:34.62 [12]	0:23.09 [12]	0:34.62	-1
		Jake Bayliss		1000m	400m	(0:13.61)	(0:11.56)	(0:11.63)	(0:12.01)	(0:11.53)	(0:11.39)		
8	4	I AM TAKINGTHELOT	9	65.1	0:11.32	1:23.69 [8]	1:10.68 [3]	0:59.36 [4]	0:47.56 [5]	0:35.29 [5]	0:23.84 [7]	0:35.29	-1
		Angela Jones		Overall	1200m	(0:13.01)	(0:11.32)	(0:11.80)	(0:12.27)	(0:11.45)	(0:11.44)		
9	1	VALLEY OF DREAMS	5	64.4	0:11.36	1:23.72 [9]	1:10.21 [10]	0:58.67 [10]	0:47.07 [10]	0:35.08 [10]	0:23.72 [8]	0:35.08	-6
		Ashley Butler		600m	600m	(0:13.51)	(0:11.54)	(0:11.60)	(0:11.99)	(0:11.36)	(0:11.47)		
10	6	MENARI MAGIC	4	64.1	0:11.47	1:23.76 [10]	1:10.46 [7]	0:58.98 [9]	0:47.26 [9]	0:35.13 [9]	0:23.61 [10]	0:35.13	-2
		Georgina Cartwright		Overall	400m	(0:13.30)	(0:11.48)	(0:11.72)	(0:12.13)	(0:11.52)	(0:11.47)		

Report Created: Fri 12 July 2024 16:10 GMT+10 (Note: Timing is based on position data)

- [] Ranking at each section and finish
- -:--- No data available at this section

NA No data available

SCN Saddle cloth number

**DNF** Did not finish

**DNT** Did not track



Page 1/16





### Track Rating: Soft 5, Weather: Fine, Rail Position: +2.5m Entire

Section Field						Overall 1:22.48 (0:12.81)	1200m 1:09.67 (0:11.06)	1000m 0:58.61 (0:11.61)	800m 0:47.00 (0:12.32)	600m 0:34.68 (0:11.67)	400m 0:23.01 (0:11.05)	Last 600m 0:34.68	
Rank	TAB	Horse/Jockey	Barrier	Top Speed [km/h]	Fastest Section								Distance Travelled [m]
11	12	ZURI ZURI	10	64.1	0:11.42	1:24.20 [11]	1:11.04 [5]	0:59.62 [6]	0:47.91 [7]	0:35.61 [8]	0:24.09 [9]	0:35.61	+1
		Chris McIver		600m	1200m	(0:13.16)	(0:11.42)	(0:11.71)	(0:12.30)	(0:11.52)	(0:11.57)		
12	10	LINDA'S MAGIC	12	65.3	0:11.40	1:24.47 [12]	1:10.41 [12]	0:59.01 [12]	0:47.52 [12]	0:35.72 [11]	0:24.20 [11]	0:35.72	-1
		Melea Castle		1200m	1200m	(0:14.06)	(0:11.40)	(0:11.49)	(0:11.80)	(0:11.52)	(0:11.86)		

Report Created: Fri 12 July 2024 16:10 GMT+10 (Note: Timing is based on position data)

- [] Ranking at each section and finish
- -:--- No data available at this section

NA No data available

SCNSaddle cloth numberDNFDid not finish

**DNT** Did not track



Page 2/16





### Track Rating: Soft 5, Weather: Fine, Rail Position: +2.5m Entire

Sectio Field		S				200m 0:11.96 (0:11.96)			Last 600m 0:34.68	
Rank	TA	B Horse/Jockey	Barrier	Top Speed [km/h]	Fastest Section		Margin			Distance Travelled [m]
1	2	TOP SPY	2	68.7	0:11.01	0:11.96 [1]	1:22.48		0:34.00	
		Justin Huxtable		600m	600m	(0:11.96)				
2	8	EL OF A SENORITA	11	65.8	0:11.19	0:12.05 [3]	2.66L		0:35.00	-3
		Justin Stanley		1200m	1200m	(0:12.05)				
3	7	I PROMISE YOU	7	66.3	0:11.06	0:12.27 [2]	3.7L		0:35.30	-5
		Samantha Collett		Overall	1200m	(0:12.27)				
4	5	GOLDEN ATHENA	3	66.2	0:11.23	0:12.16 [4]	3.75L		0:34.82	-5
		Warwick Satherley		400m	1200m	(0:12.16)				
5	3	HARBELLE	6	66.1	0:11.26	0:12.22 [5]	4.68L		0:34.85	-1
		Sean Cormack		600m	1200m	(0:12.22)				
6	11	UNIQUE ELLE	1	64.4	0:11.28	0:12.25 [6]	5.32L		0:35.42	-9
		Dylan Bennett		1200m	1200m	(0:12.25)				
7	9	SHOWSUMGRIT	8	65.2	0:11.39	0:11.70 [11]	5.59L		0:34.62	-1
		Jake Bayliss		1000m	400m	(0:11.70)				
8	4	I AM TAKINGTHELOT	9	65.1	0:11.32	0:12.40 [7]	7.15L		0:35.29	-1
		Angela Jones		Overall	1200m	(0:12.40)				
9	1	VALLEY OF DREAMS	5	64.4	0:11.36	0:12.25 [8]	7.32L		0:35.08	-6
		Ashley Butler		600m	600m	(0:12.25)				
10	6	MENARI MAGIC	4	64.1	0:11.47	0:12.14 [9]	7.57L		0:35.13	-2
		Georgina Cartwright		Overall	400m	(0:12.14)				

Report Created: Fri 12 July 2024 16:10 GMT+10 (Note: Timing is based on position data)

- [] Ranking at each section and finish
- -:--- No data available at this section

NA No data available

SCN Saddle cloth number DNF Did not finish

NF Did not linis

DNT Did not track



Page 3/16





### Track Rating: Soft 5, Weather: Fine, Rail Position: +2.5m Entire

Section Field Times				200m 0:11.96 (0:11.96)		Last 600 0:34.68			
Rank	TAB	Horse/Jockey	Barrier	Top Speed [km/h]	Fastest Section		Margin		Distance Travelled [m]
11	12	ZURI ZURI	10	64.1	0:11.42	0:12.52 [10]	10.16L	0:35.61	+1
		Chris McIver		600m	1200m	(0:12.52)			
12	10	LINDA'S MAGIC	12	65.3	0:11.40	0:12.34 [12]	11.72L	0:35.72	-1
		Melea Castle		1200m	1200m	(0:12.34)			

Report Created: Fri 12 July 2024 16:10 GMT+10 (Note: Timing is based on position data)

- [] Ranking at each section and finish
- -:--- No data available at this section

NA No data available

SCNSaddle cloth numberDNFDid not finish

**DNT** Did not track



Page 4/16

Horse/Jockey Name	Тор Ѕру	
Final Rank	1	
Fastest Section Time (Section)	0:11.01 (600m)	Ũ
Top Speed [km/h] (Section)	68.7 (600m)	RACING
Race State	Finished	QUEENSLAND

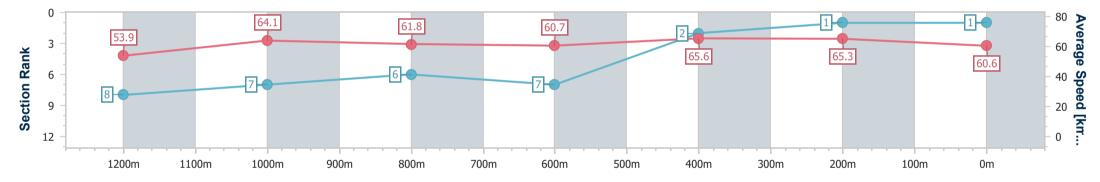


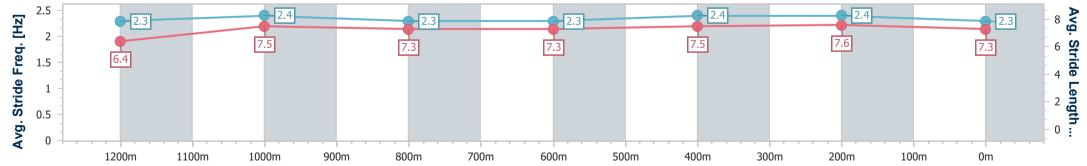
Page 5/16

Track Rating: Soft 5, Weather: Fine, Rail Position: +2.5m Entire

data processed by

Section	Overall	1200m	1000m	800m	600m	400m	200m
Section Times	1:22.48 [1] (0:13.35)	1:09.13 [8] (0:11.24)	0:57.89 [7] (0:11.69)	0:46.20 [6] (0:12.20)	0:34.00 [7] (0:11.01)	0:22.99 [2] (0:11.03)	0:11.96 [1] (0:11.96)
Average Speed [km/h]	53.9	64.1	61.8	60.7	65.6	65.3	60.6
Top Speed [km/h]	64.4	65.3	63.6	63.3	68.7	67.3	63.4
Avg. Dist. to Rail [m]	0.7	0.5	0.5	3.8	5.2	5.4	4.1
Avg. Stride Freq. [Hz]	2.3	2.4	2.3	2.3	2.4	2.4	2.3
Avg. Stride Length [m]	6.4	7.5	7.3	7.3	7.5	7.6	7.3





Report Created: Fri 12 July 2024 16:10 GMT+10

[] Ranking at each section and finish

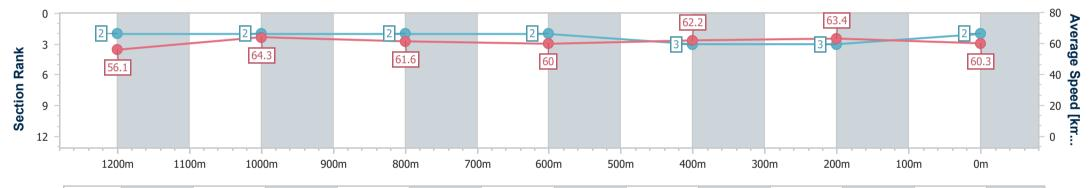
-:--- No data available at this section

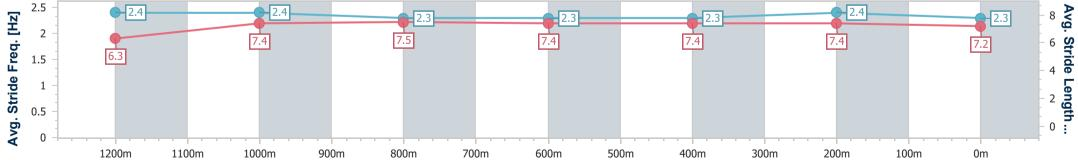
Horse/Jockey Name	El Of A Senorita	
Final Rank	2	
Fastest Section Time (Section)	0:11.19 (1200m)	Ũ
Top Speed [km/h] (Section)	65.8 (1200m)	RACING
Race State	Finished	QUEENSLAND



Track Rating: Soft 5, Weather: Fine, Rail Position: +2.5m Entire

Section	Overall	1200m	1000m	800m	600m	400m	200m			
Section Times	1:22.93 [2] (0:12.85)	1:10.08 [2] (0:11.19)	0:58.89 [2] (0:11.72)	0:47.17 [2] (0:12.17)	0:35.00 [2] (0:11.59)	0:23.41 [3] (0:11.36)	0:12.05 [3] (0:12.05)			
Average Speed [km/h]	56.1	64.3	61.6	60.0	62.2	63.4	60.3			
Top Speed [km/h]	65.4	65.8	63.0	60.7	65.7	65.7	62.4			
Avg. Dist. to Rail [m]	7.3	0.8	0.5	1.7	2.8	2.9	3.9			
Avg. Stride Freq. [Hz]	2.4	2.4	2.3	2.3	2.3	2.4	2.3			
Avg. Stride Length [m]	6.3	7.4	7.5	7.4	7.4	7.4	7.2			





Report Created: Fri 12 July 2024 16:10 GMT+10

[] Ranking at each section and finish

-:--- No data available at this section

NA No data available

Page 6/16

Horse/Jockey Name	I Promise You	
Final Rank	3	
Fastest Section Time (Section)	0:11.06 (1200m)	Ũ
Top Speed [km/h] (Section)	66.3 (Overall)	RACING
Race State	Finished	QUEENSLAND

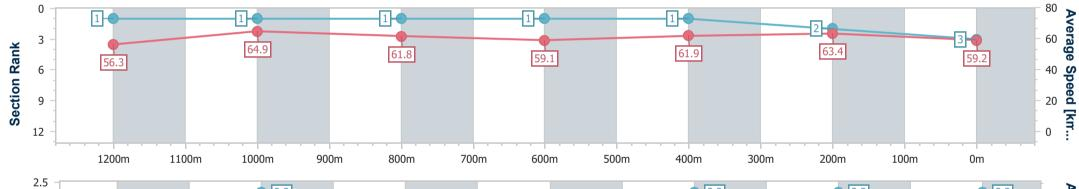


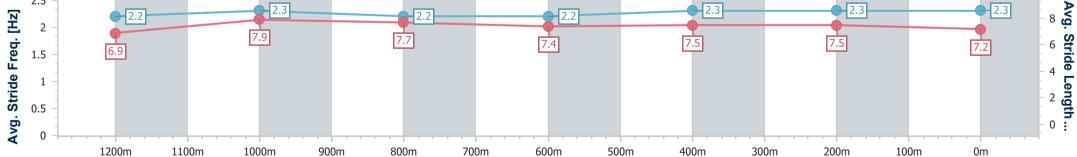
Page 7/16

Track Rating: Soft 5, Weather: Fine, Rail Position: +2.5m Entire

data processed by

Section	Overall	1200m	1000m	800m	600m	400m	200m
Section Times	1:23.10 [3] (0:12.81)	1:10.29 [1] (0:11.06)	0:59.23 [1] (0:11.61)	0:47.62 [1] (0:12.32)	0:35.30 [1] (0:11.67)	0:23.63 [1] (0:11.36)	0:12.27 [2] (0:12.27)
Average Speed [km/h]	56.3	64.9	61.8	59.1	61.9	63.4	59.2
Top Speed [km/h]	66.3	66.1	64.3	59.9	63.8	64.3	62.1
Avg. Dist. to Rail [m]	3.4	1.6	0.9	1.7	2.7	2.1	1.9
Avg. Stride Freq. [Hz]	2.2	2.3	2.2	2.2	2.3	2.3	2.3
Avg. Stride Length [m]	6.9	7.9	7.7	7.4	7.5	7.5	7.2





Report Created: Fri 12 July 2024 16:10 GMT+10

[] Ranking at each section and finish

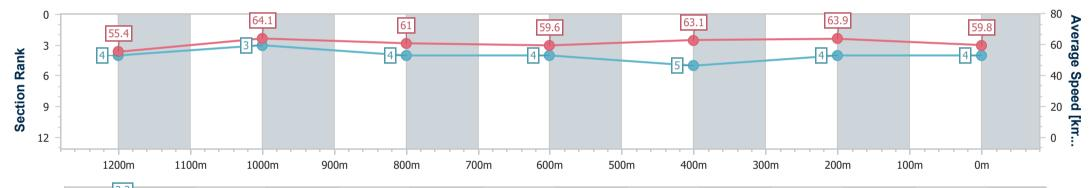
-:--- No data available at this section

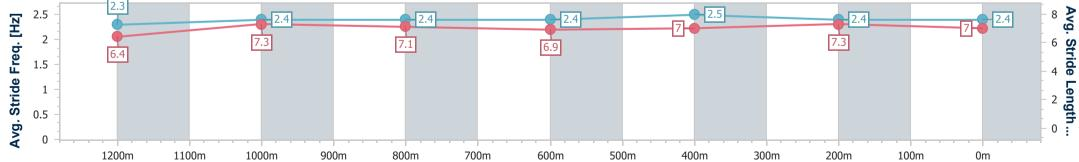
Horse/Jockey Name	Golden Athena	
Final Rank	4	
Fastest Section Time (Section)	0:11.23 (1200m)	Ú
Top Speed [km/h] (Section)	66.2 (400m)	RACING
Race State	Finished	QUEENSLAND



Track Rating: Soft 5, Weather: Fine, Rail Position: +2.5m Entire

Section	Overall	1200m	1000m	800m	600m	400m	200m
Section Times	1:23.11 [4] (0:13.01)	1:10.10 [4] (0:11.23)	0:58.87 [3] (0:11.85)	0:47.02 [4] (0:12.20)	0:34.82 [4] (0:11.41)	0:23.41 [5] (0:11.25)	0:12.16 [4] (0:12.16)
Average Speed [km/h]	55.4	64.1	61.0	59.6	63.1	63.9	59.8
Top Speed [km/h]	64.9	64.9	63.5	61.2	65.2	66.2	62.8
Avg. Dist. to Rail [m]	1.0	0.7	0.8	1.2	2.3	3.3	3.8
Avg. Stride Freq. [Hz]	2.3	2.4	2.4	2.4	2.5	2.4	2.4
Avg. Stride Length [m]	6.4	7.3	7.1	6.9	7.0	7.3	7.0





Report Created: Fri 12 July 2024 16:10 GMT+10

[] Ranking at each section and finish

-:--- No data available at this section

NA No data available

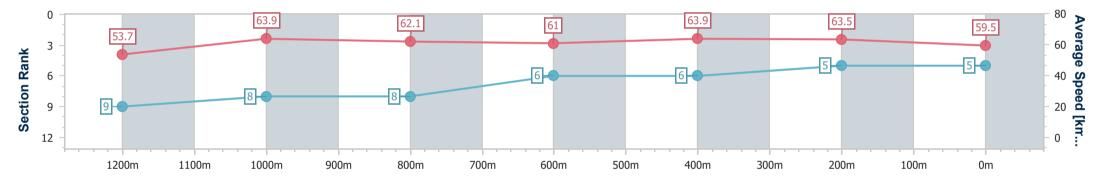
Page 8/16

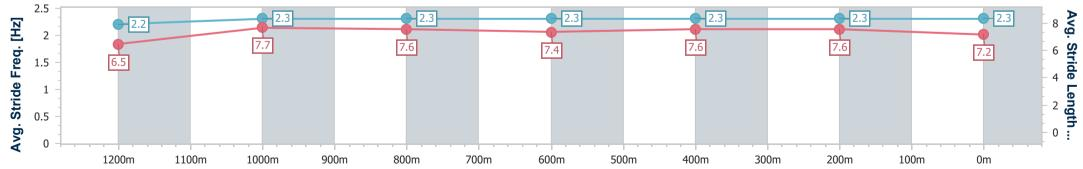
Horse/Jockey Name	Harbelle	
Final Rank	5	
Fastest Section Time (Section)	0:11.26 (1200m)	Ũ
Top Speed [km/h] (Section)	66.1 (600m)	RACING
Race State	Finished	QUEENSLAND



Track Rating: Soft 5, Weather: Fine, Rail Position: +2.5m Entire

Section	Overall	1200m	1000m	800m	600m	400m	200m
Section Times	1:23.27 [5] (0:13.47)	1:09.80 [9] (0:11.26)	0:58.54 [8] (0:11.61)	0:46.93 [8] (0:12.08)	0:34.85 [6] (0:11.30)	0:23.55 [6] (0:11.33)	0:12.22 [5] (0:12.22)
Average Speed [km/h]	53.7	63.9	62.1	61.0	63.9	63.5	59.5
Top Speed [km/h]	63.6	64.5	64.3	62.1	66.1	65.3	61.5
Avg. Dist. to Rail [m]	2.7	0.4	0.5	3.0	4.5	4.9	6.4
Avg. Stride Freq. [Hz]	2.2	2.3	2.3	2.3	2.3	2.3	2.3
Avg. Stride Length [m]	6.5	7.7	7.6	7.4	7.6	7.6	7.2





Report Created: Fri 12 July 2024 16:10 GMT+10

[] Ranking at each section and finish

-:--- No data available at this section

NA No data available

Page 9/16

Horse/Jockey Name	Unique Elle	
Final Rank	6	
Fastest Section Time (Section)	0:11.28 (1200m)	Ũ
Top Speed [km/h] (Section)	64.4 (1200m)	RACING
Race State	Finished	QUEENSLAND

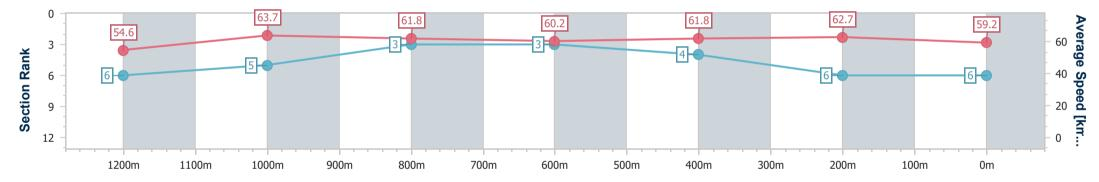


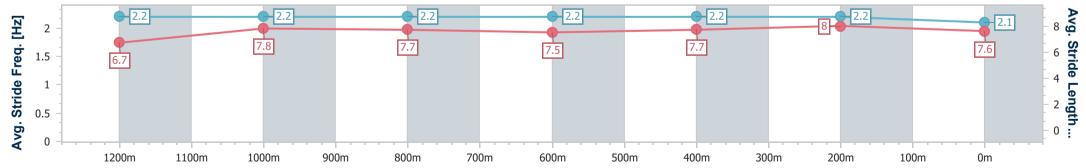
Page 10/16

Track Rating: Soft 5, Weather: Fine, Rail Position: +2.5m Entire

data processed by

Section	Overall	1200m	1000m	800m	600m	400m	200m
Section Times	1:23.38 [6] (0:13.20)	1:10.18 [6] (0:11.28)	0:58.90 [5] (0:11.52)	0:47.38 [3] (0:11.96)	0:35.42 [3] (0:11.68)	0:23.74 [4] (0:11.49)	0:12.25 [6] (0:12.25)
Average Speed [km/h]	54.6	63.7	61.8	60.2	61.8	62.7	59.2
Top Speed [km/h]	64.1	64.4	63.5	62.1	63.0	63.8	61.1
Avg. Dist. to Rail [m]	1.3	2.3	1.9	1.0	2.4	4.4	5.1
Avg. Stride Freq. [Hz]	2.2	2.2	2.2	2.2	2.2	2.2	2.1
Avg. Stride Length [m]	6.7	7.8	7.7	7.5	7.7	8.0	7.6





Report Created: Fri 12 July 2024 16:10 GMT+10

[] Ranking at each section and finish

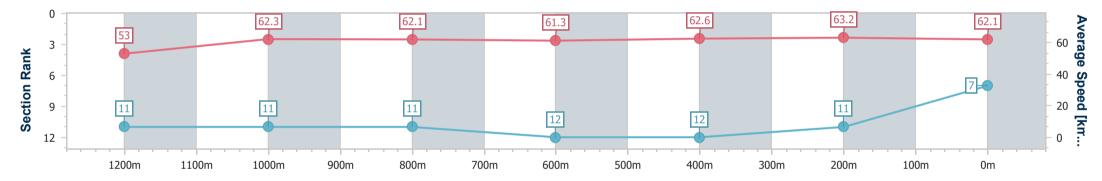
-:--- No data available at this section

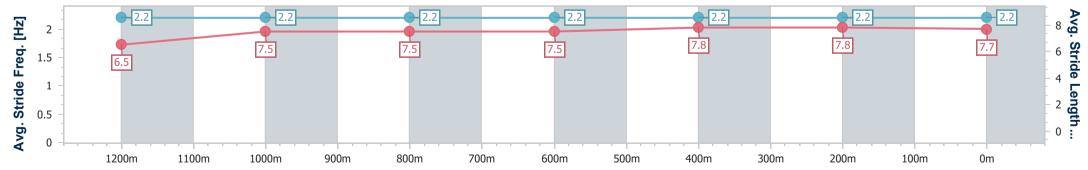
Horse/Jockey Name	Showsumgrit	
Final Rank	7	
Fastest Section Time (Section)	0:11.39 (400m)	Ũ
Top Speed [km/h] (Section)	65.2 (1000m)	RACING
Race State	Finished	QUEENSLAND



Track Rating: Soft 5, Weather: Fine, Rail Position: +2.5m Entire

Section	Overall	1200m	1000m	800m	600m	400m	200m
Section Times	1:23.43 [7] (0:13.61)	1:09.82 [11] (0:11.56)	0:58.26 [11] (0:11.63)	0:46.63 [11] (0:12.01)	0:34.62 [12] (0:11.53)	0:23.09 [12] (0:11.39)	0:11.70 [11] (0:11.70)
Average Speed [km/h]	53.0	62.3	62.1	61.3	62.6	63.2	62.1
Top Speed [km/h]	63.3	63.8	65.2	62.5	64.2	64.3	63.3
Avg. Dist. to Rail [m]	4.7	1.5	0.8	2.6	6.3	8.9	10.5
Avg. Stride Freq. [Hz]	2.2	2.2	2.2	2.2	2.2	2.2	2.2
Avg. Stride Length [m]	6.5	7.5	7.5	7.5	7.8	7.8	7.7





Report Created: Fri 12 July 2024 16:10 GMT+10

[] Ranking at each section and finish

-:--- No data available at this section

NA No data available

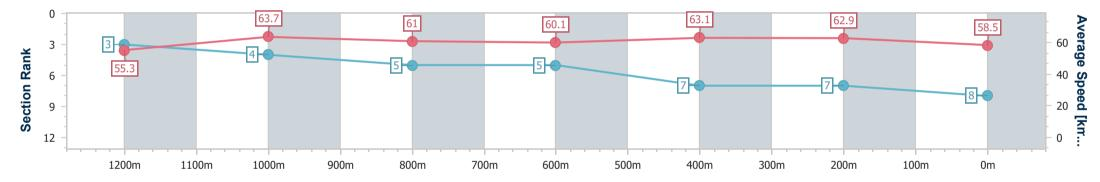
Page 11/16

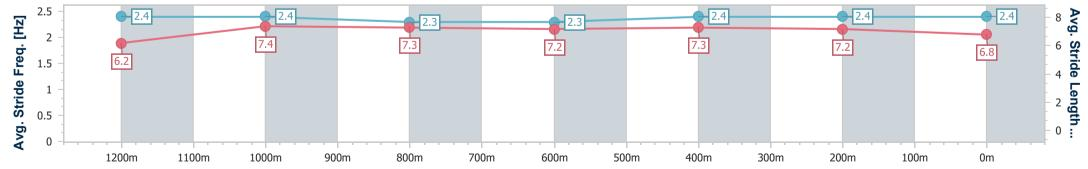
Horse/Jockey Name	I Am Takingthelot	
Final Rank	8	
Fastest Section Time (Section)	0:11.32 (1200m)	Ũ
Top Speed [km/h] (Section)	65.1 (Overall)	RACING
Race State	Finished	QUEENSLAND



Track Rating: Soft 5, Weather: Fine, Rail Position: +2.5m Entire

Section	Overall	1200m	1000m	800m	600m	400m	200m
Section Times	1:23.69 [8] (0:13.01)	1:10.68 [3] (0:11.32)	0:59.36 [4] (0:11.80)	0:47.56 [5] (0:12.27)	0:35.29 [5] (0:11.45)	0:23.84 [7] (0:11.44)	0:12.40 [7] (0:12.40)
Average Speed [km/h]	55.3	63.7	61.0	60.1	63.1	62.9	58.5
Top Speed [km/h]	65.1	64.5	62.5	61.6	64.7	64.6	61.4
Avg. Dist. to Rail [m]	5.3	0.7	0.7	2.9	6.3	7.6	8.4
Avg. Stride Freq. [Hz]	2.4	2.4	2.3	2.3	2.4	2.4	2.4
Avg. Stride Length [m]	6.2	7.4	7.3	7.2	7.3	7.2	6.8





Report Created: Fri 12 July 2024 16:10 GMT+10

[] Ranking at each section and finish

-:--- No data available at this section

NA No data available

Page 12/16

Horse/Jockey Name	Valley Of Dreams	
Final Rank	9	
Fastest Section Time (Section)	0:11.36 (600m)	Ũ
Top Speed [km/h] (Section)	64.4 (600m)	RACING
Race State	Finished	QUEENSLAND

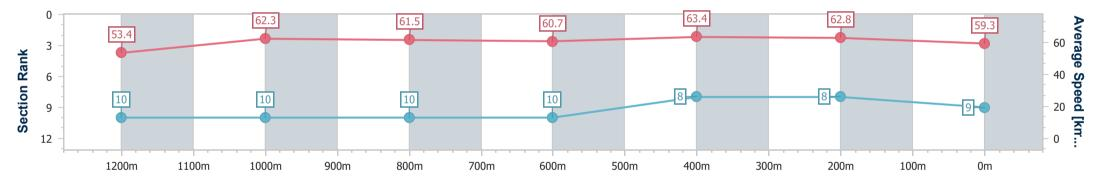


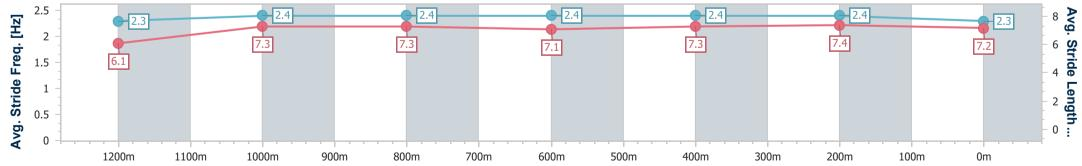
Page 13/16

data processed by

Track Rating: Soft 5, Weather: Fine, Rail Position: +2.5m Entire

Section	Overall	1200m	1000m	800m	600m	400m	200m
Section Times	1:23.72 [9] (0:13.51)	1:10.21 [10] (0:11.54)	0:58.67 [10] (0:11.60)	0:47.07 [10] (0:11.99)	0:35.08 [10] (0:11.36)	0:23.72 [8] (0:11.47)	0:12.25 [8] (0:12.25)
Average Speed [km/h]	53.4	62.3	61.5	60.7	63.4	62.8	59.3
Top Speed [km/h]	63.1	63.0	63.3	61.7	64.4	63.8	61.4
Avg. Dist. to Rail [m]	2.6	0.7	1.5	1.4	4.3	5.1	6.1
Avg. Stride Freq. [Hz]	2.3	2.4	2.4	2.4	2.4	2.4	2.3
Avg. Stride Length [m]	6.1	7.3	7.3	7.1	7.3	7.4	7.2





Report Created: Fri 12 July 2024 16:10 GMT+10

[] Ranking at each section and finish

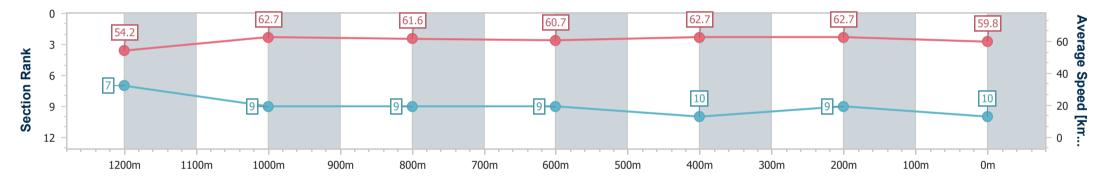
-:--- No data available at this section

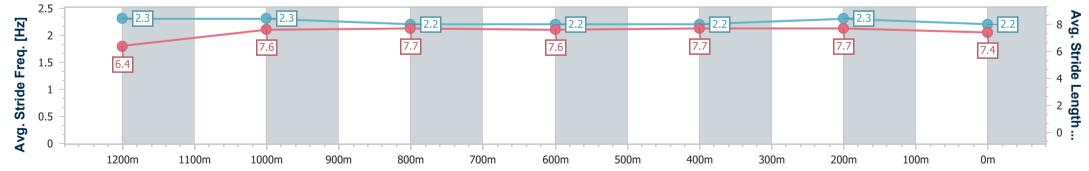
Horse/Jockey Name	Menari Magic	
Final Rank	10	
Fastest Section Time (Section)	0:11.47 (400m)	Ũ
Top Speed [km/h] (Section)	64.1 (Overall)	RACING
Race State	Finished	QUEENSLAND



Track Rating: Soft 5, Weather: Fine, Rail Position: +2.5m Entire

Section	Overall	1200m	1000m	800m	600m	400m	200m
Section Times	1:23.76 [10] (0:13.30)	1:10.46 [7] (0:11.48)	0:58.98 [9] (0:11.72)	0:47.26 [9] (0:12.13)	0:35.13 [9] (0:11.52)	0:23.61 [10] (0:11.47)	0:12.14 [9] (0:12.14)
Average Speed [km/h]	54.2	62.7	61.6	60.7	62.7	62.7	59.8
Top Speed [km/h]	64.1	63.7	63.8	62.2	63.7	63.9	61.7
Avg. Dist. to Rail [m]	2.3	0.4	0.6	2.7	5.3	6.3	7.0
Avg. Stride Freq. [Hz]	2.3	2.3	2.2	2.2	2.2	2.3	2.2
Avg. Stride Length [m]	6.4	7.6	7.7	7.6	7.7	7.7	7.4





Report Created: Fri 12 July 2024 16:10 GMT+10

[] Ranking at each section and finish

-:--- No data available at this section

NA No data available

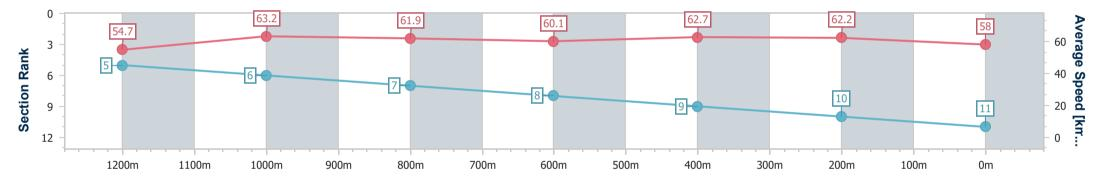
Page 14/16

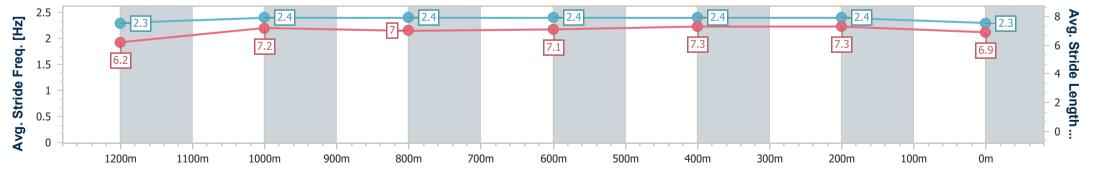
Horse/Jockey Name	Zuri Zuri	
Final Rank	11	
Fastest Section Time (Section)	0:11.42 (1200m)	Ũ
Top Speed [km/h] (Section)	64.1 (600m)	RACING
Race State	Finished	QUEENSLAND



Track Rating: Soft 5, Weather: Fine, Rail Position: +2.5m Entire

Section		Overall	1200m	1000m	800m	600m	400m	200m			
Section Tin	nes	1:24.20 [11] (0:13.16)	1:11.04 [5] (0:11.42)	0:59.62 [6] (0:11.71)	0:47.91 [7] (0:12.30)	0:35.61 [8] (0:11.52)	0:24.09 [9] (0:11.57)	0:12.52 [10] (0:12.52)			
Average Speed	l [km/h]	54.7	63.2	61.9	60.1	62.7	62.2	58.0			
Top Speed [k	(m/h]	63.5	63.5	63.6	61.1	64.1	63.8	60.8			
Avg. Dist. to R	ail [m]	6.0	1.5	1.2	3.4	5.6	7.2	8.7			
Avg. Stride Fre	eq. [Hz]	2.3	2.4	2.4	2.4	2.4	2.4	2.3			
Avg. Stride Len	gth [m]	6.2	7.2	7.0	7.1	7.3	7.3	6.9			





Report Created: Fri 12 July 2024 16:10 GMT+10

[] Ranking at each section and finish

-:--- No data available at this section

NA No data available

Page 15/16

Horse/Jockey Name	Linda's Magic	
Final Rank	12	
Fastest Section Time (Section)	0:11.40 (1200m)	Ũ
Top Speed [km/h] (Section)	65.3 (1200m)	RACING
Race State	Finished	QUEENSLAND

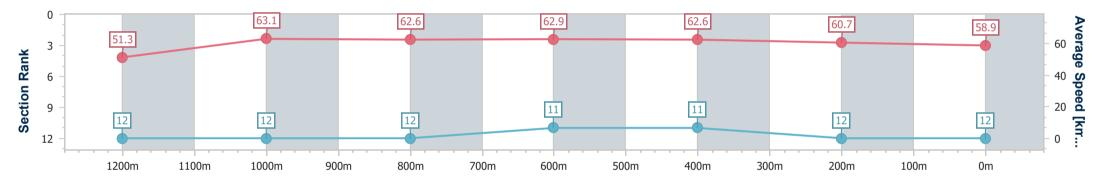


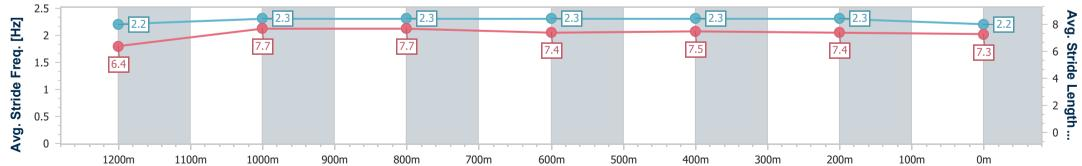
Page 16/16

data processed by

Track Rating: Soft 5, Weather: Fine, Rail Position: +2.5m Entire

Section	Overall	1200m	1000m	800m	600m	400m	200m
Section Times	1:24.47 [12] (0:14.06)	1:10.41 [12] (0:11.40)	0:59.01 [12] (0:11.49)	0:47.52 [12] (0:11.80)	0:35.72 [11] (0:11.52)	0:24.20 [11] (0:11.86)	0:12.34 [12] (0:12.34)
Average Speed [km/h]	51.3	63.1	62.6	62.9	62.6	60.7	58.9
Top Speed [km/h]	65.2	65.3	63.5	63.5	63.5	62.4	60.0
Avg. Dist. to Rail [m]	5.5	0.3	0.7	3.7	7.0	9.0	8.6
Avg. Stride Freq. [Hz]	2.2	2.3	2.3	2.3	2.3	2.3	2.2
Avg. Stride Length [m]	6.4	7.7	7.7	7.4	7.5	7.4	7.3





Report Created: Fri 12 July 2024 16:10 GMT+10

[] Ranking at each section and finish

-:--- No data available at this section



### **Race 8: ONE SYNDICATIONS ROCKHAMPTON NEWMARKET - 1300m**

12 July 2024 - 16:06



### Track Rating: Soft 5, Weather: Fine, Rail Position: +2.5m Entire

Sectio Field		5				Overall 1:15.96 (0:07.54)	1200m 1:08.42 (0:10.65)	1000m 0:57.77 (0:10.90)	800m 0:46.87 (0:11.85)	600m 0:35.02 (0:11.50)	400m 0:23.52 (0:11.38)	Last 600m 0:35.02	
Rank	TAE	3 Horse/Jockey	Barrier	Top Speed [km/h]	Fastest Section								Distance Travelled [m]
1	9	HONKYTONK DIVA	5	67.6	0:07.78	1:15.96 [1]	1:08.18 [8]	0:57.21 [9]	0:46.14 [9]	0:34.37 [8]	0:23.25 [5]	0:34.37	
		Justin Stanley		1000m	Overall	(0:07.78)	(0:10.97)	(0:11.07)	(0:11.77)	(0:11.12)	(0:11.26)		
2	14	SIR WARWICK	2	67.6	0:07.64	1:16.00 [2]	1:08.36 [2]	0:57.59 [4]	0:46.64 [4]	0:34.81 [3]	0:23.36 [4]	0:34.81	-2
		Jake Bayliss		1200m	Overall	(0:07.64)	(0:10.77)	(0:10.95)	(0:11.83)	(0:11.45)	(0:11.18)		
3	1	BONAPARTE	4	67.5	0:07.75	1:16.01 [3]	1:08.26 [7]	0:57.41 [7]	0:46.37 [6]	0:34.55 [6]	0:23.22 [7]	0:34.55	-1
		Cody Collis		1200m	Overall	(0:07.75)	(0:10.85)	(0:11.04)	(0:11.82)	(0:11.33)	(0:11.37)		
4	2	EF TROOP	3	67.5	0:08.08	1:16.12 [4]	1:08.04 [14]	0:57.11 [12]	0:46.10 [11]	0:34.39 [10]	0:23.21 [11]	0:34.39	+3
		Robbie Dolan		1000m	Overall	(0:08.08)	(0:10.93)	(0:11.01)	(0:11.71)	(0:11.18)	(0:11.25)		
5	3	TIGER LEGEND	13	67.9	0:08.04	1:16.14 [5]	1:08.10 [13]	0:56.90 [14]	0:45.94 [15]	0:34.18 [15]	0:23.10 [13]	0:34.18	+7
		Ron Stewart		1000m	Overall	(0:08.04)	(0:11.20)	(0:10.96)	(0:11.76)	(0:11.08)	(0:11.07)		
6	5	CONSTANT FLIGHT	7	68.5	0:07.69	1:16.17 [6]	1:08.48 [5]	0:57.73 [6]	0:46.67 [5]	0:34.96 [4]	0:23.59 [3]	0:34.96	+2
		Georgina Cartwright		1200m	Overall	(0:07.69)	(0:10.75)	(0:11.06)	(0:11.71)	(0:11.37)	(0:11.40)		
7	16	SUCH A WHIT	1	67.1	0:07.91	1:16.39 [7]	1:08.48 [11]	0:57.33 [13]	0:46.35 [12]	0:34.76 [9]	0:23.39 [12]	0:34.76	-5
		Tahlia Fenlon		1000m	Overall	(0:07.91)	(0:11.15)	(0:10.98)	(0:11.59)	(0:11.37)	(0:11.41)		
8	13	MOMACK	12	69.1	0:07.72	1:16.77 [8]	1:09.05 [6]	0:58.43 [3]	0:47.55 [2]	0:35.83 [1]	0:24.33 [1]	0:35.83	-3
		Brendon Newport		1200m	Overall	(0:07.72)	(0:10.62)	(0:10.88)	(0:11.72)	(0:11.50)	(0:11.75)		
9	12	MAGIC IN ME	6	68.5	0:07.54	1:16.92 [9]	1:09.38 [1]	0:58.73 [1]	0:47.83 [1]	0:35.95 [2]	0:24.38 [2]	0:35.95	-2
		Jackson Murphy		1200m	Overall	(0:07.54)	(0:10.65)	(0:10.90)	(0:11.88)	(0:11.57)	(0:11.71)		
10	7	ROCKRIBBED	15	69.3	0:07.65	1:16.93 [10]	1:09.28 [3]	0:58.50 [5]	0:47.25 [7]	0:35.42 [7]	0:24.21 [6]	0:35.42	+3
		Angela Jones		1200m	Overall	(0:07.65)	(0:10.78)	(0:11.25)	(0:11.83)	(0:11.21)	(0:11.47)		

#### Scratched: Mr Maestro (#4)

Report Created: Fri 12 July 2024 17:00 GMT+10 (Note: Timing is based on position data)

- [] Ranking at each section and finish
- No data available at this section -0-----

No data available NA

SCN Saddle cloth number DNF Did not finish

DNT

Did not track



Page 1/19



### **Race 8: ONE SYNDICATIONS ROCKHAMPTON NEWMARKET - 1300m**

12 July 2024 - 16:06



### Track Rating: Soft 5, Weather: Fine, Rail Position: +2.5m Entire

Section Field	on Times	i				Overall 1:15.96 (0:07.54)	1200m 1:08.42 (0:10.65)	1000m 0:57.77 (0:10.90)	800m 0:46.87 (0:11.85)	600m 0:35.02 (0:11.50)	400m 0:23.52 (0:11.38)	Last 600m 0:35.02	
Rank	TAB	Horse/Jockey	Barrier	Top Speed [km/h]	Fastest Section								Distance Travelled [m]
11	15	FASTCONI	8	67.7	0:07.94	1:16.94 [11]	1:09.00 [12]	0:57.96 [11]	0:46.85 [13]	0:35.08 [13]	0:24.07 [8]	0:35.08	+8
		Samantha Collett		1000m	Overall	(0:07.94)	(0:11.04)	(0:11.11)	(0:11.77)	(0:11.01)	(0:11.45)		
12	6	ART BY CONCORDE	16	68.5	0:07.83	1:16.96 [12]	1:09.13 [10]	0:58.06 [10]	0:47.05 [10]	0:35.07 [14]	0:23.66 [15]	0:35.07	+10
		Marnu Potgieter		1000m	Overall	(0:07.83)	(0:11.07)	(0:11.01)	(0:11.98)	(0:11.41)	(0:11.49)		
13	10	KNIGHT'S SWORD	9	67.1	0:08.22	1:17.31 [13]	1:09.09 [15]	0:58.04 [15]	0:47.14 [14]	0:35.52 [12]	0:24.15 [14]	0:35.52	+0
		Chris McIver		1000m	Overall	(0:08.22)	(0:11.05)	(0:10.90)	(0:11.62)	(0:11.37)	(0:11.61)		
14	11	LETMELETGO	10	68.7	0:07.83	1:17.32 [14]	1:09.49 [9]	0:58.67 [8]	0:47.56 [8]	0:35.56 [11]	0:24.44 [9]	0:35.56	+5
		Sean Cormack		1200m	Overall	(0:07.83)	(0:10.82)	(0:11.11)	(0:12.00)	(0:11.12)	(0:11.42)		
15	8	EXETER	14	69.5	0:07.67	1:18.44 [15]	1:10.77 [4]	1:00.11 [2]	0:49.10 [3]	0:37.03 [5]	0:25.55 [10]	0:37.03	+7
		Warwick Satherley		1000m	Overall	(0:07.67)	(0:10.66)	(0:11.01)	(0:12.07)	(0:11.48)	(0:11.97)		

#### Scratched: Mr Maestro (#4)

Report Created: Fri 12 July 2024 17:00 GMT+10 (Note: Timing is based on position data)

- [] Ranking at each section and finish
- -:--- No data available at this section

NA No data available

SCNSaddle cloth numberDNFDid not finishDNTDid not track



Page 2/19



**Race 8: ONE SYNDICATIONS ROCKHAMPTON NEWMARKET - 1300m** 

12 July 2024 - 16:06



### Track Rating: Soft 5, Weather: Fine, Rail Position: +2.5m Entire

Section Field		S				200m 0:12.14 (0:12.14)		Last 600 0:35.02	n
Rank	TAE	3 Horse/Jockey	Barrier	Top Speed [km/h]	Fastest Section		Margin		Distance Travelled [m]
1	9	HONKYTONK DIVA	5	67.6	0:07.78	0:11.99 [2]	1:15.96	0:34.37	
		Justin Stanley		1000m	Overall	(0:11.99)			
2	14	SIR WARWICK	2	67.6	0:07.64	0:12.18 [1]	0.19L	0:34.81	-2
		Jake Bayliss		1200m	Overall	(0:12.18)			
3	1	BONAPARTE	4	67.5	0:07.75	0:11.85 [5]	0.28L	0:34.55	-1
		Cody Collis		1200m	Overall	(0:11.85)			
4	2	EF TROOP	3	67.5	0:08.08	0:11.96 [6]	0.9L	0:34.39	+3
		Robbie Dolan		1000m	Overall	(0:11.96)			
5	3	TIGER LEGEND	13	67.9	0:08.04	0:12.03 [4]	1.04L	0:34.18	+7
		Ron Stewart		1000m	Overall	(0:12.03)			
6	5	CONSTANT FLIGHT	7	68.5	0:07.69	0:12.19 [3]	1.24L	0:34.96	+2
		Georgina Cartwright		1200m	Overall	(0:12.19)			
7	16	SUCH A WHIT	1	67.1	0:07.91	0:11.98 [12]	2.49L	0:34.76	-5
		Tahlia Fenlon		1000m	Overall	(0:11.98)			
8	13	MOMACK	12	69.1	0:07.72	0:12.58 [8]	4.72L	0:35.83	-3
		Brendon Newport		1200m	Overall	(0:12.58)			
9	12	MAGIC IN ME	6	68.5	0:07.54	0:12.67 [9]	5.6L	0:35.95	-2
		Jackson Murphy		1200m	Overall	(0:12.67)			
10	7	ROCKRIBBED	15	69.3	0:07.65	0:12.74 [7]	5.7L	0:35.42	+3
		Angela Jones		1200m	Overall	(0:12.74)			

#### Scratched: Mr Maestro (#4)

Report Created: Fri 12 July 2024 17:00 GMT+10 (Note: Timing is based on position data)

- [] Ranking at each section and finish
- No data available at this section -0-----

No data available NA

SCN Saddle cloth number DNF Did not finish DNT

Did not track



Page 3/19



### Race 8: ONE SYNDICATIONS ROCKHAMPTON NEWMARKET - 1300m

12 July 2024 - 16:06



### Track Rating: Soft 5, Weather: Fine, Rail Position: +2.5m Entire

Section Field		i				200m 0:12.14 (0:12.14)			Last 600m 0:35.02	
Rank	TAB	Horse/Jockey	Barrier	Top Speed [km/h]	Fastest Section		Margin			Distance Travelled [m]
11	15	FASTCONI	8	67.7	0:07.94	0:12.62 [11]	5.76L		0:35.08	+8
		Samantha Collett		1000m	Overall	(0:12.62)				
12	6	ART BY CONCORDE	16	68.5	0:07.83	0:12.17 [14]	5.88L		0:35.07	+10
		Marnu Potgieter		1000m	Overall	(0:12.17)				
13	10	KNIGHT'S SWORD	9	67.1	0:08.22	0:12.54 [13]	7.9L		0:35.52	+0
		Chris McIver		1000m	Overall	(0:12.54)				
14	11	LETMELETGO	10	68.7	0:07.83	0:13.02 [10]	7.99L		0:35.56	+5
		Sean Cormack		1200m	Overall	(0:13.02)				
15	8	EXETER	14	69.5	0:07.67	0:13.58 [15]	14.56L		0:37.03	+7
		Warwick Satherley		1000m	Overall	(0:13.58)				

Scratched: Mr Maestro (#4)

Report Created: Fri 12 July 2024 17:00 GMT+10 (Note: Timing is based on position data)

- [] Ranking at each section and finish
- -:--- No data available at this section

NA No data available

SCNSaddle cloth numberDNFDid not finishDNTDid not track



Page 4/19

Horse/Jockey Name	Honkytonk Diva	
Final Rank	1	
Fastest Section Time (Section)	0:07.78 (Overall)	
Top Speed [km/h] (Section)	67.6 (1000m)	
Race State	Finished	



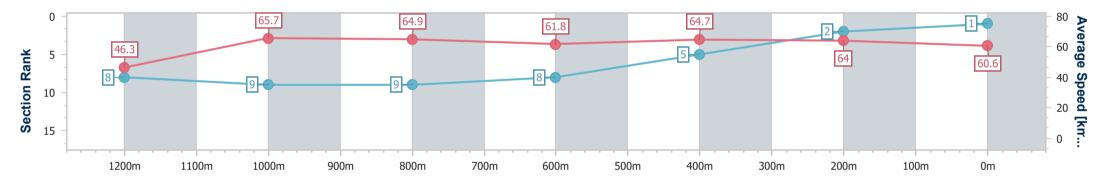
Page 5/19

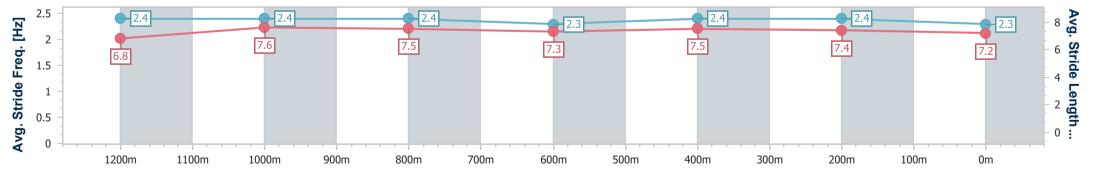
Track Rating: Soft 5, Weather: Fine, Rail Position: +2.5m Entire

data processed by

Section	Overall	1200m	1000m	800m	600m	400m	200m
Section Times	1:15.96 [1] (0:07.78)	1:08.18 [8] (0:10.97)	0:57.21 [9] (0:11.07)	0:46.14 [9] (0:11.77)	0:34.37 [8] (0:11.12)	0:23.25 [5] (0:11.26)	0:11.99 [2] (0:11.99)
Average Speed [km/h]	46.3	65.7	64.9	61.8	64.7	64.0	60.6
Top Speed [km/h]	61.8	67.0	67.6	62.8	65.9	65.9	64.3
Avg. Dist. to Rail [m]	2.6	0.4	0.4	1.2	2.9	5.2	6.2
Avg. Stride Freq. [Hz]	2.4	2.4	2.4	2.3	2.4	2.4	2.3
Avg. Stride Length [m]	6.8	7.6	7.5	7.3	7.5	7.4	7.2

ACING





Report Created: Fri 12 July 2024 17:00 GMT+10

[] Ranking at each section and finish

-:--- No data available at this section

Horse/Jockey Name	Sir Warwick	
Final Rank	2	
Fastest Section Time (Section)	0:07.64 (Overall)	Ú
Top Speed [km/h] (Section)	67.6 (1200m)	RACING
Race State	Finished	QUEENSLAND

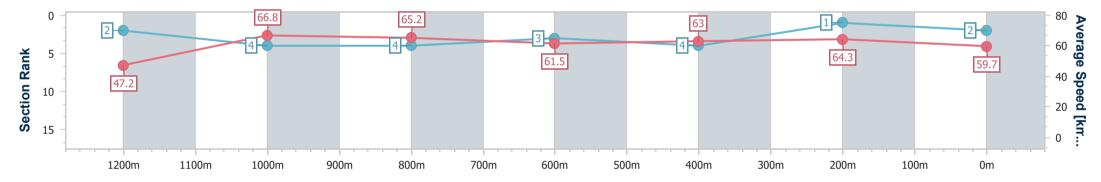


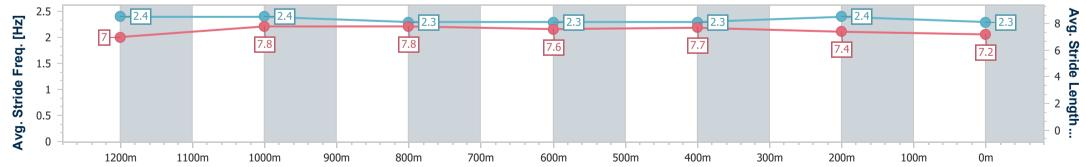
Page 6/19

Track Rating: Soft 5, Weather: Fine, Rail Position: +2.5m Entire

data processed by

Section	Overall	1200m	1000m	800m	600m	400m	200m	
Section Times	1:16.00 [2] (0:07.64)	1:08.36 [2] (0:10.77)	0:57.59 [4] (0:10.95)	0:46.64 [4] (0:11.83)	0:34.81 [3] (0:11.45)	0:23.36 [4] (0:11.18)	0:12.18 [1] (0:12.18)	
Average Speed [km/h]	47.2	66.8	65.2	61.5	63.0	64.3	59.7	
Top Speed [km/h]	64.5	67.6	67.6	63.6	64.9	65.4	63.2	
Avg. Dist. to Rail [m]	1.2	0.5	1.1	1.2	1.6	1.9	5.2	
Avg. Stride Freq. [Hz]	2.4	2.4	2.3	2.3	2.3	2.4	2.3	
Avg. Stride Length [m]	7.0	7.8	7.8	7.6	7.7	7.4	7.2	





Report Created: Fri 12 July 2024 17:00 GMT+10

[] Ranking at each section and finish

-:--- No data available at this section

Horse/Jockey Name	Bonaparte	
Final Rank	3	
Fastest Section Time (Section)	0:07.75 (Overall)	Ũ
Top Speed [km/h] (Section)	67.5 (1200m)	RACING
Race State	Finished	QUEENSLAND

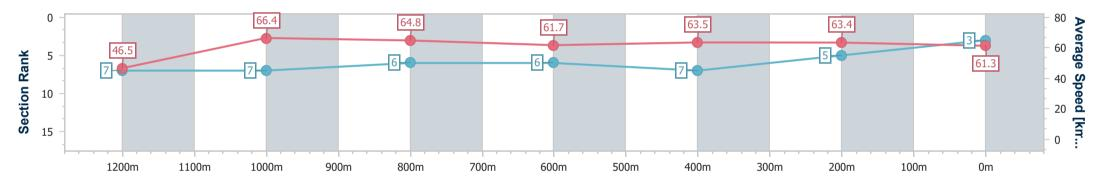


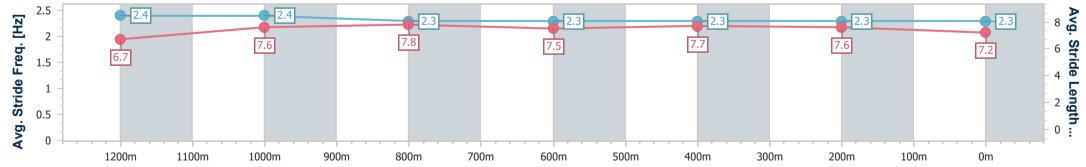
Page 7/19

Track Rating: Soft 5, Weather: Fine, Rail Position: +2.5m Entire

data processed by

Section	Overall	1200m	1000m	800m	600m	400m	200m	
Section Times	1:16.01 [3] (0:07.75)	1:08.26 [7] (0:10.85)	0:57.41 [7] (0:11.04)	0:46.37 [6] (0:11.82)	0:34.55 [6] (0:11.33)	0:23.22 [7] (0:11.37)	0:11.85 [5] (0:11.85)	
Average Speed [km/h]	46.5	66.4	64.8	61.7	63.5	63.4	61.3	
Top Speed [km/h]	62.2	67.5	66.8	63.1	64.9	64.5	63.4	
Avg. Dist. to Rail [m]	2.2	0.9	1.2	1.5	1.3	0.8	1.8	
Avg. Stride Freq. [Hz]	2.4	2.4	2.3	2.3	2.3	2.3	2.3	
Avg. Stride Length [m]	6.7	7.6	7.8	7.5	7.7	7.6	7.2	





Report Created: Fri 12 July 2024 17:00 GMT+10

[] Ranking at each section and finish

-:--- No data available at this section

1	

Horse/Jockey Name	Ef Troop	
Final Rank	4	
Fastest Section Time (Section)	0:08.08 (Overall)	Ũ
Top Speed [km/h] (Section)	67.5 (1000m)	RACING
Race State	Finished	QUEENSLAND

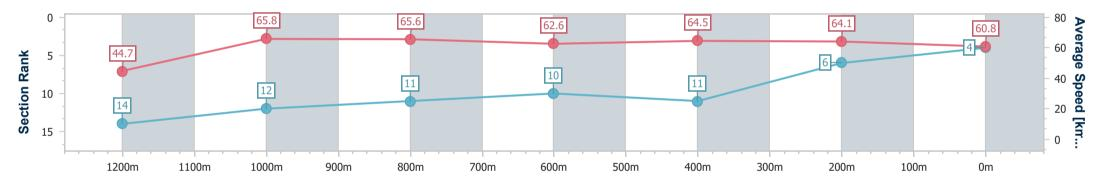


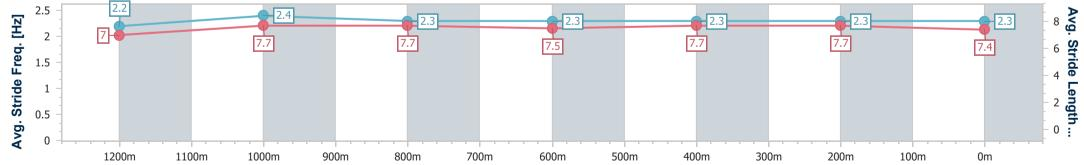
Page 8/19

data processed by

Track Rating: Soft 5, Weather: Fine, Rail Position: +2.5m Entire

Section	Overall	1200m	1000m	800m	600m	400m	200m			
Section Times	1:16.12 [4] (0:08.08)	1:08.04 [14] (0:10.93)	0:57.11 [12] (0:11.01)	0:46.10 [11] (0:11.71)	0:34.39 [10] (0:11.18)	0:23.21 [11] (0:11.25)	0:11.96 [6] (0:11.96)			
Average Speed [km/h]	44.7	65.8	65.6	62.6	64.5	64.1	60.8			
Top Speed [km/h]	62.0	67.3	67.5	64.1	65.5	64.8	63.3			
Avg. Dist. to Rail [m]	2.0	0.3	0.6	2.4	3.9	5.9	8.5			
Avg. Stride Freq. [Hz]	2.2	2.4	2.3	2.3	2.3	2.3	2.3	·		
Avg. Stride Length [m]	7.0	7.7	7.7	7.5	7.7	7.7	7.4			





Report Created: Fri 12 July 2024 17:00 GMT+10

[] Ranking at each section and finish

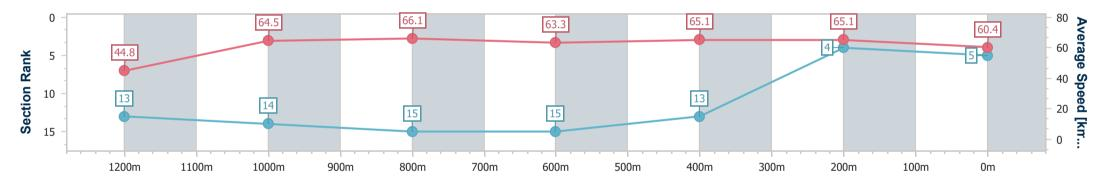
-:--- No data available at this section

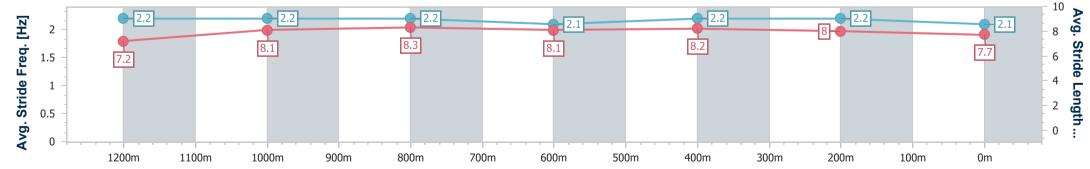
Horse/Jockey Name	Tiger Legend	
Final Rank	5	
Fastest Section Time (Section)	0:08.04 (Overall)	Ũ
Top Speed [km/h] (Section)	67.9 (1000m)	RACING
Race State	Finished	QUEENSLAND



Track Rating: Soft 5, Weather: Fine, Rail Position: +2.5m Entire

Section	Overall	1200m	1000m	800m	600m	400m	200m	
Section Times	1:16.14 [5] (0:08.04)	1:08.10 [13] (0:11.20)	0:56.90 [14] (0:10.96)	0:45.94 [15] (0:11.76)	0:34.18 [15] (0:11.08)	0:23.10 [13] (0:11.07)	0:12.03 [4] (0:12.03)	
Average Speed [km/h]	44.8	64.5	66.1	63.3	65.1	65.1	60.4	
Top Speed [km/h]	60.0	66.8	67.9	65.0	66.5	66.3	62.9	
Avg. Dist. to Rail [m]	8.6	1.3	1.2	4.0	8.0	10.7	11.7	
Avg. Stride Freq. [Hz]	2.2	2.2	2.2	2.1	2.2	2.2	2.1	
Avg. Stride Length [m]	7.2	8.1	8.3	8.1	8.2	8.0	7.7	





Report Created: Fri 12 July 2024 17:00 GMT+10

[] Ranking at each section and finish

-:--- No data available at this section

NA No data available



Page 9/19

Horse/Jockey Name	Constant Flight	
Final Rank	6	
Fastest Section Time (Section)	0:07.69 (Overall)	Ũ
Top Speed [km/h] (Section)	68.5 (1200m)	RACING
Race State	Finished	QUEENSLAND

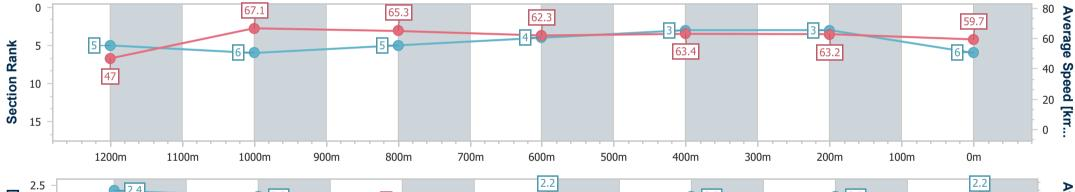


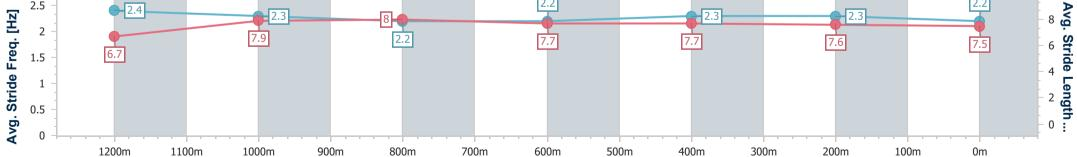
Page 10/19

Track Rating: Soft 5, Weather: Fine, Rail Position: +2.5m Entire

data processed by

Section	Overall	1200m	1000m	800m	600m	400m	200m
Section Times	1:16.17 [6] (0:07.69)	1:08.48 [5] (0:10.75)	0:57.73 [6] (0:11.06)	0:46.67 [5] (0:11.71)	0:34.96 [4] (0:11.37)	0:23.59 [3] (0:11.40)	0:12.19 [3] (0:12.19)
Average Speed [km/h]	47.0	67.1	65.3	62.3	63.4	63.2	59.7
Top Speed [km/h]	65.2	68.5	67.6	63.7	64.0	64.4	61.8
Avg. Dist. to Rail [m]	5.9	1.3	0.8	1.5	3.3	4.4	5.4
Avg. Stride Freq. [Hz]	2.4	2.3	2.2	2.2	2.3	2.3	2.2
Avg. Stride Length [m]	6.7	7.9	8.0	7.7	7.7	7.6	7.5





Report Created: Fri 12 July 2024 17:00 GMT+10

[] Ranking at each section and finish

-:--- No data available at this section

1	

Horse/Jockey Name	Such A Whit	
Final Rank	7	
Fastest Section Time (Section)	0:07.91 (Overall)	Ũ
Top Speed [km/h] (Section)	67.1 (1000m)	RACING
Race State	Finished	QUEENSLAND

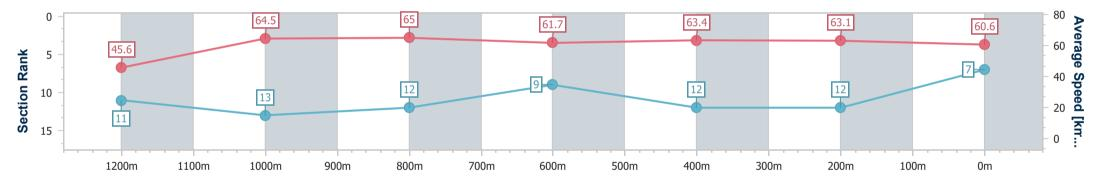


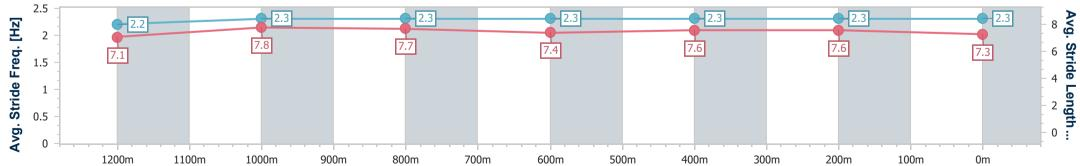
Page 11/19

data processed by

Track Rating: Soft 5, Weather: Fine, Rail Position: +2.5m Entire

Section	Overall	1200m	1000m	800m	600m	400m	200m
Section Times	1:16.39 [7] (0:07.91)	1:08.48 [11] (0:11.15)	0:57.33 [13] (0:10.98)	0:46.35 [12] (0:11.59)	0:34.76 [9] (0:11.37)	0:23.39 [12] (0:11.41)	0:11.98 [12] (0:11.98)
Average Speed [km/h]	45.6	64.5	65.0	61.7	63.4	63.1	60.6
Top Speed [km/h]	61.3	66.9	67.1	63.7	64.8	63.7	62.4
Avg. Dist. to Rail [m]	0.7	0.6	1.1	0.6	1.3	3.4	6.7
Avg. Stride Freq. [Hz]	2.2	2.3	2.3	2.3	2.3	2.3	2.3
Avg. Stride Length [m]	7.1	7.8	7.7	7.4	7.6	7.6	7.3





Report Created: Fri 12 July 2024 17:00 GMT+10

[] Ranking at each section and finish

-:--- No data available at this section

1	

Horse/Jockey Name	Momack	
Final Rank	8	
Fastest Section Time (Section)	0:07.72 (Overall)	Ũ
Top Speed [km/h] (Section)	69.1 (1200m)	RACING
Race State	Finished	QUEENSLAND

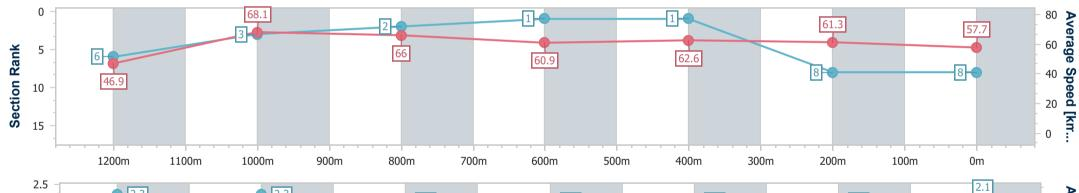


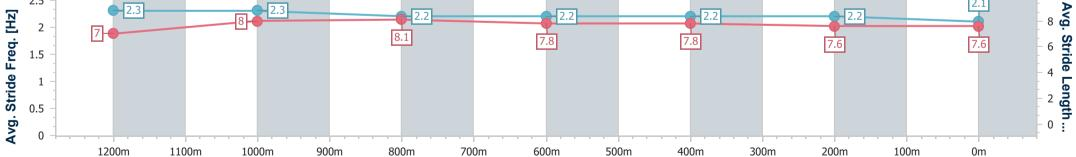
Page 12/19

Track Rating: Soft 5, Weather: Fine, Rail Position: +2.5m Entire

data processed by

Section	Overall	1200m	1000m	800m	600m	400m	200m
Section Times	1:16.77 [8] (0:07.72)	1:09.05 [6] (0:10.62)	0:58.43 [3] (0:10.88)	0:47.55 [2] (0:11.72)	0:35.83 [1] (0:11.50)	0:24.33 [1] (0:11.75)	0:12.58 [8] (0:12.58)
Average Speed [km/h]	46.9	68.1	66.0	60.9	62.6	61.3	57.7
Top Speed [km/h]	64.7	69.1	68.5	62.9	63.6	62.1	60.4
Avg. Dist. to Rail [m]	9.4	3.8	0.7	1.0	0.7	2.6	3.3
Avg. Stride Freq. [Hz]	2.3	2.3	2.2	2.2	2.2	2.2	2.1
Avg. Stride Length [m]	7.0	8.0	8.1	7.8	7.8	7.6	7.6





Report Created: Fri 12 July 2024 17:00 GMT+10

[] Ranking at each section and finish

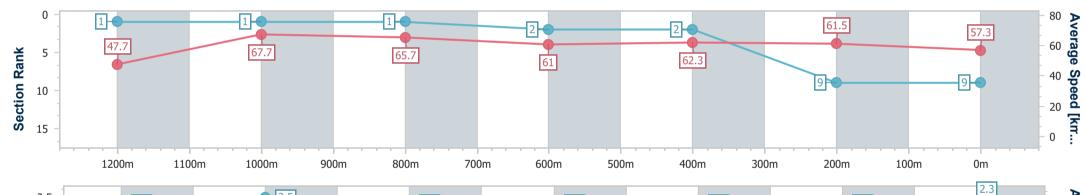
-:--- No data available at this section

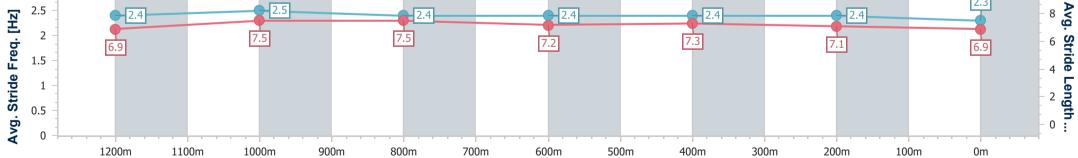
Horse/Jockey Name	Magic In Me	
Final Rank	9	
Fastest Section Time (Section)	0:07.54 (Overall)	Ũ
Top Speed [km/h] (Section)	68.5 (1200m)	RACING
Race State	Finished	QUEENSLAND



Track Rating: Soft 5, Weather: Fine, Rail Position: +2.5m Entire

Section	Overall	1200m	1000m	800m	600m	400m	200m
Section Times	1:16.92 [9] (0:07.54)	1:09.38 [1] (0:10.65)	0:58.73 [1] (0:10.90)	0:47.83 [1] (0:11.88)	0:35.95 [2] (0:11.57)	0:24.38 [2] (0:11.71)	0:12.67 [9] (0:12.67)
Average Speed [km/h]	47.7	67.7	65.7	61.0	62.3	61.5	57.3
Top Speed [km/h]	65.1	68.5	67.9	63.5	63.7	63.7	59.9
Avg. Dist. to Rail [m]	4.8	1.0	0.9	1.1	2.0	3.2	4.0
Avg. Stride Freq. [Hz]	2.4	2.5	2.4	2.4	2.4	2.4	2.3
Avg. Stride Length [m]	6.9	7.5	7.5	7.2	7.3	7.1	6.9





Report Created: Fri 12 July 2024 17:00 GMT+10

[] Ranking at each section and finish

-:--- No data available at this section

NA No data available

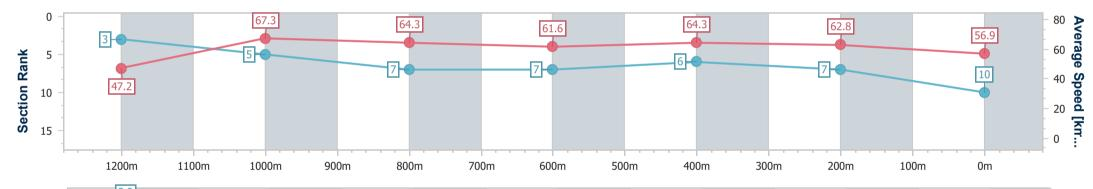
Page 13/19

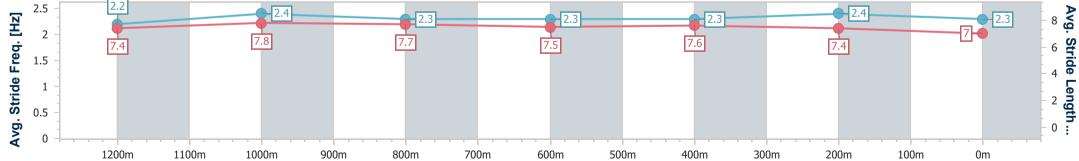
Horse/Jockey Name	Rockribbed	
Final Rank	10	
Fastest Section Time (Section)	0:07.65 (Overall)	Ú
Top Speed [km/h] (Section)	69.3 (1200m)	RACING
Race State	Finished	QUEENSLAND



Track Rating: Soft 5, Weather: Fine, Rail Position: +2.5m Entire

Section	Overall	1200m	1000m	800m	600m	400m	200m
Section Times	1:16.93 [10] (0:07.65)	1:09.28 [3] (0:10.78)	0:58.50 [5] (0:11.25)	0:47.25 [7] (0:11.83)	0:35.42 [7] (0:11.21)	0:24.21 [6] (0:11.47)	0:12.74 [7] (0:12.74)
Average Speed [km/h]	47.2	67.3	64.3	61.6	64.3	62.8	56.9
Top Speed [km/h]	64.1	69.3	69.2	62.7	65.9	65.9	59.6
Avg. Dist. to Rail [m]	10.4	4.9	1.3	1.4	5.0	7.9	9.7
Avg. Stride Freq. [Hz]	2.2	2.4	2.3	2.3	2.3	2.4	2.3
Avg. Stride Length [m]	7.4	7.8	7.7	7.5	7.6	7.4	7.0





Report Created: Fri 12 July 2024 17:00 GMT+10

[] Ranking at each section and finish

-:--- No data available at this section

NA No data available

Page 14/19

Horse/Jockey Name	Fastconi	
Final Rank	11	
Fastest Section Time (Section)	0:07.94 (Overall)	Ũ
Top Speed [km/h] (Section)	67.7 (1000m)	RACING
Race State	Finished	QUEENSLAND

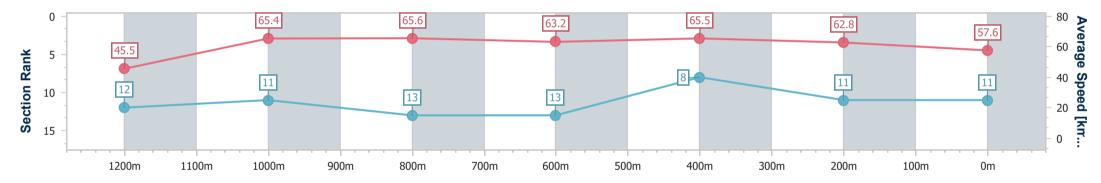


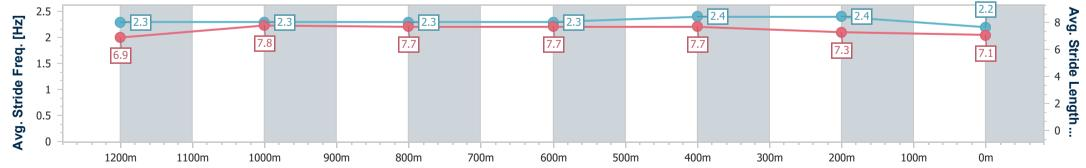
Page 15/19

data processed by

Track Rating: Soft 5, Weather: Fine, Rail Position: +2.5m Entire

Section	Overall	1200m	1000m	800m	600m	400m	200m			
Section Times	1:16.94 [11] (0:07.94)	1:09.00 [12] (0:11.04)	0:57.96 [11] (0:11.11)	0:46.85 [13] (0:11.77)	0:35.08 [13] (0:11.01)	0:24.07 [8] (0:11.45)	0:12.62 [11] (0:12.62)			
Average Speed [km/h]	45.5	65.4	65.6	63.2	65.5	62.8	57.6			
Top Speed [km/h]	61.3	67.4	67.7	64.9	66.8	65.3	60.2			
Avg. Dist. to Rail [m]	7.4	2.6	2.3	3.7	6.6	8.3	10.4			
Avg. Stride Freq. [Hz]	2.3	2.3	2.3	2.3	2.4	2.4	2.2			
Avg. Stride Length [m]	6.9	7.8	7.7	7.7	7.7	7.3	7.1			





Report Created: Fri 12 July 2024 17:00 GMT+10

[] Ranking at each section and finish

-:--- No data available at this section

1	
- 1	

Horse/Jockey Name	Art By Concorde	
Final Rank	12	
Fastest Section Time (Section)	0:07.83 (Overall)	Ũ
Top Speed [km/h] (Section)	68.5 (1000m)	RACING
Race State	Finished	QUEENSLAND

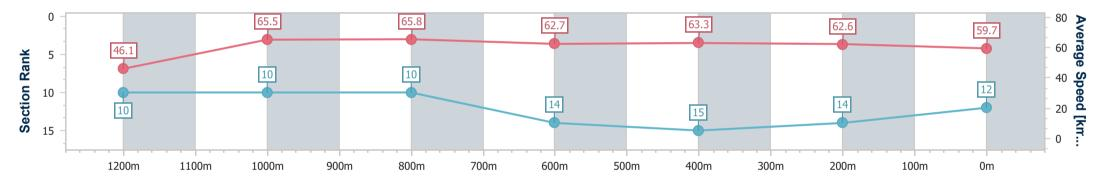


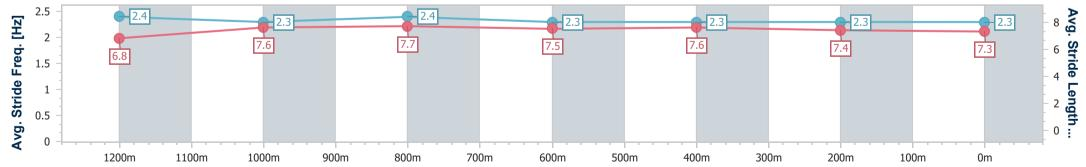
Page 16/19

data processed by

Track Rating: Soft 5, Weather: Fine, Rail Position: +2.5m Entire

Section	Overall	1200m	1000m	800m	600m	400m	200m			
Section Times	1:16.96 [12] (0:07.83)	1:09.13 [10] (0:11.07)	0:58.06 [10] (0:11.01)	0:47.05 [10] (0:11.98)	0:35.07 [14] (0:11.41)	0:23.66 [15] (0:11.49)	0:12.17 [14] (0:12.17)			
Average Speed [km/h]	46.1	65.5	65.8	62.7	63.3	62.6	59.7			
Top Speed [km/h]	61.5	68.3	68.5	64.4	64.2	63.1	61.4			
Avg. Dist. to Rail [m]	11.3	4.0	1.5	4.8	8.4	10.6	12.4			
Avg. Stride Freq. [Hz]	2.4	2.3	2.4	2.3	2.3	2.3	2.3			
Avg. Stride Length [m]	6.8	7.6	7.7	7.5	7.6	7.4	7.3			





Report Created: Fri 12 July 2024 17:00 GMT+10

[] Ranking at each section and finish

-:--- No data available at this section

Horse/Jockey Name	Knight's Sword	
Final Rank	13	
Fastest Section Time (Section)	0:08.22 (Overall)	Ũ
Top Speed [km/h] (Section)	67.1 (1000m)	RACING
Race State	Finished	QUEENSLAND

Rockhampton QLD Professional Race 8: ONE SYNDICATIONS ROCKHAMPTON NEWMARKET -1300m 12 July 2024 - 16:06

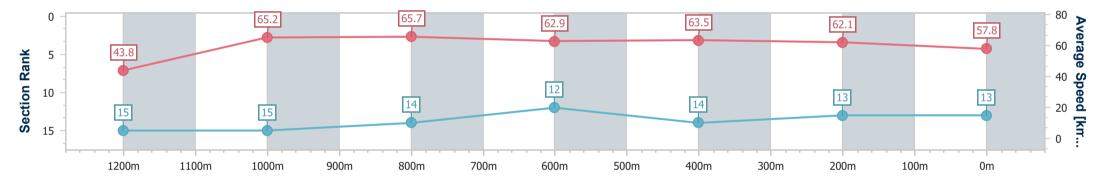


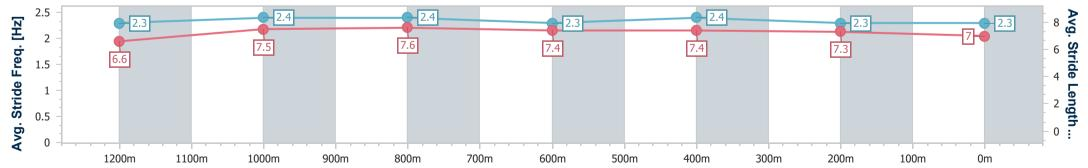
Page 17/19

data processed by

Track Rating: Soft 5, Weather: Fine, Rail Position: +2.5m Entire

	Section	Overall	1200m	1000m	800m	600m	400m	200m
	Section Times	1:17.31 [13] (0:08.22)	1:09.09 [15] (0:11.05)	0:58.04 [15] (0:10.90)	0:47.14 [14] (0:11.62)	0:35.52 [12] (0:11.37)	0:24.15 [14] (0:11.61)	0:12.54 [13] (0:12.54)
Av	erage Speed [km/h]	43.8	65.2	65.7	62.9	63.5	62.1	57.8
۱	op Speed [km/h]	60.9	66.6	67.1	65.1	64.9	64.3	60.6
Av	g. Dist. to Rail [m]	6.3	0.8	1.0	1.8	5.1	9.7	10.5
Av	g. Stride Freq. [Hz]	2.3	2.4	2.4	2.3	2.4	2.3	2.3
Αν	g. Stride Length [m]	6.6	7.5	7.6	7.4	7.4	7.3	7.0





Report Created: Fri 12 July 2024 17:00 GMT+10

[] Ranking at each section and finish

-:--- No data available at this section

NA No data available

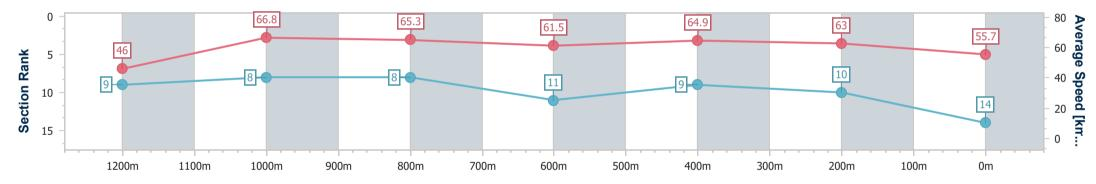
Horse/Jockey Name	Letmeletgo	
Final Rank	14	
Fastest Section Time (Section)	0:07.83 (Overall)	Ũ
Top Speed [km/h] (Section)	68.7 (1200m)	RACING
Race State	Finished	QUEENSLAND

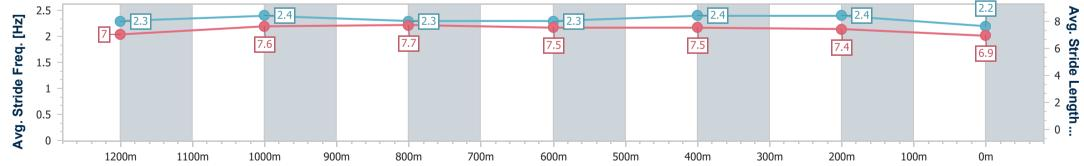




Track Rating: Soft 5, Weather: Fine, Rail Position: +2.5m Entire

Section	Overall	1200m	1000m	800m	600m	400m	200m			
Section Times	1:17.32 [14] (0:07.83)	1:09.49 [9] (0:10.82)	0:58.67 [8] (0:11.11)	0:47.56 [8] (0:12.00)	0:35.56 [11] (0:11.12)	0:24.44 [9] (0:11.42)	0:13.02 [10] (0:13.02)			
Average Speed [km/h]	46.0	66.8	65.3	61.5	64.9	63.0	55.7			
Top Speed [km/h]	62.5	68.7	67.7	63.3	65.9	66.3	59.4			
Avg. Dist. to Rail [m]	7.9	2.7	1.3	3.1	6.5	8.9	10.7			
Avg. Stride Freq. [Hz]	2.3	2.4	2.3	2.3	2.4	2.4	2.2			
Avg. Stride Length [m]	7.0	7.6	7.7	7.5	7.5	7.4	6.9			





Report Created: Fri 12 July 2024 17:00 GMT+10

[] Ranking at each section and finish

-:--- No data available at this section

NA No data available



Page 18/19

Horse/Jockey Name	Exeter	
Final Rank	15	
Fastest Section Time (Section)	0:07.67 (Overall)	Ũ
Top Speed [km/h] (Section)	69.5 (1000m)	RACING
Race State	Finished	QUEENSLAND

Rockhampton QLD Professional Race 8: ONE SYNDICATIONS ROCKHAMPTON NEWMARKET -1300m 12 July 2024 - 16:06

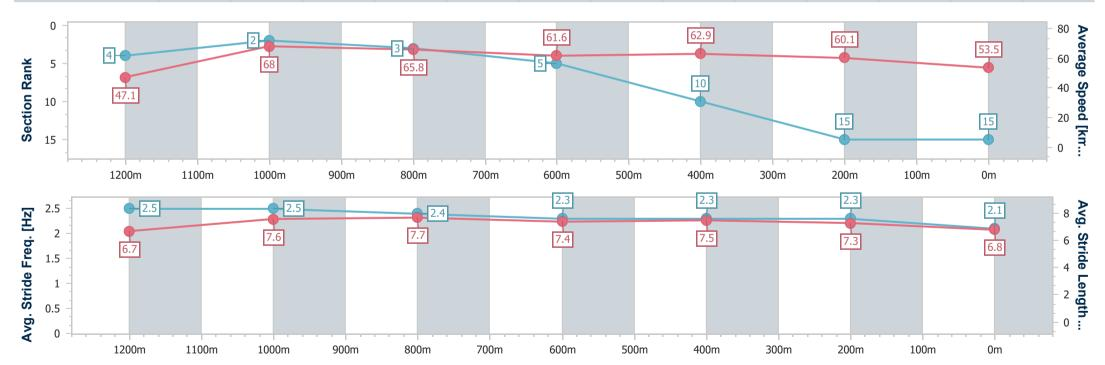


Page 19/19

data processed by

Track Rating: Soft 5, Weather: Fine, Rail Position: +2.5m Entire

Section	Overall	1200m	1000m	800m	600m	400m	200m
Section Times	1:18.44 [15] (0:07.67)	1:10.77 [4] (0:10.66)	1:00.11 [2] (0:11.01)	0:49.10 [3] (0:12.07)	0:37.03 [5] (0:11.48)	0:25.55 [10] (0:11.97)	0:13.58 [15] (0:13.58)
Average Speed [km/h]	47.1	68.0	65.8	61.6	62.9	60.1	53.5
Top Speed [km/h]	64.5	69.5	69.5	62.9	64.2	61.9	58.5
Avg. Dist. to Rail [m]	9.6	4.0	1.5	4.0	5.3	7.0	7.0
Avg. Stride Freq. [Hz]	2.5	2.5	2.4	2.3	2.3	2.3	2.1
Avg. Stride Length [m]	6.7	7.6	7.7	7.4	7.5	7.3	6.8



Report Created: Fri 12 July 2024 17:00 GMT+10

[] Ranking at each section and finish

-:--- No data available at this section

NA No data available



### Race 9: GREAT NORTHERN BENCHMARK 55 Handicap - 1600m

12 July 2024 - 16:46



#### Track Rating: Soft 5, Weather: Fine, Rail Position: +2.5m Entire

Secti Field	on Time:	5				Overall 1:35.38 (0:12.81)	1400m 1:22.57 (0:10.93)	1200m 1:11.64 (0:11.38)	1000m 1:00.26 (0:11.72)	800m 0:48.54 (0:12.38)	600m 0:36.16 (0:11.77)	400m 0:24.39 (0:11.72)	Last 600m 0:00.00	
Rank	TAE	3 Horse/Jockey	Barrier	Top Speed [km/h]	Fastest Section									Distance Travelled [m]
1	3	FREE CARRY	9	67.6	0:10.91	1:35.38 [1]	1:22.55 [2]	1:11.64 [1]	1:00.25 [2]	0:48.51 [2]	0:36.16 [1]	0:24.39 [1]	0:36.16	
		Angela Jones		1400m	1400m	(0:12.83)	(0:10.91)	(0:11.39)	(0:11.74)	(0:12.35)	(0:11.77)	(0:11.72)		
2	9	GENERAL WOLFFE	22	66.1	0:11.16	1:35.61 [2]	1:21.53 [15]	1:10.15 [15]	0:58.72 [15]	0:47.08 [15]	0:34.88 [15]	0:23.72 [14]	0:34.88	+5
		Tahlia Fenlon		600m	600m	(0:14.08)	(0:11.38)	(0:11.43)	(0:11.64)	(0:12.20)	(0:11.16)	(0:11.38)		
3	4	VISUAL ELEMENT	16	65.7	0:11.22	1:35.78 [3]	1:21.75 [14]	1:10.53 [14]	0:59.03 [14]	0:47.43 [14]	0:35.31 [14]	0:23.99 [12]	0:35.31	+3
		Dylan Bennett		1400m	1400m	(0:14.03)	(0:11.22)	(0:11.50)	(0:11.60)	(0:12.12)	(0:11.32)	(0:11.69)		
4	7	GOLD WITNESS	15	64.9	0:11.22	1:35.80 [4]	1:22.21 [10]	1:10.86 [11]	0:59.42 [11]	0:47.75 [11]	0:35.48 [12]	0:24.26 [8]	0:35.48	+14
		Jake Bayliss		600m	600m	(0:13.59)	(0:11.35)	(0:11.44)	(0:11.67)	(0:12.27)	(0:11.22)	(0:11.71)		
5	10	CITY PLAYBOY	19	66.5	0:11.00	1:35.84 [5]	1:23.03 [1]	1:12.03 [3]	1:00.60 [3]	0:48.76 [3]	0:36.37 [4]	0:24.68 [3]	0:36.37	+7
		Justin Huxtable		1400m	1400m	(0:12.81)	(0:11.00)	(0:11.43)	(0:11.84)	(0:12.39)	(0:11.69)	(0:11.92)		
6	1	MOTAMAYIZ	3	66.7	0:10.95	1:36.11 [6]	1:22.94 [6]	1:11.99 [6]	1:00.40 [6]	0:48.60 [6]	0:36.41 [6]	0:24.61 [7]	0:36.41	+3
		Nikki Olzard		1400m	1400m	(0:13.17)	(0:10.95)	(0:11.59)	(0:11.80)	(0:12.19)	(0:11.80)	(0:11.77)		
7	17	PARISIAN LADY	2	66.7	0:11.07	1:36.15 [7]	1:22.85 [7]	1:11.78 [7]	1:00.36 [7]	0:48.55 [7]	0:36.43 [7]	0:24.69 [6]	0:36.43	+5
		Warwick Satherley		1400m	1400m	(0:13.30)	(0:11.07)	(0:11.42)	(0:11.81)	(0:12.12)	(0:11.74)	(0:11.90)		
8	15	CUMIN SPINNER	7	67.5	0:10.88	1:36.25 [8]	1:23.19 [5]	1:12.31 [4]	1:00.88 [4]	0:49.03 [4]	0:36.89 [2]	0:25.08 [4]	0:36.89	+1
		Cody Collis		1400m	1400m	(0:13.06)	(0:10.88)	(0:11.43)	(0:11.85)	(0:12.14)	(0:11.81)	(0:12.02)		
9	13	LITTLE SHOW	11	65.0	0:11.32	1:36.31 [9]	1:22.50 [12]	1:11.18 [13]	0:59.74 [13]	0:48.07 [13]	0:35.89 [13]	0:24.52 [12]	0:35.89	+7
		Georgina Cartwright		1400m	1400m	(0:13.81)	(0:11.32)	(0:11.44)	(0:11.67)	(0:12.18)	(0:11.37)	(0:11.68)		
10	2	ALL THE SHOPS	17	65.8	0:11.03	1:36.58 [10]	1:23.66 [4]	1:12.63 [5]	1:01.18 [5]	0:49.26 [5]	0:37.07 [5]	0:25.56 [2]	0:37.07	+8
		Ashley Butler		1400m	1400m	(0:12.92)	(0:11.03)	(0:11.45)	(0:11.92)	(0:12.19)	(0:11.51)	(0:12.00)		

Scratched: The Love Rocket (#6), Lucky Jess (#16), Glide On By (#18), Whatjeudoin' (#22), Ruffin' It (#23), Replace The Ace (#19), Orca (#20)

Report Created: Fri 12 July 2024 17:06 GMT+10 (Note: Timing is based on position data)

- [] Ranking at each section and finish
- -:--- No data available at this section
- NA No data available

- SCN Saddle cloth number DNF Did not finish
- DNT Did not track



Page 1/20



## Race 9: GREAT NORTHERN BENCHMARK 55 Handicap - 1600m

12 July 2024 - 16:46



#### Track Rating: Soft 5, Weather: Fine, Rail Position: +2.5m Entire

Section Field						Overall 1:35.38 (0:12.81)	1400m 1:22.57 (0:10.93)	1200m 1:11.64 (0:11.38)	1000m 1:00.26 (0:11.72)	800m 0:48.54 (0:12.38)	600m 0:36.16 (0:11.77)	400m 0:24.39 (0:11.72)	Last 600m 0:00.00	
Rank	TAB	Horse/Jockey	Barrier	Top Speed [km/h]	Fastest Section									Distance Travelled [m]
11	21	DESERT GRIT Jackson Murphy	18	Data was not tracked for		-(,	-:,	-(,	-),	-:,	-(,	-),	-(,	,-
12	11	SHOUTS ALL DAY Les Tilley	10	<b>65.2</b> 1400m	<b>0:11.15</b> 1400m	<b>1:36.82 [12]</b> (0:13.83)	<b>1:22.99 [13]</b> (0:11.15)	<b>1:11.84 [12]</b> (0:11.43)	<b>1:00.41 [12]</b> (0:11.67)	<b>0:48.74 [12]</b> (0:12.16)	<b>0:36.58 [11]</b> (0:11.69)	<b>0:24.89 [15]</b> (0:11.99)	0:36.58	+6
13	5	I'M BLUEY Justin Stanley	4	<b>66.2</b> 1200m	<b>0:11.19</b> 1400m	<b>1:36.90 [13]</b> (0:13.41)	<b>1:23.49 [8]</b> (0:11.19)	<b>1:12.30 [8]</b> (0:11.45)	<b>1:00.85 [8]</b> (0:11.72)	<b>0:49.13 [8]</b> (0:12.20)	<b>0:36.93 [8]</b> (0:11.71)	<b>0:25.22 [9]</b> (0:12.04)	0:36.93	+4
14	8	SON OF SATONO Robbie Dolan	20	<b>67.2</b> Overall	<b>0:10.91</b> 1400m	<b>1:37.41 [14]</b> (0:12.87)	<b>1:24.54 [3]</b> (0:10.91)	<b>1:13.63 [2]</b> (0:11.34)	<b>1:02.29 [1]</b> (0:11.72)	<b>0:50.57 [1]</b> (0:12.55)	<b>0:38.02 [3]</b> (0:11.94)	<b>0:26.08 [5]</b> (0:12.42)	0:38.02	+4
15	14	FRIJOLES Sean Cormack	5	<b>65.4</b> 1400m	<b>0:11.17</b> 1400m	<b>1:37.41 [15]</b> (0:13.53)	<b>1:23.88 [9]</b> (0:11.17)	<b>1:12.71 [9]</b> (0:11.44)	<b>1:01.27 [9]</b> (0:11.72)	<b>0:49.55 [9]</b> (0:12.16)	<b>0:37.39 [9]</b> (0:11.68)	<b>0:25.71 [10]</b> (0:12.31)	0:37.39	+3
16	12	FLAMENCO ROSE Ryan Wiggins	6	<b>65.3</b> 1400m	<b>0:11.27</b> 1400m	<b>1:38.59 [16]</b> (0:13.62)	<b>1:24.97 [11]</b> (0:11.27)	<b>1:13.70 [10]</b> (0:11.43)	<b>1:02.27 [10]</b> (0:11.67)	<b>0:50.60 [10]</b> (0:12.24)	<b>0:38.36 [10]</b> (0:11.50)	<b>0:26.86 [11]</b> (0:12.04)	0:38.36	+10

Scratched: The Love Rocket (#6), Lucky Jess (#16), Glide On By (#18), Whatjeudoin' (#22), Ruffin' It (#23), Replace The Ace (#19), Orca (#20)

Report Created: Fri 12 July 2024 17:06 GMT+10 (Note: Timing is based on position data)

[] Ranking at each section and finish

-:--- No data available at this section

NA No data available

SCNSaddle cloth numberDNFDid not finishDNTDid not track



Page 2/20



## Race 9: GREAT NORTHERN BENCHMARK 55 Handicap - 1600m

12 July 2024 - 16:46



#### Track Rating: Soft 5, Weather: Fine, Rail Position: +2.5m Entire

Section Field		S				200m 0:12.67 (0:12.67)		Last 600n 0:00.00	1
Rank	TAE	3 Horse/Jockey	Barrier	Top Speed [km/h]	Fastest Section		Margin		Distance Travelled [m]
1	3	FREE CARRY	9	67.6	0:10.91	0:12.67 [1]	1:35.38	0:36.16	
		Angela Jones		1400m	1400m	(0:12.67)			
2	9	GENERAL WOLFFE	22	66.1	0:11.16	0:12.34 [6]	1.35L	0:34.88	+5
		Tahlia Fenlon		600m	600m	(0:12.34)			
3	4	VISUAL ELEMENT	16	65.7	0:11.22	0:12.30 [10]	2.34L	0:35.31	+3
		Dylan Bennett		1400m	1400m	(0:12.30)			
4	7	GOLD WITNESS	15	64.9	0:11.22	0:12.55 [5]	2.48L	0:35.48	+14
		Jake Bayliss		600m	600m	(0:12.55)			
5	10	CITY PLAYBOY	19	66.5	0:11.00	0:12.76 [3]	2.7L	0:36.37	+7
		Justin Huxtable		1400m	1400m	(0:12.76)			
6	1	MOTAMAYIZ	3	66.7	0:10.95	0:12.84 [6]	4.27L	0:36.41	+3
		Nikki Olzard		1400m	1400m	(0:12.84)			
7	17	PARISIAN LADY	2	66.7	0:11.07	0:12.79 [8]	4.51L	0:36.43	+5
		Warwick Satherley		1400m	1400m	(0:12.79)			
8	15	CUMIN SPINNER	7	67.5	0:10.88	0:13.06 [4]	5.14L	0:36.89	+1
		Cody Collis		1400m	1400m	(0:13.06)			
9	13	LITTLE SHOW	11	65.0	0:11.32	0:12.84 [9]	5.44L	0:35.89	+7
		Georgina Cartwright		1400m	1400m	(0:12.84)			
10	2	ALL THE SHOPS	17	65.8	0:11.03	0:13.56 [2]	7.04L	0:37.07	+8
		Ashley Butler		1400m	1400m	(0:13.56)			

Scratched: The Love Rocket (#6), Lucky Jess (#16), Glide On By (#18), Whatjeudoin' (#22), Ruffin' It (#23), Replace The Ace (#19), Orca (#20)

Report Created: Fri 12 July 2024 17:06 GMT+10 (Note: Timing is based on position data)

- [] Ranking at each section and finish
- -:--- No data available at this section

NA No data available

SCNSaddle cloth numberDNFDid not finish

**DNT** Did not track



Page 3/20



## Race 9: GREAT NORTHERN BENCHMARK 55 Handicap - 1600m

12 July 2024 - 16:46



### Track Rating: Soft 5, Weather: Fine, Rail Position: +2.5m Entire

Sectio Field		;				200m 0:12.67 (0:12.67)			Last 600m 0:00.00	
Rank	TAB	Horse/Jockey	Barrier	Top Speed [km/h]	Fastest Section	Margin	Margin			Distance Travelled [m]
11	21	DESERT GRIT	18	Data was not		-(,	7.28L		-(,	
		Jackson Murphy		tracked for t	his horse					
12	11	SHOUTS ALL DAY	10	65.2	0:11.15	0:12.90 [14]	8.48L		0:36.58	+6
		Les Tilley		1400m	1400m	(0:12.90)				
13	5	I'M BLUEY	4	66.2	0:11.19	0:13.18 [11]	8.91L		0:36.93	+4
		Justin Stanley		1200m	1400m	(0:13.18)				
14	8	SON OF SATONO	20	67.2	0:10.91	0:13.66 [12]	11.95L		0:38.02	+4
		Robbie Dolan		Overall	1400m	(0:13.66)				
15	14	FRIJOLES	5	65.4	0:11.17	0:13.40 [15]	11.95L		0:37.39	+3
		Sean Cormack		1400m	1400m	(0:13.40)				
16	12	FLAMENCO ROSE	6	65.3	0:11.27	0:14.82 [13]	18.86L		0:38.36	+10
		Ryan Wiggins		1400m	1400m	(0:14.82)				

Scratched: The Love Rocket (#6), Lucky Jess (#16), Glide On By (#18), Whatjeudoin' (#22), Ruffin' It (#23), Replace The Ace (#19), Orca (#20)

Report Created: Fri 12 July 2024 17:06 GMT+10 (Note: Timing is based on position data)

[] Ranking at each section and finish

-:--- No data available at this section

NA No data available

SCNSaddle cloth numberDNFDid not finishDNTDid not track



Page 4/20

Horse/Jockey Name	Free Carry	
Final Rank	1	$\sim$
Fastest Section Time (Section)	0:10.91 (1400m)	Ũ
Top Speed [km/h] (Section)	67.6 (1400m)	RACING
Race State	Finished	QUEENSLAND



Track Rating: Soft 5, Weather: Fine, Rail Position: +2.5m Entire

Section	Overall	1400m	1200m	1000m	800m	600m	400m	200m					
Section Times	1:35.38 [1] (0:12.83)	1:22.55 [2] (0:10.91)	1:11.64 [1] (0:11.39)	1:00.25 [2] (0:11.74)	0:48.51 [2] (0:12.35)	0:36.16 [1] (0:11.77)	0:24.39 [1] (0:11.72)	0:12.67 [1] (0:12.67)					
Average Speed [km/h]	56.2	66.0	63.2	61.1	58.0	61.1	61.5	57.3					
Top Speed [km/h]	66.6	67.6	64.2	62.9	59.3	62.9	62.7	59.8					
Avg. Dist. to Rail [m]	3.3	1.0	0.6	0.5	0.6	1.0	2.2	3.2					
Avg. Stride Freq. [Hz]	2.2	2.3	2.2	2.2	2.1	2.2	2.3	2.2					
Avg. Stride Length [m]	6.8	8.1	7.9	7.7	7.5	7.7	7.6	7.2					
01 5 -5-2 10		-1 66	-1	.2	-1		-1 58	-1	61.1	-1-61.5		-1 57.3	<ul> <li>80 Average</li> <li>60 Speed [kn</li> <li>20 0</li> </ul>
1400m	1300m	1200m 1	100m 100	0m 900m	800m	700m	600m	500m	400m 300	)m 200m	100m	0m	
2.5 2.5 2 4 3 4 3 5 4 5 8 5 8 5 4 5 7 4 7 7 4 7 7 4 7 7 4 7 7 4 7 7 7 7		8.1	[7	2.2	7.7	2	2.1		2.2	7.6		7.2	<b>Avg. Stride Length</b> 2 2 0
1400m	1300m	1200m	100m 10	00m 900ı	m 800m	700m	600m	500m	400m 30	00m 200m	100m	0m	

Report Created: Fri 12 July 2024 17:06 GMT+10

[] Ranking at each section and finish

-:--- No data available at this section

NA No data available



Page 5/20

1	

Horse/Jockey Name	General Wolffe	
Final Rank	2	
Fastest Section Time (Section)	0:11.16 (600m)	Ú
Top Speed [km/h] (Section)	66.1 (600m)	RACING
Race State	Finished	QUEENSLAND

**Rockhampton QLD Professional** Race 9: GREAT NORTHERN BENCHMARK 55 Handicap -1600m 12 July 2024 - 16:46



Track Rating: Soft 5, Weather: Fine, Rail Position: +2.5m Entire



Report Created: Fri 12 July 2024 17:06 GMT+10

[] Ranking at each section and finish

No data available at this section -0----

No data available NA



Page 6/20

Horse/Jockey Name	Visual Element	
Final Rank	3	
Fastest Section Time (Section)	0:11.22 (1400m)	Ú
Top Speed [km/h] (Section)	65.7 (1400m)	RACING
Race State	Finished	QUEENSLAND



Track Rating: Soft 5, Weather: Fine, Rail Position: +2.5m Entire



Report Created: Fri 12 July 2024 17:06 GMT+10

[] Ranking at each section and finish

-:--- No data available at this section

NA No data available



Page 7/20

Horse/Jockey Name	Gold Witness	
Final Rank	4	
Fastest Section Time (Section)	0:11.22 (600m)	Ú
Top Speed [km/h] (Section)	64.9 (600m)	RACING
Race State	Finished	QUEENSLAND



Track Rating: Soft 5, Weather: Fine, Rail Position: +2.5m Entire



Report Created: Fri 12 July 2024 17:06 GMT+10

[] Ranking at each section and finish

-:--- No data available at this section

NA No data available



Page 8/20

1	

Horse/Jockey Name	City Playboy	
Final Rank	5	
Fastest Section Time (Section)	0:11.00 (1400m)	Ũ
Top Speed [km/h] (Section)	66.5 (1400m)	RACING
Race State	Finished	QUEENSLAND



Track Rating: Soft 5, Weather: Fine, Rail Position: +2.5m Entire

Section	Overall	1400m	1200m	1000m	800m	600m	400m	200m					
Section Times	1:35.84 [5] (0:12.81)	1:23.03 [1] (0:11.00)	1:12.03 [3] (0:11.43)	1:00.60 [3] (0:11.84)	0:48.76 [3] (0:12.39)	0:36.37 [4] (0:11.69)	0:24.68 [3] (0:11.92)	0:12.76 [3] (0:12.76)					
Average Speed [km/h]	56.2	65.5	62.9	60.8	59.6	61.7	60.4	56.9					
Top Speed [km/h]	66.4	66.5	64.0	62.4	60.8	62.6	62.7	59.0					
Avg. Dist. to Rail [m]	7.5	0.8	0.3	0.5	3.0	4.2	4.1	4.6					
Avg. Stride Freq. [Hz]	2.3	2.3	2.3	2.2	2.2	2.3	2.3	2.2					
Avg. Stride Length [m]	6.6	7.8	7.7	7.6	7.4	7.5	7.4	7.2					
0		65.5	62	.9	60.8		59.6		61.7	-1	4		<ul> <li>80 Average Speed [kn</li> <li>20 0</li> </ul>
1400m	1300m	1200m 1	100m 100	0m 900m	n 800m	700m	600m	500m 4	400m 3	00m 200	m 100m	0m	
<b>Add: Add: Add:Add: Add: Ad</b>	.3	7.8		2.3	7.6	2.2	7.4		7.5	7	.4	7.2	<b>Avg. Stride Length</b> 2 0
<b>4</b> 1400m	1300m	1200m 1	100m 10	00m 900i	m 800m	700m	600m	500m	400m	300m 20	0m 100m	0m	

Report Created: Fri 12 July 2024 17:06 GMT+10

[] Ranking at each section and finish

-:--- No data available at this section

NA No data available



Page 9/20

1	

Horse/Jockey Name	Motamayiz	
Final Rank	6	
Fastest Section Time (Section)	0:10.95 (1400m)	Ũ
Top Speed [km/h] (Section)	66.7 (1400m)	RACING
Race State	Finished	QUEENSLAND



Track Rating: Soft 5, Weather: Fine, Rail Position: +2.5m Entire

Section	I	Overall	1400m	1200m	1000m	800m	600m	400m	200m					
Section Tin	nes	1:36.11 [6] (0:13.17)	1:22.94 [6] (0:10.95)	1:11.99 [6] (0:11.59)	1:00.40 [6] (0:11.80)	0:48.60 [6] (0:12.19)	0:36.41 [6] (0:11.80)	0:24.61 [7] (0:11.77)	0:12.84 [6] (0:12.84)					
Average Speed	i [km/h]	54.7	65.8	62.1	60.7	59.8	61.1	61.1	56.5					
Top Speed [k	km/h]	64.8	66.7	63.6	62.6	60.6	62.4	62.4	59.0					
Avg. Dist. to R	tail [m]	0.5	0.9	1.0	0.7	1.4	3.5	5.3	5.7					
Avg. Stride Fre	əq. [Hz]	2.3	2.3	2.3	2.2	2.3	2.3	2.3	2.2					
Avg. Stride Len	ngth [m]	6.4	7.8	7.2	7.2	7.0	7.3	7.2	6.9					
5 - 0 5 - 10 10 - 15 - 10 15 - 20 - 20 25 - 25	54.7		65.8	-1		-1		59.8		61.1	-1			<ul> <li>80</li> <li>Average Speed [km</li> <li>20</li> <li>0</li> </ul>
	1400m	1300m	1200m 1	100m 100	0m 900m	n 800m	700m	600m	500m ·	400m 3	00m 20	0m 100m	o Om	
2.5 2 2 1.5 1.5 0.5 0	6.4		7.8		2.3	7.2	.2	2.3		7.3		7.2	6.9	8 6 6 4 Length
	1400m	1300m	1200m 1	100m 10	00m 900ı	m 800m	700m	600m	500m	400m	300m 2	00m 100	m Om	

Report Created: Fri 12 July 2024 17:06 GMT+10

[] Ranking at each section and finish

-:--- No data available at this section

NA No data available



Page 10/20

1	

Horse/Jockey Name	Parisian Lady	
Final Rank	7	
Fastest Section Time (Section)	0:11.07 (1400m)	Ũ
Top Speed [km/h] (Section)	66.7 (1400m)	RACING
Race State	Finished	QUEENSLAND



Track Rating: Soft 5, Weather: Fine, Rail Position: +2.5m Entire

Section		Overall	1400m	1200m	1000m	800m	600m	400m	200m					
Section Times		:36.15 [7] (0:13.30)	1:22.85 [7] (0:11.07)	1:11.78 [7] (0:11.42)	1:00.36 [7] (0:11.81)	0:48.55 [7] (0:12.12)	0:36.43 [7] (0:11.74)	0:24.69 [6] (0:11.90)	0:12.79 [8] (0:12.79)					
Average Speed [k	m/h]	54.0	65.1	63.0	61.0	60.2	61.4	60.5	56.7					
Top Speed [km/	′h]	62.9	66.7	66.3	63.6	60.8	62.3	62.4	58.6					
Avg. Dist. to Rail	[m]	1.1	0.6	0.2	0.3	1.6	3.9	5.5	7.0					
Avg. Stride Freq.	[Hz]	2.2	2.3	2.3	2.2	2.3	2.3	2.3	2.2					
Avg. Stride Length	n [m]	6.6	7.8	7.6	7.4	7.3	7.4	7.4	7.1					
0 1 5 - 0 10 - 15 20 - 20 25 - 21	54		1	-1	3	-1		-1	-1	61.4	-1		1 56.7	80 Average 60 40 Speed [km
14	00m 1	.300m	1200m 1	100m 100	0m 900m	800m	700m	600m	500m	400m 30	0m 200m	100m	0m	
2.5 - <b>Yang Fred</b> <b>Avg</b> <b>Avg</b> <b>Avg</b> <b>Avg</b> <b>Avg</b> <b>Avg</b> <b>Avg</b> <b>Avg</b> <b>Avg</b> <b>Avg</b> <b>Avg</b> <b>Avg</b> <b>Avg</b> <b>Avg</b> <b>Avg</b> <b>Avg</b> <b>Avg</b> <b>Avg</b> <b>Avg</b> <b>Avg</b> <b>Avg</b> <b>Avg</b> <b>Avg</b> <b>Avg</b> <b>Avg</b> <b>Avg</b> <b>Avg</b> <b>Avg</b> <b>Avg</b> <b>Avg</b> <b>Avg</b> <b>Avg</b> <b>Avg</b> <b>Avg</b> <b>Avg</b> <b>Avg</b> <b>Avg</b> <b>Avg</b> <b>Avg</b> <b>Avg</b> <b>Avg</b> <b>Avg</b> <b>Avg</b> <b>Avg</b> <b>Avg</b> <b>Avg</b> <b>Avg</b> <b>Avg</b> <b>Avg</b> <b>Avg</b> <b>Avg</b> <b>Avg</b> <b>Avg</b> <b>Avg</b> <b>Avg</b> <b>Avg</b> <b>Avg</b> <b>Avg</b> <b>Avg</b> <b>Avg</b> <b>Avg</b> <b>Avg</b> <b>Avg</b> <b>Avg</b> <b>Avg</b> <b>Avg</b> <b>Avg</b> <b>Avg</b> <b>Avg</b> <b>Avg</b> <b>Avg</b> <b>Avg</b> <b>Avg</b> <b>Avg</b> <b>Avg</b> <b>Avg</b> <b>Avg</b> <b>Avg</b> <b>Avg</b> <b>Avg</b> <b>Avg</b> <b>Avg</b> <b>Avg</b> <b>Avg</b> <b>Avg</b> <b>Avg</b> <b>Avg</b> <b>Avg</b> <b>Avg</b> <b>Avg</b> <b>Avg</b> <b>Avg</b> <b>Avg</b> <b>Avg</b> <b>Avg</b> <b>Avg</b> <b>Avg</b> <b>Avg</b> <b>Avg</b> <b>Avg</b> <b>Avg</b> <b>Avg</b> <b>Avg</b> <b>Avg</b> <b>Avg</b> <b>Avg</b> <b>Avg</b> <b>Avg</b> <b>Avg</b> <b>Avg</b> <b>Avg</b> <b>Avg</b> <b>Avg</b> <b>Avg</b> <b>Avg</b> <b>Avg</b> <b>Avg</b> <b>Avg</b> <b>Avg</b> <b>Avg</b> <b>Avg</b> <b>Avg</b> <b>Avg</b> <b>Avg</b> <b>Avg</b> <b>Avg</b> <b>Avg</b> <b>Avg</b> <b>Avg</b> <b>Avg</b> <b>Avg</b> <b>Avg</b> <b>Avg</b> <b>Avg</b> <b>Avg</b> <b>Avg</b> <b>Avg</b> <b>Avg</b> <b>Avg</b> <b>Avg</b> <b>Avg</b> <b>Avg</b> <b>Avg</b> <b>Avg</b> <b>Avg</b> <b>Avg</b> <b>Avg</b> <b>Avg</b> <b>Avg</b> <b>Avg</b> <b>Avg</b> <b>Avg</b> <b>Avg</b> <b>Avg</b> <b>Avg</b> <b>Avg</b> <b>Avg</b> <b>Avg</b> <b>Avg</b> <b>Avg</b> <b>Avg</b> <b>Avg</b> <b>Avg</b> <b>Avg</b> <b>Avg</b> <b>Avg</b> <b>Avg</b> <b>Avg</b> <b>Avg</b> <b>Avg</b> <b>Avg</b> <b>Avg</b> <b>Avg</b> <b>Avg</b> <b>Avg</b> <b>Avg</b> <b>Avg</b> <b>Avg</b> <b>Avg</b> <b>Avg</b> <b>Avg</b> <b>Avg</b> <b>Avg</b> <b>Avg</b> <b>Avg</b> <b>Avg</b> <b>Avg</b> <b>Avg</b> <b>Avg</b> <b>Avg</b> <b>Avg</b> <b>Avg</b> <b>Avg</b> <b>Avg</b> <b>Avg</b> <b>Avg</b> <b>Avg</b> <b>Avg</b> <b>Avg</b> <b>Avg</b> <b>Avg</b> <b>Avg</b> <b>Avg</b> <b>Avg</b> <b>Avg</b> <b>Avg</b> <b>Avg</b> <b>Avg</b> <b>Avg</b> <b>Avg</b> <b>Avg</b> <b>Avg</b> <b>Avg</b> <b>Avg</b> <b>Avg</b> <b>Avg</b> <b>Avg</b> <b>Avg</b> <b>Avg</b> <b>Avg</b> <b>Avg</b> <b>Avg</b> <b>Avg</b> <b>Avg</b> <b>Avg</b> <b>Avg</b> <b>Avg</b> <b>Avg</b> <b>Avg</b> <b>Avg</b> <b>Avg</b> <b>Avg</b> <b>Avg</b> <b>Avg</b> <b>Avg</b> <b>Avg</b> <b>Avg</b> <b>Avg</b> <b>Avg</b> <b>Avg</b> <b>Avg</b> <b>Avg</b> <b>Avg</b> <b>Avg</b> <b>Avg</b> <b>Avg</b> <b>Avg</b> <b>Avg</b> <b>Avg</b> <b>Avg</b> <b>Avg</b> <b>Avg</b> <b>Avg</b> <b>Avg</b> <b>Avg</b> <b>Avg</b> <b>Avg</b> <b>Avg</b> <b>Avg</b> <b>Avg</b> <b>Avg</b> <b>Avg</b> <b>Avg</b> <b>Avg</b> <b>Avg</b> <b>Avg</b> <b>Avg</b> <b>Avg</b> <b>Avg</b> <b>Avg</b> <b>Avg</b> <b>Avg</b> <b>Avg</b> <b>Avg</b> <b>Avg</b> <b>Avg</b> <b>Avg</b> <b>Avg</b> <b>Avg</b> <b>Avg</b> <b>Avg</b> <b>Avg</b> <b>Avg</b> <b>Avg</b> <b>Avg</b> <b>Avg</b> <b>Avg</b> <b>Avg</b> <b>Avg</b> <b>Av</b>	6.6		7.8		2.3	7.4	2.2	7.3		7.4	7.4	2.3	7.1	<b>Avg. Stride Length</b> 4 2 2 0
	400m	1300m	1200m 1	.100m 10	00m 900r	m 800m	700m	600m	500m	400m 3	00m 200n	n 100m	0m	

Report Created: Fri 12 July 2024 17:06 GMT+10

[] Ranking at each section and finish

-:--- No data available at this section

NA No data available



Page 11/20

Horse/Jockey Name	Cumin Spinner	
Final Rank	8	
Fastest Section Time (Section)	0:10.88 (1400m)	Ũ
Top Speed [km/h] (Section)	67.5 (1400m)	RACING
Race State	Finished	QUEENSLAND



Track Rating: Soft 5, Weather: Fine, Rail Position: +2.5m Entire

Section	O	verall	1400m	1200m	1000m	800m	600m	400m	200m					
Section Times	1:36 (0:	6.25 [8] 13.06)	1:23.19 [5] (0:10.88)	1:12.31 [4] (0:11.43)	1:00.88 [4] (0:11.85)	0:49.03 [4] (0:12.14)	0:36.89 [2] (0:11.81)	0:25.08 [4] (0:12.02)	0:13.06 [4] (0:13.06)					
Average Speed [km	ı/h] <del>(</del>	55.1	66.3	62.9	60.6	59.1	61.0	60.0	55.6					
Top Speed [km/h	] 6	64.9	67.5	64.0	64.1	60.0	62.2	61.9	58.9					
Avg. Dist. to Rail [	m]	2.3	0.5	0.3	0.7	0.6	1.3	2.5	4.0					
Avg. Stride Freq. [H	lz]	2.3	2.3	2.3	2.2	2.2	2.3	2.3	2.2					
Avg. Stride Length	[m]	6.6	7.9	7.5	7.5	7.5	7.4	7.3	7.0					
0	1		1 66.3	62	.9	60.6		59.1		61	-1		-1	<ul> <li>80</li> <li>60</li> <li>60</li> <li>40</li> <li>20</li> <li>0</li> <li>1</li> </ul>
140	0m 130	)0m	1200m 1	100m 100	0m 900m	800m	700m	600m	500m	400m 300	0m 200m	100m	0m	
H 2 -	.6		7.9	7	2.3	7.5	2	7.5		2.3	7.3	.3	2.2	<b>Avg. Stride Length</b> 2 2 0
	)0m 13	00m	1200m 1	100m 10	00m 900r	m 800m	700m	600m	500m	400m 30	00m 200m	100m	0m	

Report Created: Fri 12 July 2024 17:06 GMT+10

[] Ranking at each section and finish

-:--- No data available at this section

NA No data available



Page 12/20

1	

Horse/Jockey Name	Little Show	
Final Rank	9	
Fastest Section Time (Section)	0:11.32 (1400m)	Ũ
Top Speed [km/h] (Section)	65.0 (1400m)	RACING
Race State	Finished	QUEENSLAND



Page 13/20

data processed by

Track Rating: Soft 5, Weather: Fine, Rail Position: +2.5m Entire



Report Created: Fri 12 July 2024 17:06 GMT+10

[] Ranking at each section and finish

-:--- No data available at this section

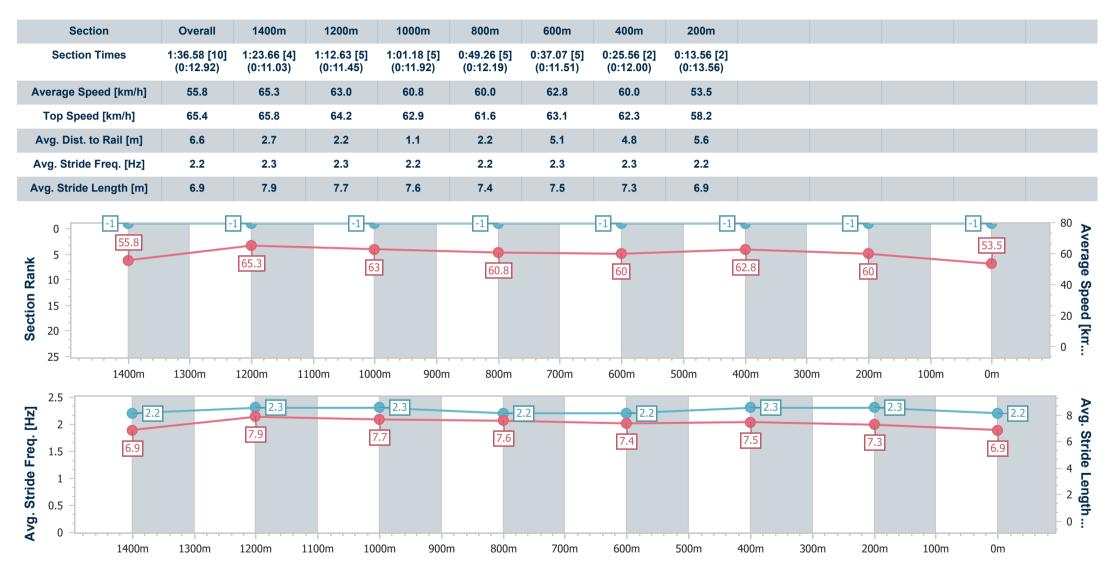
NA No data available

1	

Horse/Jockey Name	All The Shops	
Final Rank	10	
Fastest Section Time (Section)	0:11.03 (1400m)	Ú
Top Speed [km/h] (Section)	65.8 (1400m)	RACING
Race State	Finished	QUEENSLAND



Track Rating: Soft 5, Weather: Fine, Rail Position: +2.5m Entire



Report Created: Fri 12 July 2024 17:06 GMT+10

[] Ranking at each section and finish

-:--- No data available at this section

NA No data available



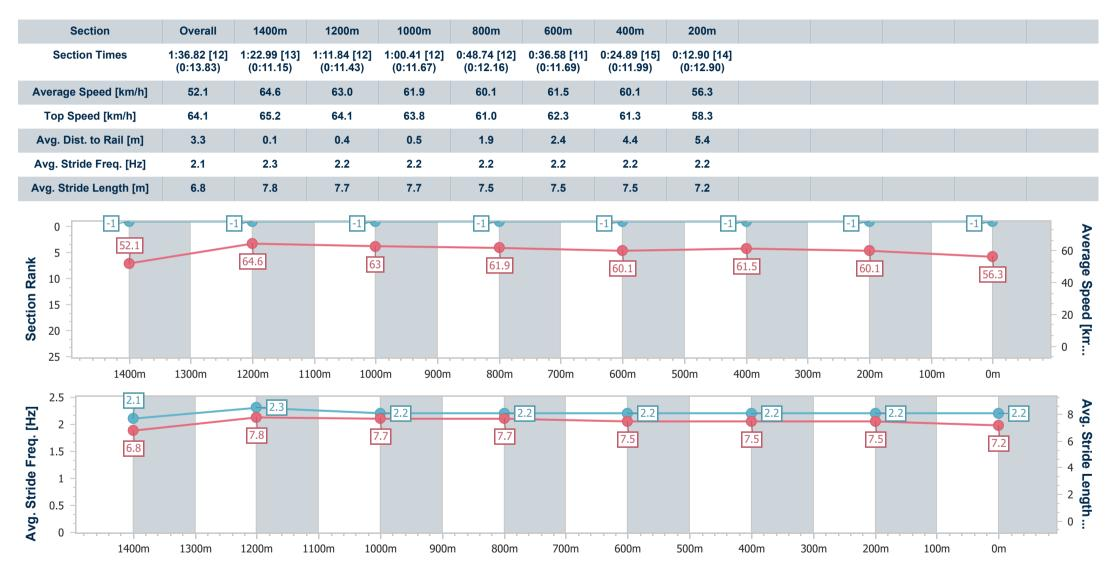
Page 14/20

1	

Horse/Jockey Name	Shouts All Day	
Final Rank	12	
Fastest Section Time (Section)	0:11.15 (1400m)	Ũ
Top Speed [km/h] (Section)	65.2 (1400m)	RACING
Race State	Finished	QUEENSLAND



Track Rating: Soft 5, Weather: Fine, Rail Position: +2.5m Entire



Report Created: Fri 12 July 2024 17:06 GMT+10

[] Ranking at each section and finish

-:--- No data available at this section

NA No data available



Page 15/20

Horse/Jockey Name	I'm Bluey	
Final Rank	13	
Fastest Section Time (Section)	0:11.19 (1400m)	Ũ
Top Speed [km/h] (Section)	66.2 (1200m)	RACING
Race State	Finished	QUEENSLAND





Track Rating: Soft 5, Weather: Fine, Rail Position: +2.5m Entire

Section	Overall	1400m	1200m	1000m	800m	600m	400m	200m						
Section Times	1:36.90 [13] (0:13.41)	1:23.49 [8] (0:11.19)	1:12.30 [8] (0:11.45)	1:00.85 [8] (0:11.72)	0:49.13 [8] (0:12.20)	0:36.93 [8] (0:11.71)	0:25.22 [9] (0:12.04)	0:13.18 [11] (0:13.18)						
Average Speed [km/h]	53.7	64.3	62.9	61.3	59.8	61.6	59.8	55.1						
Top Speed [km/h]	62.6	65.4	66.2	63.8	60.9	62.2	61.8	57.7						
Avg. Dist. to Rail [m]	0.8	0.2	0.3	0.4	1.5	3.7	5.5	6.9						
Avg. Stride Freq. [Hz]	2.2	2.3	2.3	2.3	2.2	2.2	2.2	2.1						
Avg. Stride Length [m]	6.5	7.6	7.6	7.4	7.4	7.6	7.5	7.1						
0 5 5 10 15 20 25 20		64.3	-1		61.3		59.8		61.6		59.8		55.1	<ul> <li>80</li> <li>Average</li> <li>60</li> <li>40</li> <li>20</li> <li>20</li> <li>1</li> <li>0</li> <li></li> </ul>
1400m	1300m	1200m 1	.100m 100	0m 900m	n 800m	700m	600m	500m	400m	300m	200m	100m	0m	
2.5 2.5 2.5 1.5 0.5 0.5	2	7.6	[	2.3	7.4	2.3	7.4		<b>2.2</b> 7.6		7.5	.2	2.1	Avg. Stride Length
														- 0

Report Created: Fri 12 July 2024 17:06 GMT+10

[] Ranking at each section and finish

-:--- No data available at this section

NA No data available



Page 16/20

Horse/Jockey Name	Son Of Satono	
Final Rank	14	
Fastest Section Time (Section)	0:10.91 (1400m)	Ũ
Top Speed [km/h] (Section)	67.2 (Overall)	RACING
Race State	Finished	QUEENSLAND



Track Rating: Soft 5, Weather: Fine, Rail Position: +2.5m Entire

Section	Overall	1400m	1200m	1000m	800m	600m	400m	200m					
Section Times	1:37.41 [14] (0:12.87)	1:24.54 [3] (0:10.91)	1:13.63 [2] (0:11.34)	1:02.29 [1] (0:11.72)	0:50.57 [1] (0:12.55)	0:38.02 [3] (0:11.94)	0:26.08 [5] (0:12.42)	0:13.66 [12] (0:13.66)					
Average Speed [km/h]	56.1	65.9	63.7	61.3	57.9	60.2	58.0	53.1					
Top Speed [km/h]	67.2	66.8	64.8	63.8	59.4	62.0	61.5	56.8					
Avg. Dist. to Rail [m]	10.0	3.5	1.9	0.8	1.2	1.2	3.2	4.4					
Avg. Stride Freq. [Hz]	2.3	2.3	2.3	2.2	2.2	2.3	2.2	2.1					
Avg. Stride Length [m]	6.5	7.8	7.7	7.7	7.3	7.4	7.4	7.1					
01 5 - 56.1 10 - 15 - 20 - 25 - 25 - 25 - 25 - 25 - 25 - 2		65.9	-1	.7	-1		57.9		60.2	-1			<ul> <li>80</li> <li>Average Speed [kn:</li> <li>20</li> <li>0</li> </ul>
1400m 2.5 2.5 2	1300m	1200m 1	100m 100	0m 900m		700m	600m	500m 4	400m 300		100m	0m	8 <b>Avg</b>
Adg. Stride Freq. [Hz]		7.8	2	7.7	7.7		7.3		7.4	7.4		7.1	- 4 Length
<b>4</b> 0 1400m	1300m	1200m 1	L100m 10	00m 900i	m 800m	700m	600m	500m	400m 30	0m 200m	100m	0m	

Report Created: Fri 12 July 2024 17:06 GMT+10

[] Ranking at each section and finish

-:--- No data available at this section

NA No data available



Page 17/20

|--|

Horse/Jockey Name	Frijoles	
Final Rank	15	
Fastest Section Time (Section)	0:11.17 (1400m)	Ũ
Top Speed [km/h] (Section)	65.4 (1400m)	RACING
Race State	Finished	QUEENSLAND



Track Rating: Soft 5, Weather: Fine, Rail Position: +2.5m Entire

Section	Overall	1400m	1200m	1000m	800m	600m	400m	200m					
Section Times	1:37.41 [15] (0:13.53)	1:23.88 [9] (0:11.17)	1:12.71 [9] (0:11.44)	1:01.27 [9] (0:11.72)	0:49.55 [9] (0:12.16)	0:37.39 [9] (0:11.68)	0:25.71 [10] (0:12.31)	0:13.40 [15] (0:13.40)					
Average Speed [km/h]	53.2	64.5	62.9	61.2	59.8	61.7	58.5	54.0					
Top Speed [km/h]	63.6	65.4	64.8	63.3	60.5	62.4	60.9	56.5					
Avg. Dist. to Rail [m]	1.2	1.0	0.4	0.7	1.3	2.3	2.5	2.5					
Avg. Stride Freq. [Hz]	2.1	2.2	2.2	2.2	2.2	2.2	2.2	2.1					
Avg. Stride Length [m]	6.9	8.1	7.9	7.8	7.5	7.6	7.5	7.2					
01 53.2 10		64.5	62	.9	-1		59.8		61.7	-1		54	40 <b>Speed [kn:</b> 0 - 0
1400m	1300m	1200m 1	100m 100	0m 900m	n 800m	700m	600m	500m	400m 300	m 200m	100m	0m	
Avg. Stride Freq. [Hz]	1	8.1	2	2.2	7.8	.2	7.5		7.6	7.5	2.2	7.2	<b>Avg. Stride Length</b> 0
<b>∢</b> 0 1400m	1300m	1200m 1	L100m 10	00m 900i	m 800m	700m	600m	500m	400m 30	0m 200m	n 100m	Om	

Report Created: Fri 12 July 2024 17:06 GMT+10

[] Ranking at each section and finish

-:--- No data available at this section

NA No data available



Page 18/20

Horse/Jockey Name	Flamenco Rose	
Final Rank	16	
Fastest Section Time (Section)	0:11.27 (1400m)	Ú
Top Speed [km/h] (Section)	65.3 (1400m)	RACING
Race State	Finished	QUEENSLAND



Track Rating: Soft 5, Weather: Fine, Rail Position: +2.5m Entire



Report Created: Fri 12 July 2024 17:06 GMT+10

[] Ranking at each section and finish

-:--- No data available at this section

NA No data available



Page 19/20

Horse/Jockey Name	Desert Grit	
Final Rank	11	$\sim$
Fastest Section Time (Section)	-)	Ũ
Top Speed [km/h] (Section)		RACING
Race State	DidNotTrack	QUEENSLAND





Track Rating: Soft 5, Weather: Fine, Rail Position: +2.5m Entire

Section	Overall	1400m	1200m	1000m	800m	600m	400m	200m			
Section Times	-:	-:	-:	-:	-:	-:	-:	-:			
Average Speed [km/h]	,-		,-					,-			
Top Speed [km/h]											
Avg. Dist. to Rail [m]											
Avg. Stride Freq. [Hz]											
Avg. Stride Length [m]	,-		,-								

Report Created: Fri 12 July 2024 17:06 GMT+10

[] Ranking at each section and finish

-:--- No data available at this section

**NA** No data available



Page 20/20