

Sunshine CoastProfessional Race 1: TIARO MEATS & BACON QTIS Two-Year-Old Maiden Handicap -1000m 15 June 2025 - 12:20



Track Rating: Soft 5, Weather: Fine, Rail Position: +7m Entire

Section Field		S				Overall 0:58.65 (0:13.22)	800m 0:45.43 (0:10.88)	600m 0:34.55 (0:11.45)	400m 0:23.10 (0:11.39)	200m 0:11.71 (0:11.71)		Last 600m 0:34.55	
Rank	TAI	3 Horse/Jockey	Barrier	Top Speed [km/h]	Fastest Section						Margin		Distance Travelled [m]
1	1	JAGGERY	4	67.5	0:10.94	0:58.65 [1]	0:45.24 [4]	0:34.18 [5]	0:22.65 [6]	0:11.71 [1]	0:58.65	0:34.18	
		Jag Guthmann-Chester		800m	400m	(0:13.41)	(0:11.06)	(0:11.53)	(0:10.94)	(0:11.71)			
2	6	SPECIAL ARTIST	8	66.2	0:11.03	0:59.08 [2]	0:45.35 [10]	0:34.15 [11]	0:22.85 [10]	0:11.82 [5]	2.5L	0:34.15	-3
		Jaden Lloyd		400m	400m	(0:13.73)	(0:11.20)	(0:11.30)	(0:11.03)	(0:11.82)			
3	7	VAREJAO	1	68.4	0:10.84	0:59.19 [3]	0:45.73 [6]	0:34.89 [3]	0:23.40 [3]	0:11.90 [8]	3L	0:34.89	-4
		Kyle Wilson-Taylor		800m	800m	(0:13.46)	(0:10.84)	(0:11.49)	(0:11.50)	(0:11.90)			
4	10	CRYPTIC BEAUTY	12	66.6	0:11.11	0:59.27 [4]	0:45.82 [5]	0:34.63 [8]	0:23.01 [11]	0:11.90 [9]	3.4L	0:34.63	+6
		Angela Jones		800m	400m	(0:13.45)	(0:11.19)	(0:11.62)	(0:11.11)	(0:11.90)			
5	9	STEFFI ELECTRICA	5	67.7	0:11.16	0:59.28 [5]	0:45.67 [8]	0:34.49 [9]	0:23.16 [9]	0:12.00 [6]	3.5L	0:34.49	-2
		Andrew Mallyon		Overall	400m	(0:13.61)	(0:11.18)	(0:11.33)	(0:11.16)	(0:12.00)			
6	14	UNFAITHFUL	13	66.6	0:11.08	0:59.38 [6]	0:45.48 [12]	0:34.28 [12]	0:23.04 [12]	0:11.96 [11]	4L	0:34.28	-1
		Tiffani Brooker		600m	400m	(0:13.90)	(0:11.20)	(0:11.24)	(0:11.08)	(0:11.96)			
7	19	CASTIGLIONE	3	67.1	0:10.91	0:59.39 [7]	0:45.78 [8]	0:34.87 [6]	0:23.36 [7]	0:11.98 [10]	4.1L	0:34.87	-2
		Damien Thornton		800m	800m	(0:13.61)	(0:10.91)	(0:11.51)	(0:11.38)	(0:11.98)			
8	16	I'LLTELLYOUTONIGHT	9	69.7	0:10.88	0:59.77 [8]	0:46.55 [1]	0:35.67 [1]	0:24.22 [1]	0:12.74 [2]	6.4L	0:35.67	-3
		Cejay Graham		800m	800m	(0:13.22)	(0:10.88)	(0:11.45)	(0:11.48)	(0:12.74)			
9	5	MILDURA LAD	10	66.0	0:11.13	0:59.81 [9]	0:45.75 [13]	0:34.62 [14]	0:23.40 [13]	0:12.06 [13]	6.6L	0:34.62	-3
		Les Tilley		800m	800m	(0:14.06)	(0:11.13)	(0:11.22)	(0:11.34)	(0:12.06)			
10	12	MISHANI SENORITA	2	68.0	0:10.89	0:59.91 [10]	0:46.51 [3]	0:35.62 [2]	0:24.24 [2]	0:12.81 [3]	7L	0:35.62	-2
		Olivia Kendal		Overall	800m	(0:13.40)	(0:10.89)	(0:11.38)	(0:11.43)	(0:12.81)			

Scratched: Kachi (#11), Wally's Boy (#8), Archie Maximus (#20), Gozo (#3), Potenco (#21), Wildspitze (#15), Viper Room (#18), Goldarnie (#22)

Report Created: Sun 15 June 2025 16:16 GMT+10 (Note: Timing is based on position data)

- [] Ranking at each section and finish
- -:--.- No data available at this section

NA No data available

SCN Saddle cloth number

DNF Did not finish

DNT Did not track





Sunshine CoastProfessional Race 1: TIARO MEATS & BACON QTIS Two-Year-Old Maiden Handicap -1000m 15 June 2025 - 12:20



Track Rating: Soft 5, Weather: Fine, Rail Position: +7m Entire

Sectio Field 1		5				Overall 0:58.65 (0:13.22)	800m 0:45.43 (0:10.88)	600m 0:34.55 (0:11.45)	400m 0:23.10 (0:11.39)	200m 0:11.71 (0:11.71)		Last 600m 0:34.55	
Rank	TAE	B Horse/Jockey	Barrier	Top Speed [km/h]	Fastest Section						Margin		Distance Travelled [m]
11	13	UNCLOTHED	7	68.0	0:11.00	0:59.92 [11]	0:46.35 [7]	0:35.35 [7]	0:24.02 [5]	0:12.72 [4]	7.1L	0:35.35	-1
		Michael Rodd		Overall	800m	(0:13.57)	(0:11.00)	(0:11.33)	(0:11.30)	(0:12.72)			
12	2	CHANCE DE LUNE	14	66.4	0:11.05	0:59.97 [12]	0:45.87 [14]	0:34.82 [13]	0:23.51 [14]	0:12.18 [14]	7.3L	0:34.82	-2
		Robbie Dolan		800m	800m	(0:14.10)	(0:11.05)	(0:11.31)	(0:11.33)	(0:12.18)			
13	17	VEGA NOVA	6	67.3	0:10.98	1:00.31 [13]	0:46.96 [2]	0:35.98 [4]	0:24.47 [4]	0:13.03 [6]	9.1L	0:35.98	-2
		Emily Lang		800m	800m	(0:13.35)	(0:10.98)	(0:11.51)	(0:11.44)	(0:13.03)			
14	4	HELLUVAPUNCH	11	66.4	0:11.01	1:00.33 [14]	0:46.54 [11]	0:35.53 [10]	0:24.29 [8]	0:12.68 [12]	9.2L	0:35.53	-3
		Bailey Wheeler		800m	800m	(0:13.79)	(0:11.01)	(0:11.24)	(0:11.61)	(0:12.68)			

Scratched: Kachi (#11), Wally's Boy (#8), Archie Maximus (#20), Gozo (#3), Potenco (#21), Wildspitze (#15), Viper Room (#18), Goldarnie (#22)

Report Created: Sun 15 June 2025 16:16 GMT+10 (Note: Timing is based on position data)

- [] Ranking at each section and finish
- -:--- No data available at this section

NA No data available

SCN Saddle cloth number DNF Did not finish

DNT Did not track



Page 2/16

Horse/Jockey Name	Jaggery
Final Rank	1
Fastest Section Time (Section)	0:10.94 (400m)
Top Speed [km/h] (Section)	67.5 (800m)
Race State	Finished



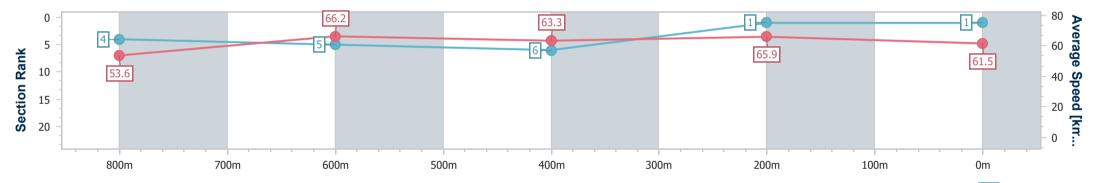
Race 1: TIARO MEATS & BACON QTIS Two-Year-Old Maiden Handicap - 1000m

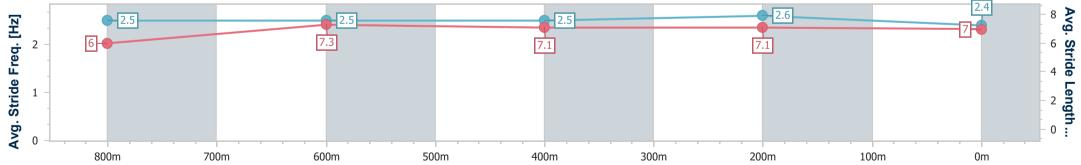


15 June 2025 - 12:20 Track Rating: Soft 5, Weather: Fine, Rail Position: +7m Entire

Section	Overall	800m	600m	400m	200m				
Section Times	0:58.65 [1] (0:13.41)	0:45.24 [4] (0:11.06)	0:34.18 [5] (0:11.53)	0:22.65 [6] (0:10.94)	0:11.71 [1] (0:11.71)				
Average Speed [km/h]	53.6	66.2	63.3	65.9	61.5				
Top Speed [km/h]	67.2	67.5	65.2	67.4	64.4				
Avg. Dist. to Rail [m]	4.0	3.1	2.7	3.2	3.3				
Avg. Stride Freq. [Hz]	2.5	2.5	2.5	2.6	2.4				
Avg. Stride Length [m]	6.0	7.3	7.1	7.1	7.0				

RACING





Report Created: Sun 15 June 2025 16:16 GMT+10

[] Ranking at each section and finish

-:--- No data available at this section

NA No data available



Page 3/16

Horse/Jockey Name	Special Artist							
Final Rank	2							
Fastest Section Time (Section)	0:11.03 (400m)							
Top Speed [km/h] (Section)	66.2 (400m)							
Race State	Finished							



Race 1: TIARO MEATS & BACON QTIS Two-Year-Old Maiden Handicap - 1000m



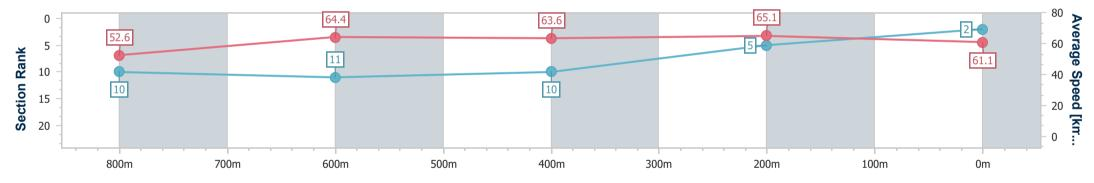
Page 4/16

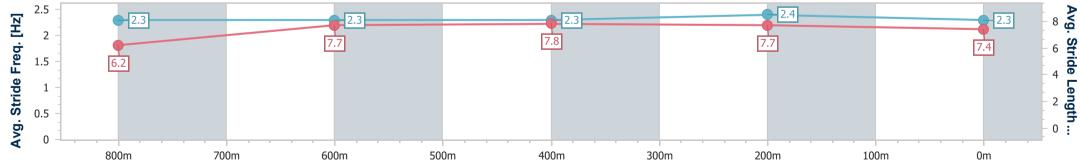
TRIPLESDATA

15 June 2025 - 12:20 Track Rating: Soft 5, Weather: Fine, Rail Position: +7m Entire

data processed by

Section	Overall	800m	600m	400m	200m				
Section Times	0:59.08 [2] (0:13.73)	0:45.35 [10] (0:11.20)	0:34.15 [11] (0:11.30)	0:22.85 [10] (0:11.03)	0:11.82 [5] (0:11.82)				
Average Speed [km/h]	52.6	64.4	63.6	65.1	61.1				
Top Speed [km/h]	65.6	65.7	65.4	66.2	64.5				
Avg. Dist. to Rail [m]	8.0	2.3	0.6	2.5	4.8				
Avg. Stride Freq. [Hz]	2.3	2.3	2.3	2.4	2.3				
Avg. Stride Length [m]	6.2	7.7	7.8	7.7	7.4				





Report Created: Sun 15 June 2025 16:16 GMT+10

[] Ranking at each section and finish

No data available at this section -0----

Horse/Jockey Name	Varejao
Final Rank	3
Fastest Section Time (Section)	0:10.84 (800m)
Top Speed [km/h] (Section)	68.4 (800m)
Race State	Finished



Race 1: TIARO MEATS & BACON QTIS Two-Year-Old Maiden Handicap - 1000m 15 June 2025 - 12:20



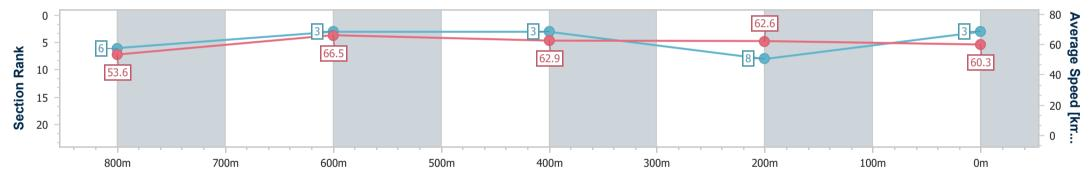
Page 5/16

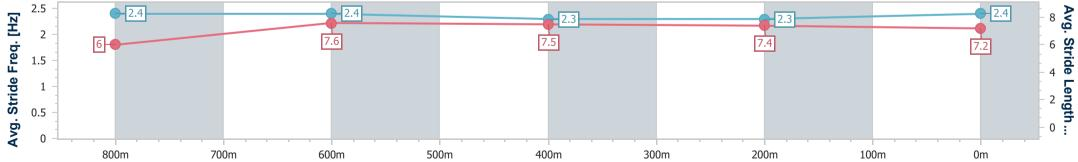
TRIPLESDATA

Track Rating: Soft 5, Weather: Fine, Rail Position: +7m Entire

data processed by

Section	Overall	800m	600m	400m	200m				
Section Times	0:59.19 [3] (0:13.46)	0:45.73 [6] (0:10.84)	0:34.89 [3] (0:11.49)	0:23.40 [3] (0:11.50)	0:11.90 [8] (0:11.90)				
Average Speed [km/h]	53.6	66.5	62.9	62.6	60.3				
Top Speed [km/h]	68.2	68.4	64.7	63.9	62.8				
Avg. Dist. to Rail [m]	3.0	1.3	0.2	1.5	1.4				
Avg. Stride Freq. [Hz]	2.4	2.4	2.3	2.3	2.4				
Avg. Stride Length [m]	6.0	7.6	7.5	7.4	7.2				





Report Created: Sun 15 June 2025 16:16 GMT+10

[] Ranking at each section and finish

No data available at this section -0----

7

Horse/Jockey Name	Cryptic Beauty
Final Rank	4
Fastest Section Time (Section)	0:11.11 (400m)
Top Speed [km/h] (Section)	66.6 (800m)
Race State	Finished



Race 1: TIARO MEATS & BACON QTIS Two-Year-Old Maiden Handicap - 1000m 15 June 2025 - 12:20



Page 6/16

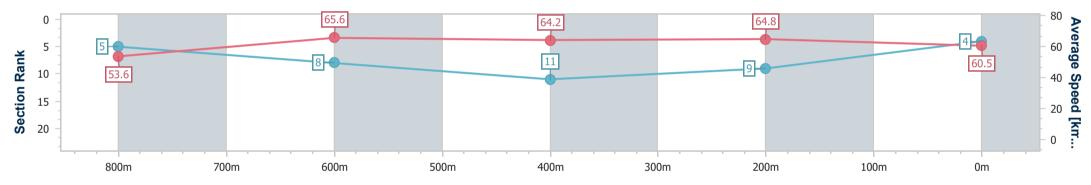
TRIPLESDATA

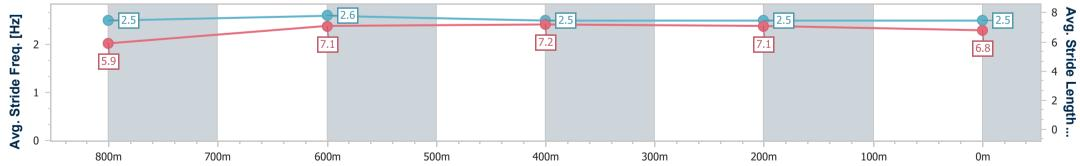
Track Rating: Soft 5, Weather: Fine, Rail Position: +7m Entire

data processed by

Section	Overall	800m	600m	400m	200m				
Section Times	0:59.27 [4] (0:13.45)	0:45.82 [5] (0:11.19)	0:34.63 [8] (0:11.62)	0:23.01 [11] (0:11.11)	0:11.90 [9] (0:11.90)				
Average Speed [km/h]	53.6	65.6	64.2	64.8	60.5				
Top Speed [km/h]	66.5	66.6	65.9	66.3	62.8				
Avg. Dist. to Rail [m]	11.0	5.1	5.9	9.1	8.9				
Avg. Stride Freq. [Hz]	2.5	2.6	2.5	2.5	2.5				
Avg. Stride Length [m]	5.9	7.1	7.2	7.1	6.8				

RACING



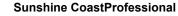


Report Created: Sun 15 June 2025 16:16 GMT+10

[] Ranking at each section and finish

No data available at this section -0----

Horse/Jockey Name	Steffi Electrica
Final Rank	5
Fastest Section Time (Section)	0:11.16 (400m)
Top Speed [km/h] (Section)	67.7 (Overall)
Race State	Finished



Race 1: TIARO MEATS & BACON QTIS Two-Year-Old Maiden Handicap - 1000m



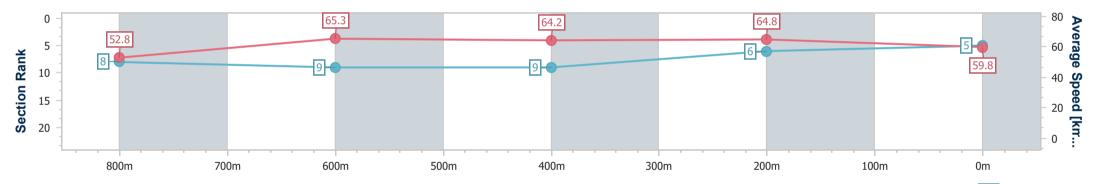
Page 7/16

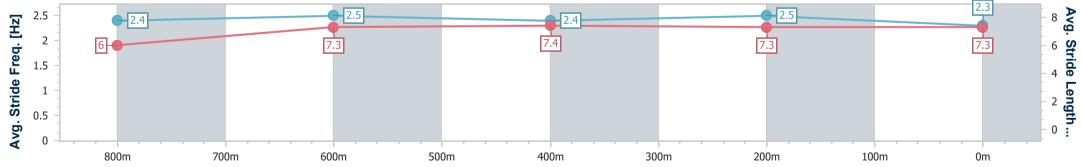
TRIPLESDATA

15 June 2025 - 12:20 Track Rating: Soft 5, Weather: Fine, Rail Position: +7m Entire

data processed by

Section	Overall	800m	600m	400m	200m				
Section Times	0:59.28 [5] (0:13.61)	0:45.67 [8] (0:11.18)	0:34.49 [9] (0:11.33)	0:23.16 [9] (0:11.16)	0:12.00 [6] (0:12.00)				
Average Speed [km/h]	52.8	65.3	64.2	64.8	59.8				
Top Speed [km/h]	67.7	67.4	65.9	65.0	62.3				
Avg. Dist. to Rail [m]	5.6	3.1	2.2	7.2	7.3				
Avg. Stride Freq. [Hz]	2.4	2.5	2.4	2.5	2.3				
Avg. Stride Length [m]	6.0	7.3	7.4	7.3	7.3				



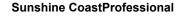


Report Created: Sun 15 June 2025 16:16 GMT+10

[] Ranking at each section and finish

No data available at this section -0----

Horse/Jockey Name	Unfaithful
Final Rank	6
Fastest Section Time (Section)	0:11.08 (400m)
Top Speed [km/h] (Section)	66.6 (600m)
Race State	Finished

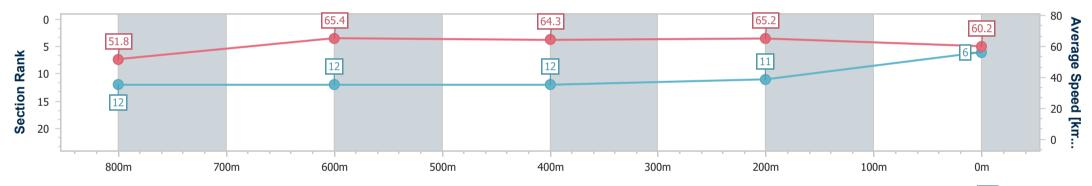


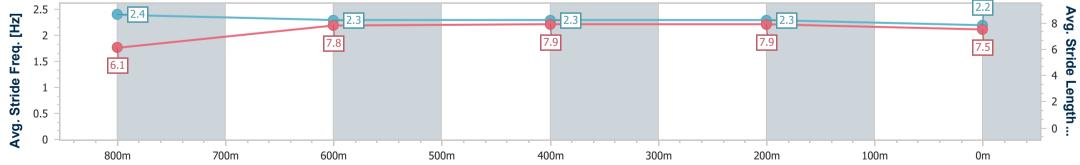
Race 1: TIARO MEATS & BACON QTIS Two-Year-Old Maiden Handicap - 1000m



15 June 2025 - 12:20 Track Rating: Soft 5, Weather: Fine, Rail Position: +7m Entire

Section	Overall	800m	600m	400m	200m				
Section Times	0:59.38 [6] (0:13.90)	0:45.48 [12] (0:11.20)	0:34.28 [12] (0:11.24)	0:23.04 [12] (0:11.08)	0:11.96 [11] (0:11.96)				
Average Speed [km/h]	51.8	65.4	64.3	65.2	60.2				
Top Speed [km/h]	66.3	66.6	66.6	65.6	63.6				
Avg. Dist. to Rail [m]	11.0	4.6	1.1	3.3	4.8				
Avg. Stride Freq. [Hz]	2.4	2.3	2.3	2.3	2.2				
Avg. Stride Length [m]	6.1	7.8	7.9	7.9	7.5				





Report Created: Sun 15 June 2025 16:16 GMT+10

[] Ranking at each section and finish

No data available at this section -0----

No data available NA



Page 8/16

1	

E

Т

Castiglione
7
0:10.91 (800m)
67.1 (800m)
Finished



Race 1: TIARO MEATS & BACON QTIS Two-Year-Old Maiden Handicap - 1000m



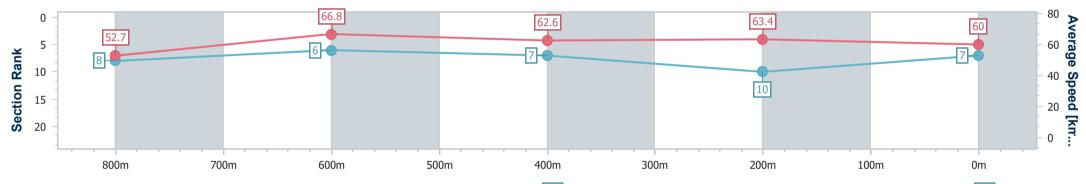
Page 9/16

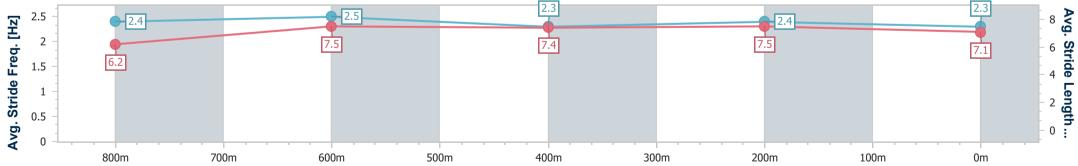
TRIPLESDATA

15 June 2025 - 12:20 Track Rating: Soft 5, Weather: Fine, Rail Position: +7m Entire

data processed by

Section	Overall	800m	600m	400m	200m
Section Times	0:59.39 [7] (0:13.61)	0:45.78 [8] (0:10.91)	0:34.87 [6] (0:11.51)	0:23.36 [7] (0:11.38)	0:11.98 [10] (0:11.98)
Average Speed [km/h]	52.7	66.8	62.6	63.4	60.0
Top Speed [km/h]	67.0	67.1	64.5	64.8	61.7
Avg. Dist. to Rail [m]	4.1	2.4	0.7	1.9	3.9
Avg. Stride Freq. [Hz]	2.4	2.5	2.3	2.4	2.3
Avg. Stride Length [m]	6.2	7.5	7.4	7.5	7.1





Report Created: Sun 15 June 2025 16:16 GMT+10

[] Ranking at each section and finish

-:--- No data available at this section

NA No data available

1	

Horse/Jockey Name	l'Iltellyoutonight
Final Rank	8
Fastest Section Time (Section)	0:10.88 (800m)
Top Speed [km/h] (Section)	69.7 (800m)
Race State	Finished



Race 1: TIARO MEATS & BACON QTIS Two-Year-Old Maiden Handicap - 1000m



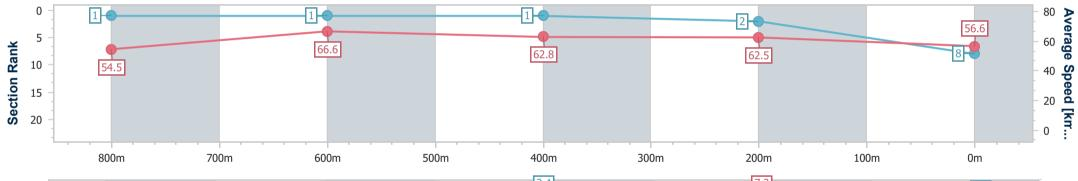
Page 10/16

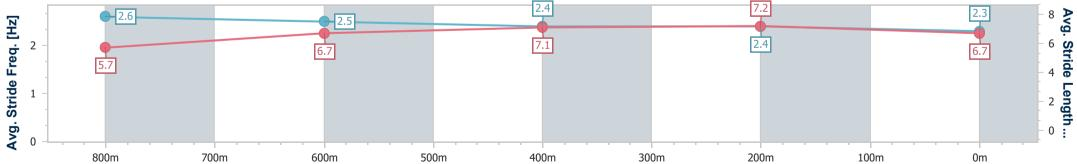
TRIPLESDATA

15 June 2025 - 12:20 Track Rating: Soft 5, Weather: Fine, Rail Position: +7m Entire

data processed by

Section	Overall	800m	600m	400m	200m
Section Times	0:59.77 [8] (0:13.22)	0:46.55 [1] (0:10.88)	0:35.67 [1] (0:11.45)	0:24.22 [1] (0:11.48)	0:12.74 [2] (0:12.74)
Average Speed [km/h]	54.5	66.6	62.8	62.5	56.6
Top Speed [km/h]	69.4	69.7	63.8	63.7	60.7
Avg. Dist. to Rail [m]	9.3	2.5	0.4	0.7	2.3
Avg. Stride Freq. [Hz]	2.6	2.5	2.4	2.4	2.3
Avg. Stride Length [m]	5.7	6.7	7.1	7.2	6.7





Report Created: Sun 15 June 2025 16:16 GMT+10

[] Ranking at each section and finish

-:--- No data available at this section

NA No data available

Horse/Jockey Name	Mildura Lad
Final Rank	9
Fastest Section Time (Section)	0:11.13 (800m)
Top Speed [km/h] (Section)	66.0 (800m)
Race State	Finished



Race 1: TIARO MEATS & BACON QTIS Two-Year-Old Maiden Handicap - 1000m



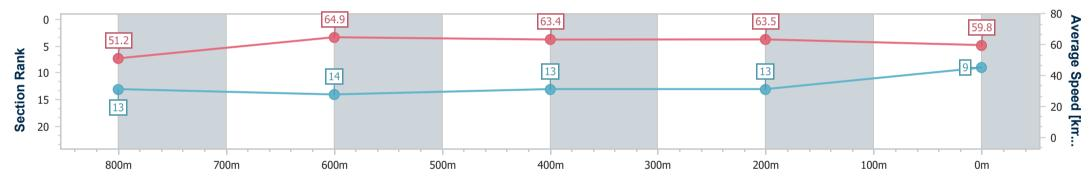
Page 11/16

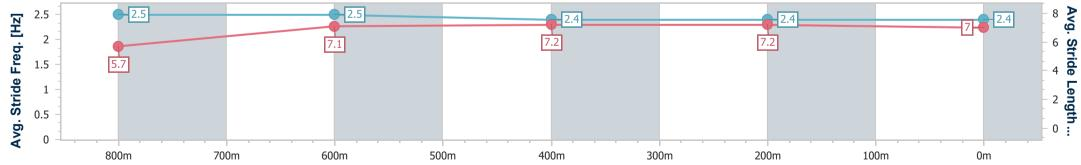
TRIPLESDATA

15 June 2025 - 12:20 Track Rating: Soft 5, Weather: Fine, Rail Position: +7m Entire

data processed by

Section	Overall	800m	600m	400m	200m				
Section Times	0:59.81 [9] (0:14.06)	0:45.75 [13] (0:11.13)	0:34.62 [14] (0:11.22)	0:23.40 [13] (0:11.34)	0:12.06 [13] (0:12.06)				
Average Speed [km/h]	51.2	64.9	63.4	63.5	59.8				
Top Speed [km/h]	65.0	66.0	64.6	64.4	63.0				
Avg. Dist. to Rail [m]	8.0	1.7	2.1	0.7	1.1				
Avg. Stride Freq. [Hz]	2.5	2.5	2.4	2.4	2.4				
Avg. Stride Length [m]	5.7	7.1	7.2	7.2	7.0				





Report Created: Sun 15 June 2025 16:16 GMT+10

[] Ranking at each section and finish

No data available at this section -0----

Horse/Jockey Name	Mishani Senorita
Final Rank	10
Fastest Section Time (Section)	0:10.89 (800m)
Top Speed [km/h] (Section)	68.0 (Overall)
Race State	Finished



Race 1: TIARO MEATS & BACON QTIS Two-Year-Old Maiden Handicap - 1000m



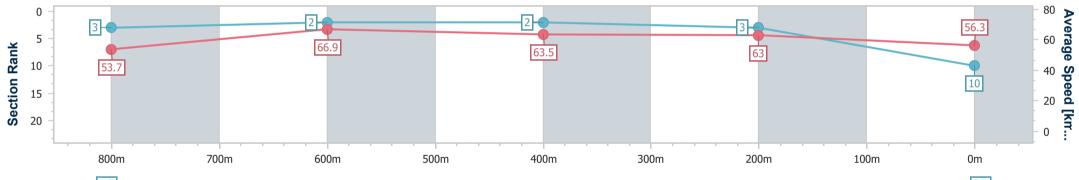
Page 12/16

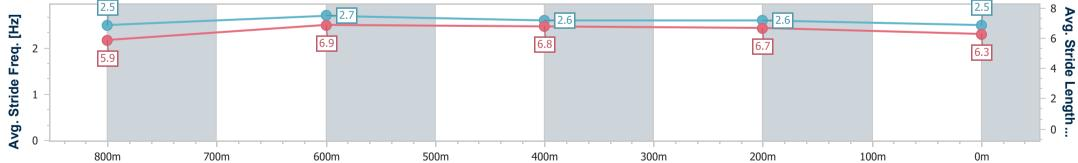
TRIPLESDATA

15 June 2025 - 12:20 Track Rating: Soft 5, Weather: Fine, Rail Position: +7m Entire

data processed by

Section	Overall	800m	600m	400m	200m				
Section Times	0:59.91 [10] (0:13.40)	0:46.51 [3] (0:10.89)	0:35.62 [2] (0:11.38)	0:24.24 [2] (0:11.43)	0:12.81 [3] (0:12.81)				
Average Speed [km/h]	53.7	66.9	63.5	63.0	56.3				
Top Speed [km/h]	68.0	68.0	64.4	64.9	59.8				
Avg. Dist. to Rail [m]	4.0	2.8	0.8	1.6	3.0				
Avg. Stride Freq. [Hz]	2.5	2.7	2.6	2.6	2.5				
Avg. Stride Length [m]	5.9	6.9	6.8	6.7	6.3				





Report Created: Sun 15 June 2025 16:16 GMT+10

[] Ranking at each section and finish

No data available at this section -0----

Т

Horse/Jockey Name	Unclothed
Final Rank	11
Fastest Section Time (Section)	0:11.00 (800m)
Top Speed [km/h] (Section)	68.0 (Overall)
Race State	Finished

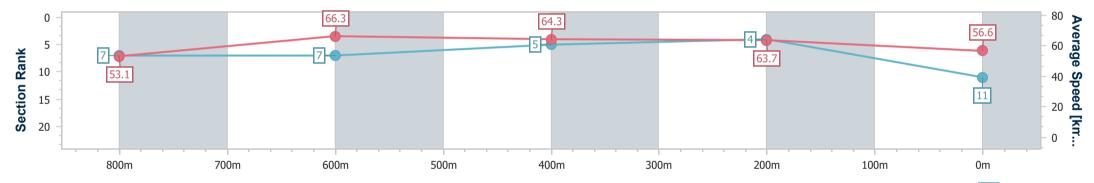


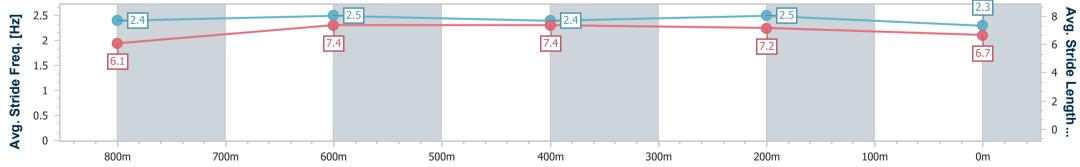
Race 1: TIARO MEATS & BACON QTIS Two-Year-Old Maiden Handicap - 1000m



15 June 2025 - 12:20 Track Rating: Soft 5, Weather: Fine, Rail Position: +7m Entire

Section	Overall	800m	600m	400m	200m				
Section Times	0:59.92 [11] (0:13.57)	0:46.35 [7] (0:11.00)	0:35.35 [7] (0:11.33)	0:24.02 [5] (0:11.30)	0:12.72 [4] (0:12.72)				
Average Speed [km/h]	53.1	66.3	64.3	63.7	56.6				
Top Speed [km/h]	68.0	67.4	66.1	66.1	60.6				
Avg. Dist. to Rail [m]	7.1	3.4	2.1	4.2	5.0				
Avg. Stride Freq. [Hz]	2.4	2.5	2.4	2.5	2.3				
Avg. Stride Length [m]	6.1	7.4	7.4	7.2	6.7				





Report Created: Sun 15 June 2025 16:16 GMT+10

[] Ranking at each section and finish

-:--- No data available at this section

NA No data available



Page 13/16

Horse/Jockey Name	Chance De Lune
Final Rank	12
Fastest Section Time (Section)	0:11.05 (800m)
Top Speed [km/h] (Section)	66.4 (800m)
Race State	Finished



Race 1: TIARO MEATS & BACON QTIS Two-Year-Old Maiden Handicap - 1000m



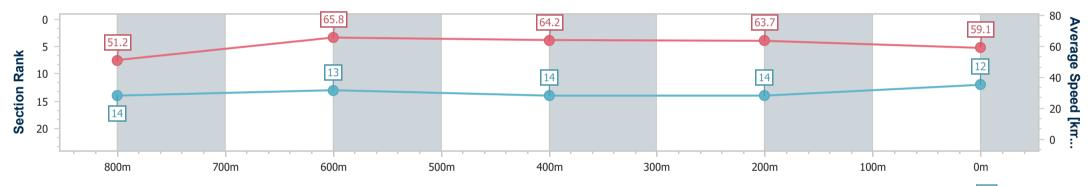
Page 14/16

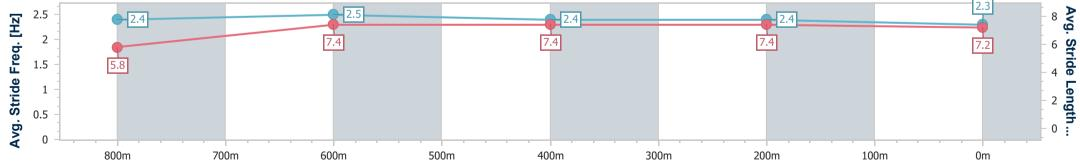
TRIPLESDATA

15 June 2025 - 12:20 Track Rating: Soft 5, Weather: Fine, Rail Position: +7m Entire

data processed by

Section	Overall	800m	600m	400m	200m				
Section Times	0:59.97 [12] (0:14.10)	0:45.87 [14] (0:11.05)	0:34.82 [13] (0:11.31)	0:23.51 [14] (0:11.33)	0:12.18 [14] (0:12.18)				
Average Speed [km/h]	51.2	65.8	64.2	63.7	59.1				
Top Speed [km/h]	65.6	66.4	65.8	64.8	62.1				
Avg. Dist. to Rail [m]	12.2	3.1	1.5	4.0	3.9				
Avg. Stride Freq. [Hz]	2.4	2.5	2.4	2.4	2.3				
Avg. Stride Length [m]	5.8	7.4	7.4	7.4	7.2				





Report Created: Sun 15 June 2025 16:16 GMT+10

[] Ranking at each section and finish

No data available at this section -0----

'	

Т

Horse/Jockey Name Vega Nova
Final Rank 13
Fastest Section Time (Section) 0:10.98 (800m)
Top Speed [km/h] (Section) 67.3 (800m)
Race State Finished



Race 1: TIARO MEATS & BACON QTIS Two-Year-Old Maiden Handicap - 1000m



Page 15/16

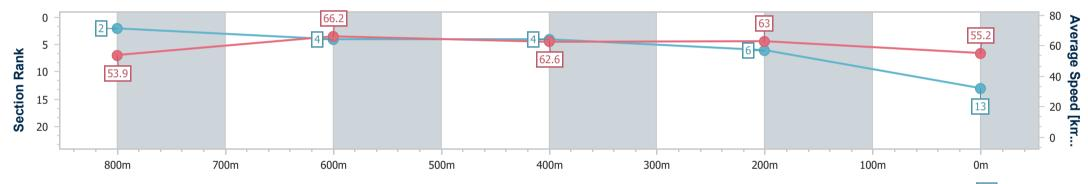
TRIPLESDATA

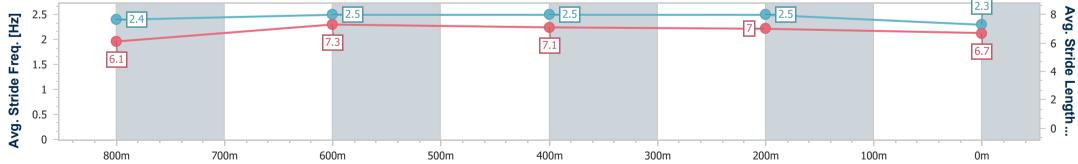
15 June 2025 - 12:20 Track Rating: Soft 5, Weather: Fine, Rail Position: +7m Entire

data processed by

Section	Overall	800m	600m	400m	200m				
Section Times	1:00.31 [13] (0:13.35)	0:46.96 [2] (0:10.98)	0:35.98 [4] (0:11.51)	0:24.47 [4] (0:11.44)	0:13.03 [6] (0:13.03)				
Average Speed [km/h]	53.9	66.2	62.6	63.0	55.2				
Top Speed [km/h]	67.3	67.3	63.8	65.0	59.9				
Avg. Dist. to Rail [m]	6.6	2.9	0.6	2.9	4.0				
Avg. Stride Freq. [Hz]	2.4	2.5	2.5	2.5	2.3				
Avg. Stride Length [m]	6.1	7.3	7.1	7.0	6.7				

RACING





Report Created: Sun 15 June 2025 16:16 GMT+10

[] Ranking at each section and finish

-:--- No data available at this section

NA No data available

Horse/Jockey Name	Helluvapunch
Final Rank	14
Fastest Section Time (Section)	0:11.01 (800m)
Top Speed [km/h] (Section)	66.4 (800m)
Race State	Finished



Race 1: TIARO MEATS & BACON QTIS Two-Year-Old Maiden Handicap - 1000m 15 June 2025 - 12:20



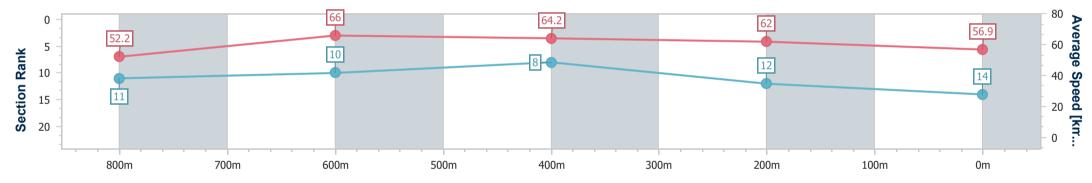
Page 16/16

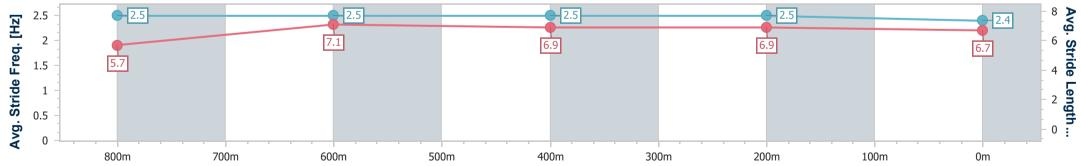
TRIPLESDATA

Track Rating: Soft 5, Weather: Fine, Rail Position: +7m Entire

data processed by

Section	Overall	800m	600m	400m	200m
Section Times	1:00.33 [14] (0:13.79)	0:46.54 [11] (0:11.01)	0:35.53 [10] (0:11.24)	0:24.29 [8] (0:11.61)	0:12.68 [12] (0:12.68)
Average Speed [km/h]	52.2	66.0	64.2	62.0	56.9
Top Speed [km/h]	66.0	66.4	65.0	63.5	60.2
Avg. Dist. to Rail [m]	9.7	3.2	0.4	3.8	4.6
Avg. Stride Freq. [Hz]	2.5	2.5	2.5	2.5	2.4
Avg. Stride Length [m]	5.7	7.1	6.9	6.9	6.7





Report Created: Sun 15 June 2025 16:16 GMT+10

[] Ranking at each section and finish

No data available at this section -0----



Sunshine CoastProfessional Race 2: KAL'S CONSTRUCTION Fillies and Mares Maiden Handicap -1400m 15 June 2025 - 12:57



Track Rating: Soft 5, Weather: Fine, Rail Position: +7m Entire

Secti Field		s				Overall 1:25.21 (0:13.53)	1200m 1:11.68 (0:11.08)	1000m 1:00.60 (0:11.59)	800m 0:49.01 (0:12.11)	600m 0:36.90 (0:12.57)	400m 0:24.33 (0:12.00)	Last 600m 0:36.90	
Rank	TAI	3 Horse/Jockey	Barrier	Top Speed [km/h]	Fastest Section								Distance Travelled [m]
1	6	FOR BETTER	1	65.9	0:11.18	1:25.21 [1]	1:11.49 [4]	1:00.31 [4]	0:48.63 [4]	0:36.55 [4]	0:24.13 [4]	0:36.55	
		Jag Guthmann-Chester		Overall	1200m	(0:13.72)	(0:11.18)	(0:11.68)	(0:12.08)	(0:12.42)	(0:11.80)		
2	4	LADY THINKABELL	8	64.4	0:11.37	1:25.31 [2]	1:11.05 [11]	0:59.68 [11]	0:47.64 [11]	0:35.44 [12]	0:23.78 [9]	0:35.44	+3
		Robbie Dolan		1200m	1200m	(0:14.26)	(0:11.37)	(0:12.04)	(0:12.20)	(0:11.66)	(0:11.57)		
3	7	WIMOWEH	9	65.9	0:11.22	1:25.76 [3]	1:11.63 [8]	1:00.41 [8]	0:48.56 [8]	0:36.41 [8]	0:24.40 [7]	0:36.41	+5
		Damien Thornton		1200m	1200m	(0:14.13)	(0:11.22)	(0:11.85)	(0:12.15)	(0:12.01)	(0:11.75)		
4	5	TOP LEVEL	4	66.1	0:11.30	1:25.95 [4]	1:11.71 [10]	1:00.41 [10]	0:48.70 [9]	0:36.57 [9]	0:24.40 [11]	0:36.57	+2
		Corey Sutherland		Overall	1200m	(0:14.24)	(0:11.30)	(0:11.71)	(0:12.13)	(0:12.17)	(0:11.90)		
5	8	CAESAR CAKE	10	65.1	0:11.30	1:25.96 [5]	1:11.29 [12]	0:59.99 [12]	0:48.29 [12]	0:36.38 [10]	0:24.41 [10]	0:36.38	+3
		Cejay Graham		1200m	1200m	(0:14.67)	(0:11.30)	(0:11.70)	(0:11.91)	(0:11.97)	(0:11.77)		
6	11	TWIN ISLAND	3	66.0	0:11.25	1:26.04 [6]	1:12.37 [2]	1:01.12 [5]	0:49.30 [5]	0:37.20 [5]	0:24.89 [6]	0:37.20	+3
		Nikita Beriman		Overall	1200m	(0:13.67)	(0:11.25)	(0:11.82)	(0:12.10)	(0:12.31)	(0:11.95)		
7	3	BELLE OF BERLIN	2	65.5	0:11.29	1:26.13 [7]	1:12.28 [6]	1:00.99 [7]	0:49.28 [6]	0:37.14 [6]	0:24.76 [8]	0:37.14	+2
		Angela Jones		Overall	1200m	(0:13.85)	(0:11.29)	(0:11.71)	(0:12.14)	(0:12.38)	(0:12.12)		
8	2	SKIEDA	11	66.2	0:11.03	1:26.18 [8]	1:12.44 [5]	1:01.41 [3]	0:49.71 [3]	0:37.59 [3]	0:25.25 [2]	0:37.59	+3
		Les Tilley		1200m	1200m	(0:13.74)	(0:11.03)	(0:11.70)	(0:12.12)	(0:12.34)	(0:12.03)		
9	10	MY MISCHKA	12	67.8	0:10.96	1:26.53 [9]	1:12.85 [3]	1:01.89 [2]	0:50.23 [2]	0:38.12 [2]	0:25.65 [1]	0:38.12	+3
		Emily Lang		1200m	1200m	(0:13.68)	(0:10.96)	(0:11.66)	(0:12.11)	(0:12.47)	(0:12.38)		
10	9	PEAK MISS	7	65.8	0:11.24	1:26.62 [10]	1:12.73 [7]	1:01.49 [6]	0:49.74 [7]	0:37.61 [7]	0:25.48 [5]	0:37.61	+5
		Michael Rodd		1200m	1200m	(0:13.89)	(0:11.24)	(0:11.75)	(0:12.13)	(0:12.13)	(0:12.07)		

Scratched: Chiaro Di Luna (#13), Scottville Scooter (#14)

Report Created: Sun 15 June 2025 16:28 GMT+10 (Note: Timing is based on position data)

- [] Ranking at each section and finish
- -:--- No data available at this section

NA No data available

SCN Saddle cloth number

DNF Did not finish

DNT Did not track



Page 1/16



Sunshine CoastProfessional

Race 2: KAL'S CONSTRUCTION Fillies and Mares Maiden Handicap -

1400m

15 June 2025 - 12:57



Track Rating: Soft 5, Weather: Fine, Rail Position: +7m Entire

Section Field						Overall 1:25.21 (0:13.53)	1200m 1:11.68 (0:11.08)	1000m 1:00.60 (0:11.59)	800m 0:49.01 (0:12.11)	600m 0:36.90 (0:12.57)	400m 0:24.33 (0:12.00)	Last 600m 0:36.90	
Rank	TAB	Horse/Jockey	Barrier	Top Speed [km/h]	Fastest Section								Distance Travelled [m]
11	12	SHAMIELA	5	66.5	0:11.25	1:28.31 [11]	1:14.11 [9]	1:02.86 [9]	0:50.87 [10]	0:38.72 [11]	0:26.47 [12]	0:38.72	+3
		Dale Smith		1200m	1200m	(0:14.20)	(0:11.25)	(0:11.99)	(0:12.15)	(0:12.25)	(0:12.37)		
12	1	O'REILLY'S SHOUT	6	66.7	0:11.08	1:28.92 [12]	1:15.39 [1]	1:04.31 [1]	0:52.72 [1]	0:40.61 [1]	0:27.92 [3]	0:40.61	+0
		Micheal Hellyer		Overall	1200m	(0:13.53)	(0:11.08)	(0:11.59)	(0:12.11)	(0:12.69)	(0:13.26)		

Scratched: Chiaro Di Luna (#13), Scottville Scooter (#14)

Report Created: Sun 15 June 2025 16:28 GMT+10 (Note: Timing is based on position data)

- [] Ranking at each section and finish
- -:--- No data available at this section

NA No data available

SCN Saddle cloth number DNF Did not finish

DNT Did not track



Page 2/16



Sunshine CoastProfessional Race 2: KAL'S CONSTRUCTION Fillies and Mares Maiden Handicap -1400m 15 June 2025 - 12:57



Track Rating: Soft 5, Weather: Fine, Rail Position: +7m Entire

Section Field		s				200m 0:12.33 (0:12.33)			Last 600m 0:36.90	
Rank	ΤΑΙ	3 Horse/Jockey	Barrier	Top Speed [km/h]	Fastest Section		Margin			Distance Travelled [m]
1	6	FOR BETTER	1	65.9	0:11.18	0:12.33 [1]	1:25.21		0:36.55	
		Jag Guthmann-Chester		Overall	1200m	(0:12.33)				
2	4	LADY THINKABELL	8	64.4	0:11.37	0:12.21 [3]	0.5L		0:35.44	+3
		Robbie Dolan		1200m	1200m	(0:12.21)				
3	7	WIMOWEH	9	65.9	0:11.22	0:12.65 [5]	3L		0:36.41	+5
		Damien Thornton		1200m	1200m	(0:12.65)				
4	5	TOP LEVEL	4	66.1	0:11.30	0:12.50 [9]	4L		0:36.57	+2
		Corey Sutherland		Overall	1200m	(0:12.50)				
5	8	CAESAR CAKE	10	65.1	0:11.30	0:12.64 [8]	4.1L		0:36.38	+3
		Cejay Graham		1200m	1200m	(0:12.64)				
6	11	TWIN ISLAND	3	66.0	0:11.25	0:12.94 [3]	4.5L		0:37.20	+3
		Nikita Beriman		Overall	1200m	(0:12.94)				
7	3	BELLE OF BERLIN	2	65.5	0:11.29	0:12.64 [10]	4.9L		0:37.14	+2
		Angela Jones		Overall	1200m	(0:12.64)				
8	2	SKIEDA	11	66.2	0:11.03	0:13.22 [2]	5.1L		0:37.59	+3
		Les Tilley		1200m	1200m	(0:13.22)				
9	10	MY MISCHKA	12	67.8	0:10.96	0:13.27 [7]	7.1L		0:38.12	+3
		Emily Lang		1200m	1200m	(0:13.27)				
10	9	PEAK MISS	7	65.8	0:11.24	0:13.41 [6]	7.5L		0:37.61	+5
		Michael Rodd		1200m	1200m	(0:13.41)				

Scratched: Chiaro Di Luna (#13), Scottville Scooter (#14)

Report Created: Sun 15 June 2025 16:28 GMT+10 (Note: Timing is based on position data)

- [] Ranking at each section and finish
- -:--- No data available at this section

NA No data available

SCNSaddle cloth numberDNFDid not finish

DNT Did not track



Page 3/16



Sunshine CoastProfessional Race 2: KAL'S CONSTRUCTION Fillies and Mares Maiden Handicap -1400m 15 June 2025 - 12:57



Track Rating: Soft 5, Weather: Fine, Rail Position: +7m Entire

Section Field						200m 0:12.33 (0:12.33)			at 600m 36.90	
Rank	ТАВ	Horse/Jockey	Barrier	Top Speed [km/h]	Fastest Section		Margin			Distance Travelled [m]
11	12	SHAMIELA	5	66.5	0:11.25	0:14.10 [11]	17.3L	0::	38.72	+3
		Dale Smith		1200m	1200m	(0:14.10)				
12	1	O'REILLY'S SHOUT	6	66.7	0:11.08	0:14.66 [12]	20.8L	0:4	40.61	+0
		Micheal Hellyer		Overall	1200m	(0:14.66)				

Scratched: Chiaro Di Luna (#13), Scottville Scooter (#14)

Report Created: Sun 15 June 2025 16:28 GMT+10 (Note: Timing is based on position data)

- [] Ranking at each section and finish
- -:--- No data available at this section

NA No data available

SCN Saddle cloth number DNF Did not finish

DNT Did not track



Page 4/16

Horse/Jockey Name	For Better
Final Rank	1
Fastest Section Time (Section)	0:11.18 (1200m)
Top Speed [km/h] (Section)	65.9 (Overall)
Race State	Finished

Sunshine CoastProfessional

Race 2: KAL'S CONSTRUCTION Fillies and Mares Maiden Handicap - 1400m 15 June 2025 - 12:57



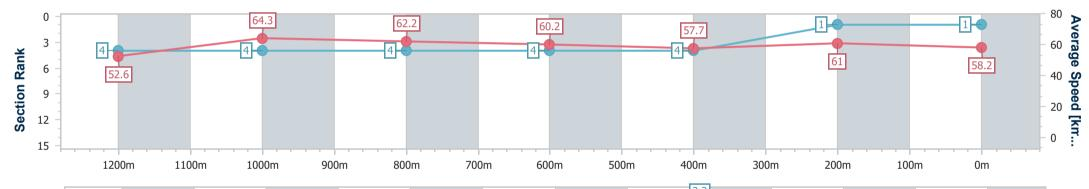
Page 5/16

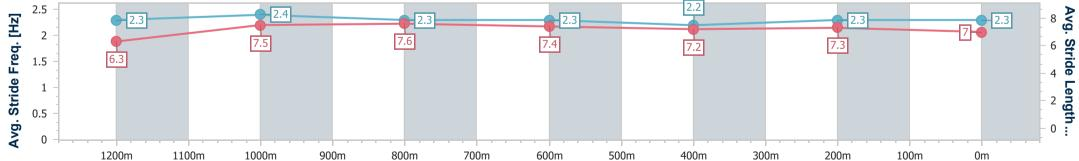
Track Rating: Soft 5, Weather: Fine, Rail Position: +7m Entire

data processed by

Section	Overall	1200m	1000m	800m	600m	400m	200m
Section Times	1:25.21 [1] (0:13.72)	1:11.49 [4] (0:11.18)	1:00.31 [4] (0:11.68)	0:48.63 [4] (0:12.08)	0:36.55 [4] (0:12.42)	0:24.13 [4] (0:11.80)	0:12.33 [1] (0:12.33)
Average Speed [km/h]	52.6	64.3	62.2	60.2	57.7	61.0	58.2
Top Speed [km/h]	65.9	65.8	63.4	61.1	59.0	62.2	62.0
Avg. Dist. to Rail [m]	3.2	3.1	2.8	1.5	0.7	0.7	1.0
Avg. Stride Freq. [Hz]	2.3	2.4	2.3	2.3	2.2	2.3	2.3
Avg. Stride Length [m]	6.3	7.5	7.6	7.4	7.2	7.3	7.0

RACING





Report Created: Sun 15 June 2025 16:28 GMT+10

[] Ranking at each section and finish

-:--- No data available at this section

NA No data available

	Horse/Jockey Name	Lady Thinkabell
	Final Rank	2
	Fastest Section Time (Section)	0:11.37 (1200m)
	Top Speed [km/h] (Section)	64.4 (1200m)
	Race State	Finished

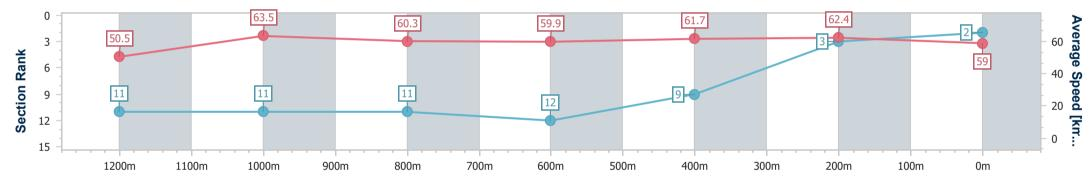


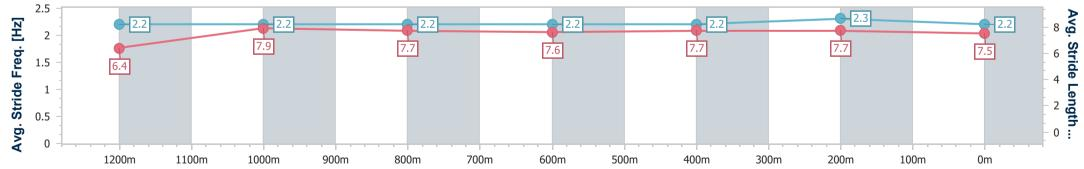


15 June 2025 - 12:57 Track Rating: Soft 5, Weather: Fine, Rail Position: +7m Entire

Section	Overall	1200m	1000m	800m	600m	400m	200m
Section Times	1:25.31 [2] (0:14.26)	1:11.05 [11] (0:11.37)	0:59.68 [11] (0:12.04)	0:47.64 [11] (0:12.20)	0:35.44 [12] (0:11.66)	0:23.78 [9] (0:11.57)	0:12.21 [3] (0:12.21)
Average Speed [km/h]	50.5	63.5	60.3	59.9	61.7	62.4	59.0
Top Speed [km/h]	64.3	64.4	63.0	60.7	62.6	62.9	60.9
Avg. Dist. to Rail [m]	7.6	4.6	4.0	2.7	0.4	2.2	1.7
Avg. Stride Freq. [Hz]	2.2	2.2	2.2	2.2	2.2	2.3	2.2
Avg. Stride Length [m]	6.4	7.9	7.7	7.6	7.7	7.7	7.5

RACING





Report Created: Sun 15 June 2025 16:28 GMT+10

[] Ranking at each section and finish

-:--- No data available at this section

NA No data available



Page 6/16

Horse/Jockey Name	Wimoweh
Final Rank	3
Fastest Section Time (Section)	0:11.22 (1200m)
Top Speed [km/h] (Section)	65.9 (1200m)
Race State	Finished

Sunshine CoastProfessional

Race 2: KAL'S CONSTRUCTION Fillies and Mares Maiden Handicap - 1400m 15 June 2025 - 12:57



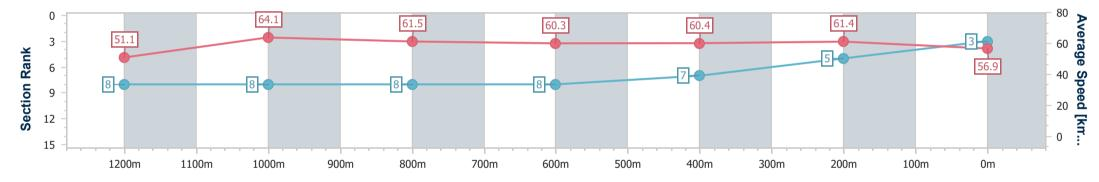
Page 7/16

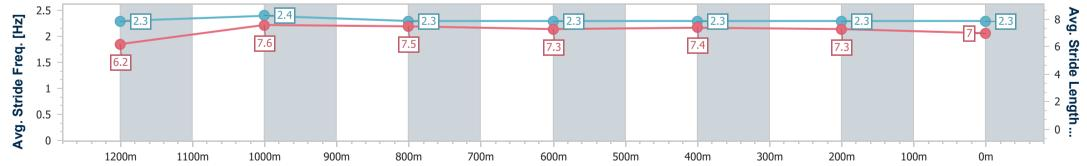
Track Rating: Soft 5, Weather: Fine, Rail Position: +7m Entire

data processed by

Section	Overall	1200m	1000m	800m	600m	400m	200m
Section Times	1:25.76 [3] (0:14.13)	1:11.63 [8] (0:11.22)	1:00.41 [8] (0:11.85)	0:48.56 [8] (0:12.15)	0:36.41 [8] (0:12.01)	0:24.40 [7] (0:11.75)	0:12.65 [5] (0:12.65)
Average Speed [km/h]	51.1	64.1	61.5	60.3	60.4	61.4	56.9
Top Speed [km/h]	65.6	65.9	63.4	61.7	61.8	62.4	59.6
Avg. Dist. to Rail [m]	9.3	5.5	4.7	2.8	1.9	6.3	8.1
Avg. Stride Freq. [Hz]	2.3	2.4	2.3	2.3	2.3	2.3	2.3
Avg. Stride Length [m]	6.2	7.6	7.5	7.3	7.4	7.3	7.0

RACING





Report Created: Sun 15 June 2025 16:28 GMT+10

[] Ranking at each section and finish

-:--- No data available at this section

NA No data available

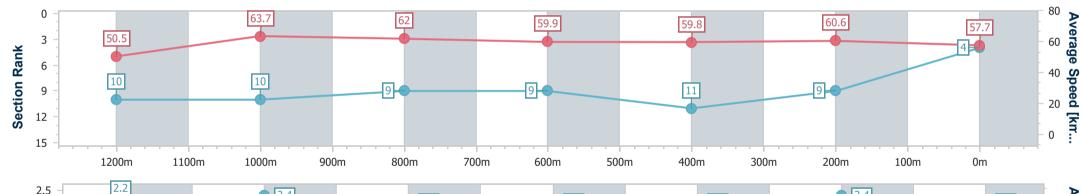
Horse/Jockey Name	Top Level
Final Rank	4
Fastest Section Time (Section)	0:11.30 (1200m)
Top Speed [km/h] (Section)	66.1 (Overall)
Race State	Finished

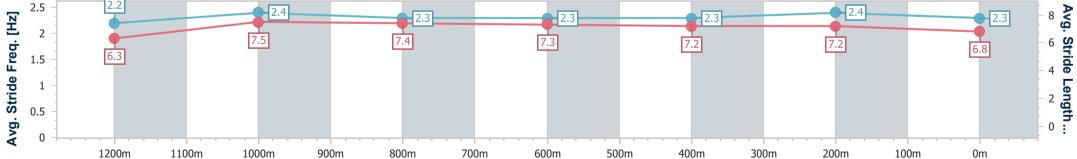




15 June 2025 - 12:57 Track Rating: Soft 5, Weather: Fine, Rail Position: +7m Entire

Section	Overall	1200m	1000m	800m	600m	400m	200m
Section Times	1:25.95 [4] (0:14.24)	1:11.71 [10] (0:11.30)	1:00.41 [10] (0:11.71)	0:48.70 [9] (0:12.13)	0:36.57 [9] (0:12.17)	0:24.40 [11] (0:11.90)	0:12.50 [9] (0:12.50)
Average Speed [km/h]	50.5	63.7	62.0	59.9	59.8	60.6	57.7
Top Speed [km/h]	66.1	65.8	63.5	62.1	61.6	61.4	59.8
Avg. Dist. to Rail [m]	4.5	3.6	2.2	1.2	2.3	6.4	8.2
Avg. Stride Freq. [Hz]	2.2	2.4	2.3	2.3	2.3	2.4	2.3
Avg. Stride Length [m]	6.3	7.5	7.4	7.3	7.2	7.2	6.8





Report Created: Sun 15 June 2025 16:28 GMT+10

[] Ranking at each section and finish

-:--- No data available at this section

NA No data available



Page 8/16

1	

Horse/Jockey Name	Caesar Cake
Final Rank	5
Fastest Section Time (Section)	0:11.30 (1200m)
Top Speed [km/h] (Section)	65.1 (1200m)
Race State	Finished

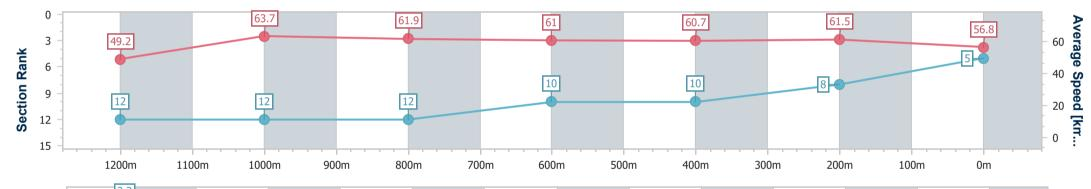
Sunshine CoastProfessional

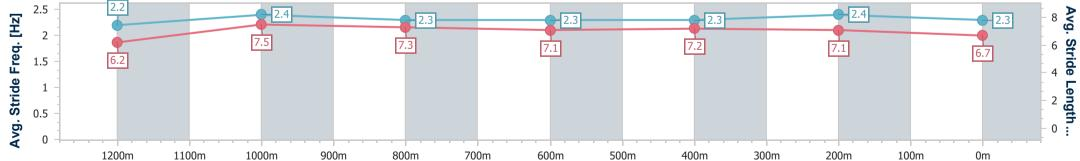
Race 2: KAL'S CONSTRUCTION Fillies and Mares Maiden Handicap - 1400m 15 June 2025 - 12:57



Track Rating: Soft 5, Weather: Fine, Rail Position: +7m Entire

Section	Overall	1200m	1000m	800m	600m	400m	200m
Section Times	1:25.96 [5] (0:14.67)	1:11.29 [12] (0:11.30)	0:59.99 [12] (0:11.70)	0:48.29 [12] (0:11.91)	0:36.38 [10] (0:11.97)	0:24.41 [10] (0:11.77)	0:12.64 [8] (0:12.64)
Average Speed [km/h]	49.2	63.7	61.9	61.0	60.7	61.5	56.8
Top Speed [km/h]	65.1	65.1	63.0	62.2	61.8	62.4	59.6
Avg. Dist. to Rail [m]	9.3	3.3	2.4	1.7	2.2	7.5	9.7
Avg. Stride Freq. [Hz]	2.2	2.4	2.3	2.3	2.3	2.4	2.3
Avg. Stride Length [m]	6.2	7.5	7.3	7.1	7.2	7.1	6.7





Report Created: Sun 15 June 2025 16:28 GMT+10

[] Ranking at each section and finish

-:--- No data available at this section

NA No data available



Page 9/16

Horse/Jockey Name	Twin Island
Final Rank	6
Fastest Section Time (Section)	0:11.25 (1200m)
Top Speed [km/h] (Section)	66.0 (Overall)
Race State	Finished

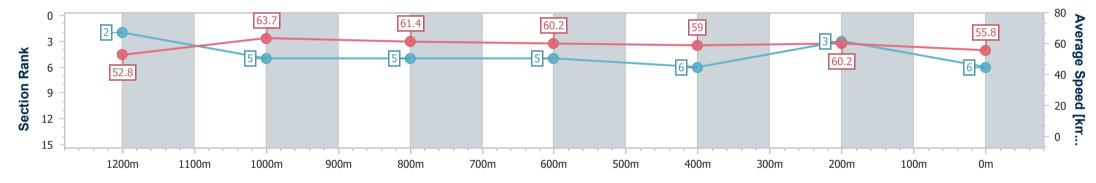


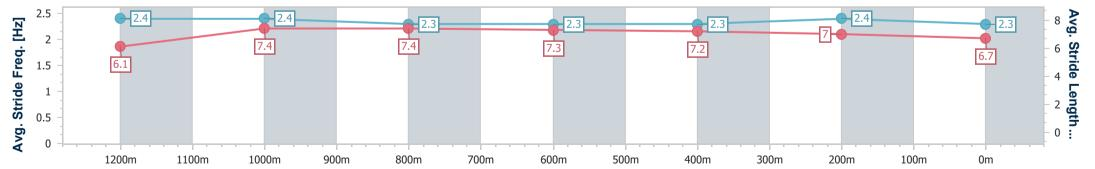


15 June 2025 - 12:57 Track Rating: Soft 5, Weather: Fine, Rail Position: +7m Entire

Section	Overall	1200m	1000m	800m	600m	400m	200m
Section Times	1:26.04 [6] (0:13.67)	1:12.37 [2] (0:11.25)	1:01.12 [5] (0:11.82)	0:49.30 [5] (0:12.10)	0:37.20 [5] (0:12.31)	0:24.89 [6] (0:11.95)	0:12.94 [3] (0:12.94)
Average Speed [km/h]	52.8	63.7	61.4	60.2	59.0	60.2	55.8
Top Speed [km/h]	66.0	65.5	62.6	61.2	60.4	61.1	58.6
Avg. Dist. to Rail [m]	5.1	3.5	3.3	1.8	1.5	4.7	5.9
Avg. Stride Freq. [Hz]	2.4	2.4	2.3	2.3	2.3	2.4	2.3
Avg. Stride Length [m]	6.1	7.4	7.4	7.3	7.2	7.0	6.7

RACING





Report Created: Sun 15 June 2025 16:28 GMT+10

[] Ranking at each section and finish

-:--- No data available at this section

NA No data available



Page 10/16

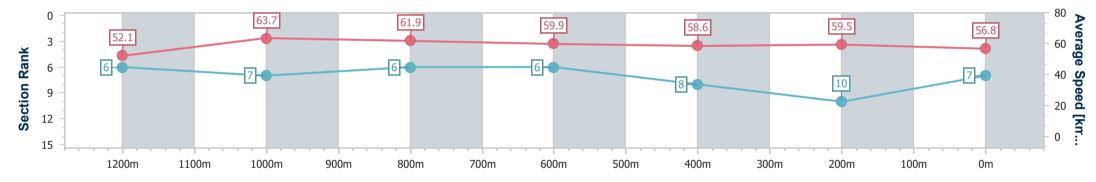
Horse/Jockey Name	Belle Of Berlin
Final Rank	7
Fastest Section Time (Section)	0:11.29 (1200m)
Top Speed [km/h] (Section)	65.5 (Overall)
Race State	Finished

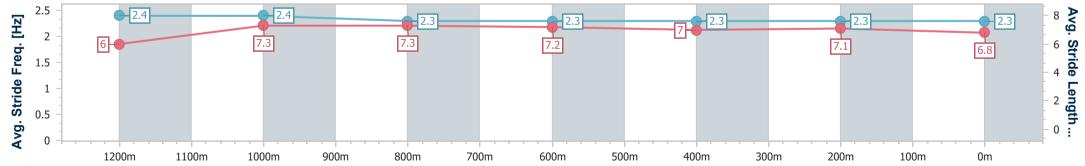




15 June 2025 - 12:57 Track Rating: Soft 5, Weather: Fine, Rail Position: +7m Entire

Section	Overall	1200m	1000m	800m	600m	400m	200m
Section Times	1:26.13 [7] (0:13.85)	1:12.28 [6] (0:11.29)	1:00.99 [7] (0:11.71)	0:49.28 [6] (0:12.14)	0:37.14 [6] (0:12.38)	0:24.76 [8] (0:12.12)	0:12.64 [10] (0:12.64)
Average Speed [km/h]	52.1	63.7	61.9	59.9	58.6	59.5	56.8
Top Speed [km/h]	65.5	65.5	63.9	60.8	59.9	60.0	58.9
Avg. Dist. to Rail [m]	4.3	3.3	2.8	2.1	1.4	0.3	0.5
Avg. Stride Freq. [Hz]	2.4	2.4	2.3	2.3	2.3	2.3	2.3
Avg. Stride Length [m]	6.0	7.3	7.3	7.2	7.0	7.1	6.8





Report Created: Sun 15 June 2025 16:28 GMT+10

[] Ranking at each section and finish

-:--- No data available at this section

NA No data available



Page 11/16

Horse/Jockey Name	Skieda
Final Rank	8
Fastest Section Time (Section)	0:11.03 (1200m)
Top Speed [km/h] (Section)	66.2 (1200m)
Race State	Finished

Sunshine CoastProfessional

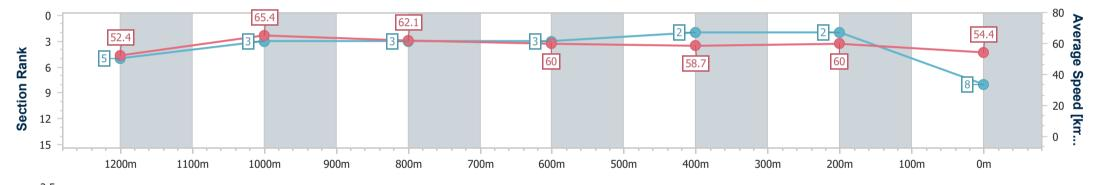
Race 2: KAL'S CONSTRUCTION Fillies and Mares Maiden Handicap - 1400m 15 June 2025 - 12:57

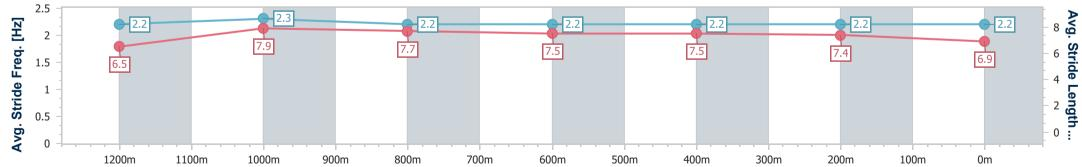


Track Rating: Soft 5, Weather: Fine, Rail Position: +7m Entire

Section	Overall	1200m	1000m	800m	600m	400m	200m
Section Times	1:26.18 [8] (0:13.74)	1:12.44 [5] (0:11.03)	1:01.41 [3] (0:11.70)	0:49.71 [3] (0:12.12)	0:37.59 [3] (0:12.34)	0:25.25 [2] (0:12.03)	0:13.22 [2] (0:13.22)
Average Speed [km/h]	52.4	65.4	62.1	60.0	58.7	60.0	54.4
Top Speed [km/h]	66.1	66.2	64.1	61.1	59.8	60.8	58.1
Avg. Dist. to Rail [m]	10.9	5.5	4.0	2.2	1.0	3.0	4.2
Avg. Stride Freq. [Hz]	2.2	2.3	2.2	2.2	2.2	2.2	2.2
Avg. Stride Length [m]	6.5	7.9	7.7	7.5	7.5	7.4	6.9

RACING





Report Created: Sun 15 June 2025 16:28 GMT+10

[] Ranking at each section and finish

No data available at this section $\{a_i^*\}_{i=1,\dots,n-1}$

No data available NA



Page 12/16

Horse/Jockey Name	My Mischka
Final Rank	9
Fastest Section Time (Section)	0:10.96 (1200m)
Top Speed [km/h] (Section)	67.8 (1200m)
Race State	Finished



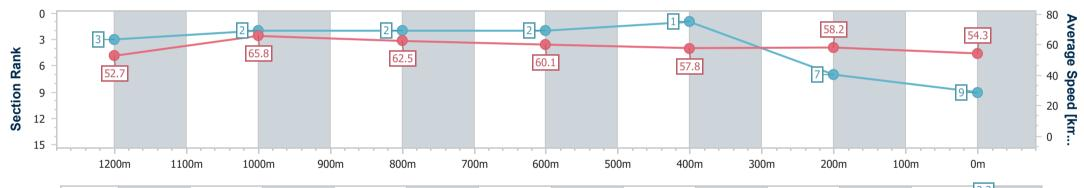
Race 2: KAL'S CONSTRUCTION Fillies and Mares Maiden Handicap - 1400m

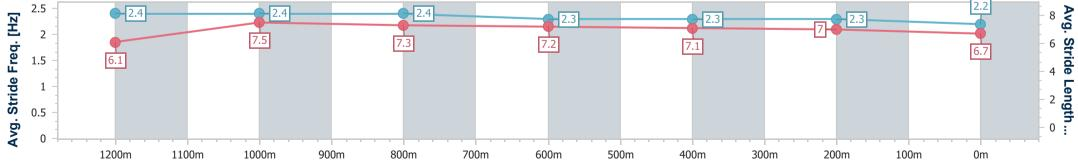


15 June 2025 - 12:57 Track Rating: Soft 5, Weather: Fine, Rail Position: +7m Entire

Section	Overall	1200m	1000m	800m	600m	400m	200m	
Section Times	1:26.53 [9] (0:13.68)	1:12.85 [3] (0:10.96)	1:01.89 [2] (0:11.66)	0:50.23 [2] (0:12.11)	0:38.12 [2] (0:12.47)	0:25.65 [1] (0:12.38)	0:13.27 [7] (0:13.27)	
Average Speed [km/h]	52.7	65.8	62.5	60.1	57.8 58.2 54.3		54.3	
Top Speed [km/h]	67.8	67.8	64.3	60.8	58.8	58.6	56.5	
Avg. Dist. to Rail [m]	14.0	8.2	5.0	2.1	0.4	1.2	2.4	
Avg. Stride Freq. [Hz]	2.4	2.4	2.4	2.3	2.3	2.3	2.2	
Avg. Stride Length [m]	6.1	7.5	7.3	7.2	7.1	7.0	6.7	

RACING





Report Created: Sun 15 June 2025 16:28 GMT+10

[] Ranking at each section and finish

No data available at this section $\{a_i^*\}_{i=1,\dots,n-1}$

NA No data available



Page 13/16

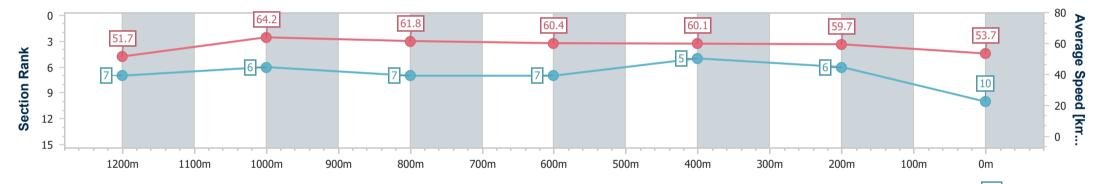
Horse/Jockey Name	Peak Miss
Final Rank	10
Fastest Section Time (Section)	0:11.24 (1200m)
Top Speed [km/h] (Section)	65.8 (1200m)
Race State	Finished

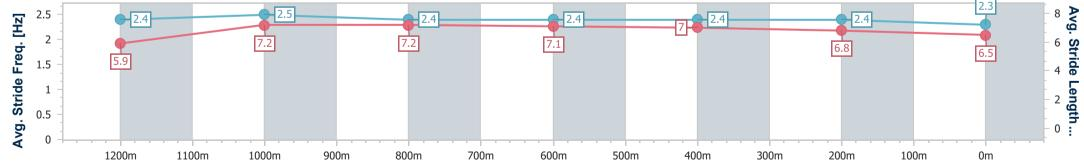




15 June 2025 - 12:57 Track Rating: Soft 5, Weather: Fine, Rail Position: +7m Entire

Section	Overall	1200m	1000m	800m	600m	400m	200m			
Section Times	1:26.62 [10] (0:13.89)	1:12.73 [7] (0:11.24)	1:01.49 [6] (0:11.75)	0:49.74 [7] (0:12.13)	0:37.61 [7] (0:12.13)	0:25.48 [5] (0:12.07)	0:13.41 [6] (0:13.41)			
Average Speed [km/h]	51.7	64.2	61.8	60.4	60.1	59.7	53.7			
Top Speed [km/h]	65.7	65.8	63.0	61.8	60.5	61.3	58.9			
Avg. Dist. to Rail [m]	7.8	3.6	3.5	3.0	2.1	4.9	6.3			
Avg. Stride Freq. [Hz]	2.4	2.5	2.4	2.4	2.4	2.4	2.3			
Avg. Stride Length [m]	5.9	7.2	7.2	7.1	7.0	6.8	6.5			





Report Created: Sun 15 June 2025 16:28 GMT+10

[] Ranking at each section and finish

-:--- No data available at this section

NA No data available



Page 14/16

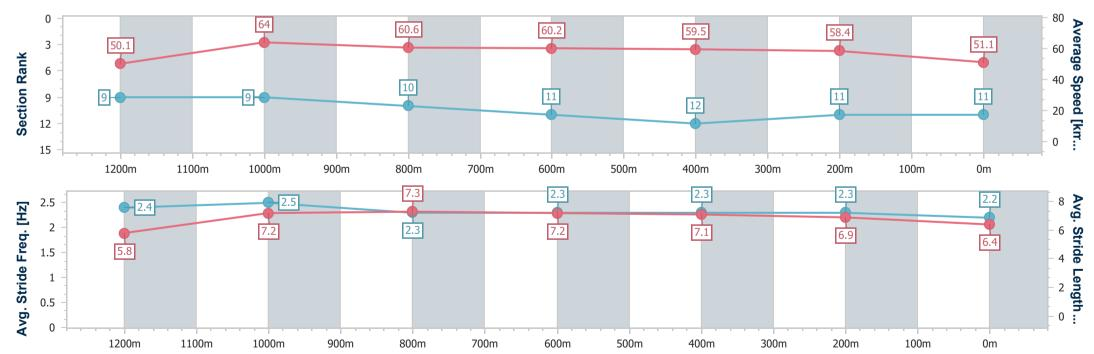
Horse/Jockey Name	Shamiela
Final Rank	11
Fastest Section Time (Section)	0:11.25 (1200m)
Top Speed [km/h] (Section)	66.5 (1200m)
Race State	Finished





15 June 2025 - 12:57 Track Rating: Soft 5, Weather: Fine, Rail Position: +7m Entire

Section	Overall	1200m	1000m	800m	600m	400m	200m
Section Times	1:28.31 [11] (0:14.20)	1:14.11 [9] (0:11.25)	1:02.86 [9] (0:11.99)	0:50.87 [10] (0:12.15)	0:38.72 [11] (0:12.25)	0:26.47 [12] (0:12.37)	0:14.10 [11] (0:14.10)
Average Speed [km/h]	50.1	64.0	60.6	60.2	59.5	58.4	51.1
Top Speed [km/h]	65.6	66.5	62.6	62.3	62.2	59.4	56.9
Avg. Dist. to Rail [m]	6.2	4.0	4.0	2.8	2.5	3.3	3.4
Avg. Stride Freq. [Hz]	2.4	2.5	2.3	2.3	2.3	2.3	2.2
Avg. Stride Length [m]	5.8	7.2	7.3	7.2	7.1	6.9	6.4



Report Created: Sun 15 June 2025 16:28 GMT+10

[] Ranking at each section and finish

-:--- No data available at this section

NA No data available



Page 15/16

Horse/Jockey Name	O'reilly's Shout
Final Rank	12
Fastest Section Time (Section)	0:11.08 (1200m)
Top Speed [km/h] (Section)	66.7 (Overall)
Race State	Finished

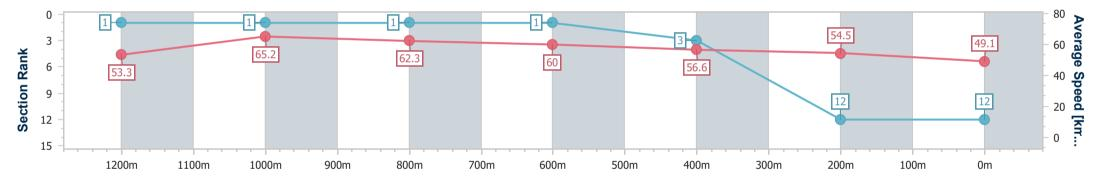


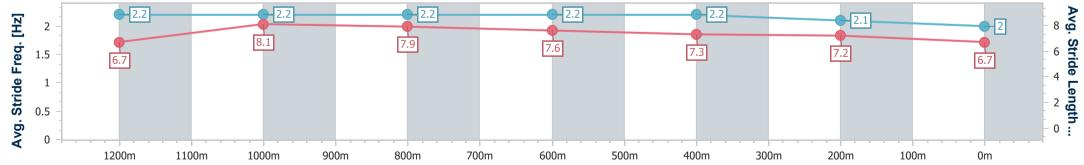


15 June 2025 - 12:57 Track Rating: Soft 5, Weather: Fine, Rail Position: +7m Entire

Section	Overall	1200m	1000m	800m	600m	400m	200m
Section Times	1:28.92 [12] (0:13.53)	1:15.39 [1] (0:11.08)	1:04.31 [1] (0:11.59)	0:52.72 [1] (0:12.11)	0:40.61 [1] (0:12.69)	0:27.92 [3] (0:13.26)	0:14.66 [12] (0:14.66)
Average Speed [km/h]	53.3	65.2	62.3	60.0	56.6	54.5	49.1
Top Speed [km/h]	66.7	66.7	63.9	61.0	58.4	56.4	52.5
Avg. Dist. to Rail [m]	7.3	4.2	2.2	1.1	0.4	0.3	0.2
Avg. Stride Freq. [Hz]	2.2	2.2	2.2	2.2	2.2	2.1	2.0
Avg. Stride Length [m]	6.7	8.1	7.9	7.6	7.3	7.2	6.7

RACING





Report Created: Sun 15 June 2025 16:28 GMT+10

[] Ranking at each section and finish

-:--- No data available at this section

NA No data available



Page 16/16





Track Rating: Good 4, Weather: Fine, Rail Position: +7m Entire

Section Field		5				Overall 1:25.69 (0:13.62)	1200m 1:12.07 (0:11.15)	1000m 1:00.92 (0:12.17)	800m 0:48.75 (0:12.30)	600m 0:36.45 (0:11.96)	400m 0:24.49 (0:11.85)	Last 600m 0:36.45	
Rank	TAE	3 Horse/Jockey	Barrier	Top Speed [km/h]	Fastest Section								Distance Travelled [m]
1	1	GOLDEN CROSS	4	65.5	0:11.44	1:25.69 [1]	1:11.83 [7]	1:00.39 [6]	0:48.14 [7]	0:35.86 [6]	0:23.71 [6]	0:35.86	
		Robbie Dolan		Overall	1200m	(0:13.86)	(0:11.44)	(0:12.25)	(0:12.28)	(0:12.15)	(0:11.55)		
2	13	LORD DANILO	6	66.3	0:11.24	1:25.71 [2]	1:11.50 [10]	1:00.26 [9]	0:48.11 [8]	0:35.87 [7]	0:23.73 [7]	0:35.87	-4
		Rob Thorburn		1200m	1200m	(0:14.21)	(0:11.24)	(0:12.15)	(0:12.24)	(0:12.14)	(0:11.46)		
3	6	MELTDOWN	10	64.3	0:11.47	1:25.75 [3]	1:11.97 [4]	1:00.32 [8]	0:47.98 [10]	0:35.67 [9]	0:23.72 [8]	0:35.67	-1
		Jag Guthmann-Chester		1200m	400m	(0:13.78)	(0:11.65)	(0:12.34)	(0:12.31)	(0:11.95)	(0:11.47)		
4	10	SIX OF WANDS	8	64.1	0:11.47	1:25.82 [4]	1:11.49 [12]	0:59.97 [12]	0:47.82 [12]	0:35.48 [12]	0:23.47 [13]	0:35.48	+3
		Damien Thornton		1200m	400m	(0:14.33)	(0:11.52)	(0:12.15)	(0:12.34)	(0:12.01)	(0:11.47)		
5	15	PRIDE OF SAVABELLA	9	64.7	0:11.39	1:25.90 [5]	1:11.37 [13]	0:59.86 [13]	0:47.79 [13]	0:35.53 [13]	0:23.58 [12]	0:35.53	-2
		Sean Cormack		400m	400m	(0:14.53)	(0:11.51)	(0:12.07)	(0:12.26)	(0:11.95)	(0:11.39)		
6	7	ROCKETTO	13	65.3	0:11.48	1:26.04 [6]	1:11.87 [9]	1:00.34 [11]	0:48.17 [11]	0:35.83 [11]	0:23.85 [10]	0:35.83	-1
		Cejay Graham		1200m	400m	(0:14.17)	(0:11.53)	(0:12.17)	(0:12.34)	(0:11.98)	(0:11.48)		
7	3	LAW MARSHAL	7	64.9	0:11.41	1:26.19 [7]	1:11.90 [11]	1:00.49 [10]	0:48.43 [9]	0:36.06 [10]	0:23.97 [11]	0:36.06	-3
		Michael Rodd		1200m	1200m	(0:14.29)	(0:11.41)	(0:12.06)	(0:12.37)	(0:12.09)	(0:11.59)		
8	2	KALAMIA KING	12	65.4	0:11.00	1:26.24 [8]	1:12.47 [2]	1:01.47 [1]	0:49.30 [1]	0:36.95 [2]	0:24.79 [2]	0:36.95	+3
		Dan McGillivray		1200m	1200m	(0:13.77)	(0:11.00)	(0:12.17)	(0:12.35)	(0:12.16)	(0:12.00)		
9	11	SUGAR ISLAND	11	66.6	0:11.21	1:26.28 [9]	1:12.66 [1]	1:01.45 [2]	0:49.29 [2]	0:37.04 [1]	0:24.75 [4]	0:37.04	-3
		Justin Stanley		1200m	1200m	(0:13.62)	(0:11.21)	(0:12.16)	(0:12.25)	(0:12.29)	(0:11.91)		
10	9	BERTUS	1	66.3	0:11.36	1:26.36 [10]	1:12.52 [6]	1:01.16 [4]	0:49.06 [5]	0:36.70 [5]	0:24.63 [5]	0:36.70	-5
		Georgina Cartwright		Overall	1200m	(0:13.84)	(0:11.36)	(0:12.10)	(0:12.36)	(0:12.07)	(0:11.82)		

Scratched: Use Your Illusion (#8), Ludwig (#4)

Report Created: Sun 15 June 2025 16:52 GMT+10 (Note: Timing is based on position data)

- [] Ranking at each section and finish
- -:--.-- No data available at this section

NA No data available

SCN Saddle cloth number

DNF Did not finish

DNT Did not track



Page 1/17





Track Rating: Good 4, Weather: Fine, Rail Position: +7m Entire

Section Field Times						Overall 1:25.69 (0:13.62)	1200m 1:12.07 (0:11.15)	1000m 1:00.92 (0:12.17)	800m 0:48.75 (0:12.30)	600m 0:36.45 (0:11.96)	400m 0:24.49 (0:11.85)	Last 600m 0:36.45	
Rank	ТАВ	Horse/Jockey	Barrier	Top Speed [km/h]	Fastest Section								Distance Travelled [m]
11	12	WILL IT SNOW	3	65.1	0:11.32	1:26.55 [11]	1:12.52 [8]	1:01.20 [7]	0:49.03 [6]	0:36.60 [8]	0:24.47 [9]	0:36.60	-5
		Jaden Lloyd		1200m	1200m	(0:14.03)	(0:11.32)	(0:12.17)	(0:12.43)	(0:12.13)	(0:11.76)		
12	5	IHAVESEENTHELIGHT	2	66.5	0:11.20	1:26.77 [12]	1:12.96 [5]	1:01.76 [3]	0:49.63 [4]	0:37.45 [4]	0:25.57 [1]	0:37.45	-6
		Cody Collis		200m	1200m	(0:13.81)	(0:11.20)	(0:12.13)	(0:12.18)	(0:11.88)	(0:11.85)		
13	14	MOONLIGHT KICKS	5	65.4	0:11.47	1:27.06 [13]	1:13.28 [3]	1:01.81 [5]	0:49.95 [3]	0:37.76 [3]	0:25.54 [3]	0:37.76	-3
		Emily Lang		1200m	1200m	(0:13.78)	(0:11.47)	(0:11.86)	(0:12.19)	(0:12.22)	(0:12.08)		

Scratched: Use Your Illusion (#8), Ludwig (#4)

Report Created: Sun 15 June 2025 16:52 GMT+10 (Note: Timing is based on position data)

- [] Ranking at each section and finish
- -:--.- No data available at this section

NA No data available

SCN Saddle cloth number **DNF** Did not finish

DNT Did not track



Page 2/17





Track Rating: Good 4, Weather: Fine, Rail Position: +7m Entire

Section Field Times			200m 0:12.64 (0:12.64)						Last 600m 0:36.45	
Rank	TAE	3 Horse/Jockey	Barrier	· Top Speed [km/h]	Fastest Section		Margin			Distance Travelled [m]
1	1	GOLDEN CROSS	4	65.5	0:11.44	0:12.16 [6]	1:25.69		0:35.86	
		Robbie Dolan		Overall	1200m	(0:12.16)				
2	13	LORD DANILO	6	66.3	0:11.24	0:12.27 [2]	0.1L		0:35.87	-4
		Rob Thorburn		1200m	1200m	(0:12.27)				
3	6	MELTDOWN	10	64.3	0:11.47	0:12.25 [5]	0.3L		0:35.67	-1
		Jag Guthmann-Chester		1200m	400m	(0:12.25)				
4	10	SIX OF WANDS	8	64.1	0:11.47	0:12.00 [12]	0.6L		0:35.48	+3
		Damien Thornton		1200m	400m	(0:12.00)				
5	15	PRIDE OF SAVABELLA	9	64.7	0:11.39	0:12.19 [10]	0.9L		0:35.53	-2
		Sean Cormack		400m	400m	(0:12.19)				
6	7	ROCKETTO	13	65.3	0:11.48	0:12.37 [9]	1.7L		0:35.83	-1
		Cejay Graham		1200m	400m	(0:12.37)				
7	3	LAW MARSHAL	7	64.9	0:11.41	0:12.38 [11]	2.5L		0:36.06	-3
		Michael Rodd		1200m	1200m	(0:12.38)				
8	2	KALAMIA KING	12	65.4	0:11.00	0:12.79 [4]	2.7L		0:36.95	+3
		Dan McGillivray		1200m	1200m	(0:12.79)				
9	11	SUGAR ISLAND	11	66.6	0:11.21	0:12.84 [3]	2.9L		0:37.04	-3
		Justin Stanley		1200m	1200m	(0:12.84)				
10	9	BERTUS	1	66.3	0:11.36	0:12.81 [7]	3.3L		0:36.70	-5
		Georgina Cartwright		Overall	1200m	(0:12.81)				

Scratched: Use Your Illusion (#8), Ludwig (#4)

Report Created: Sun 15 June 2025 16:52 GMT+10 (Note: Timing is based on position data)

- [] Ranking at each section and finish
- -:--- No data available at this section

NA No data available

SCNSaddle cloth numberDNFDid not finish

DNT Did not track



Page 3/17





Track Rating: Good 4, Weather: Fine, Rail Position: +7m Entire

Section Field Times					200m 0:12.64 (0:12.64)		Last 600m 0:36.45		
Rank	TAB	B Horse/Jockey	Barrier	Top Speed [km/h]	Fastest Section		Margin		Distance Travelled [m]
11	12	WILL IT SNOW	3	65.1	0:11.32	0:12.71 [13]	4.3L	0:36.60	-5
		Jaden Lloyd		1200m	1200m	(0:12.71)			
12	5	IHAVESEENTHELIGHT	2	66.5	0:11.20	0:13.72 [1]	5.3L	0:37.45	-6
		Cody Collis		200m	1200m	(0:13.72)			
13	14	MOONLIGHT KICKS	5	65.4	0:11.47	0:13.46 [8]	7.1L	0:37.76	-3
		Emily Lang		1200m	1200m	(0:13.46)			

Scratched: Use Your Illusion (#8), Ludwig (#4)

Report Created: Sun 15 June 2025 16:52 GMT+10 (Note: Timing is based on position data)

- [] Ranking at each section and finish
- -:--.- No data available at this section

NA No data available

SCNSaddle cloth numberDNFDid not finish

DNT Did not track



Page 4/17

E

Т

Horse/Jockey Name	Golden Cross
Final Rank	1
Fastest Section Time (Section)	0:11.44 (1200m)
Fop Speed [km/h] (Section)	65.5 (Overall)
Race State	Finished

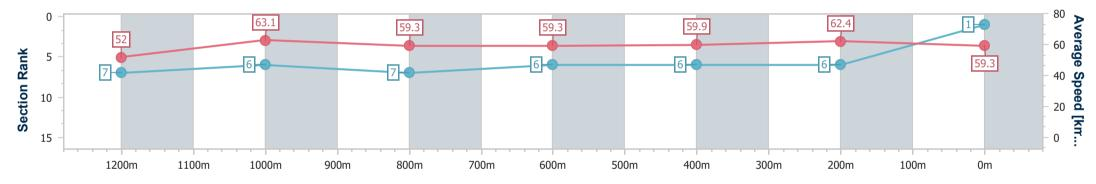


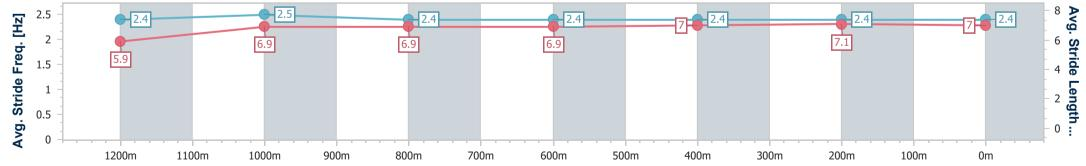
Race 3: BUNDY CHOP SHOP Colts, Geldings and Entires Maiden Handicap - 1400m 15 June 2025 - 13:39



Track Rating: Good 4, Weather: Fine, Rail Position: +7m Entire

Section	Overall	1200m	1000m	800m	600m	400m	200m	
Section Times	1:25.69 [1] (0:13.86)	1:11.83 [7] (0:11.44)	1:00.39 [6] (0:12.25)	0:48.14 [7] (0:12.28)	0:35.86 [6] (0:12.15)	0:23.71 [6] (0:11.55)	0:12.16 [6] (0:12.16)	
Average Speed [km/h]	52.0	63.1	59.3	59.3	59.9	62.4	59.3	
Top Speed [km/h]	65.5	64.4	60.5	60.4	63.2	63.8	61.8	
Avg. Dist. to Rail [m]	4.8	3.5	3.1	2.5	2.0	4.8	5.1	
Avg. Stride Freq. [Hz]	2.4	2.5	2.4	2.4	2.4	2.4	2.4	
Avg. Stride Length [m]	5.9	6.9	6.9	6.9	7.0	7.1	7.0	





Report Created: Sun 15 June 2025 16:52 GMT+10

[] Ranking at each section and finish

-:--- No data available at this section

NA No data available



Page 5/17

Horse/Jockey Name	Lord Danilo
Final Rank	2
Fastest Section Time (Section)	0:11.24 (1200m)
Top Speed [km/h] (Section)	66.3 (1200m)
Race State	Finished

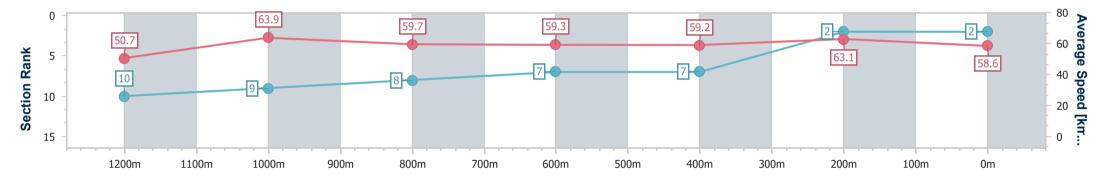


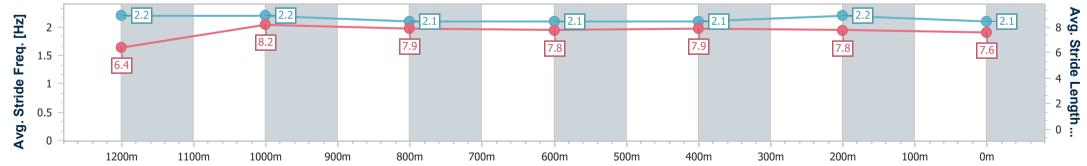
Race 3: BUNDY CHOP SHOP Colts, Geldings and Entires Maiden Handicap - 1400m 15 June 2025 - 13:39



Track Rating: Good 4, Weather: Fine, Rail Position: +7m Entire

Section	Overall	1200m	1000m	800m	600m	400m	200m			
Section Times	1:25.71 [2] (0:14.21)	1:11.50 [10] (0:11.24)	1:00.26 [9] (0:12.15)	0:48.11 [8] (0:12.24)	0:35.87 [7] (0:12.14)	0:23.73 [7] (0:11.46)	0:12.27 [2] (0:12.27)			
Average Speed [km/h]	50.7	63.9	59.7	59.3	59.2	63.1	58.6			
Top Speed [km/h]	66.0	66.3	61.9	60.8	61.9	63.6	61.3			
Avg. Dist. to Rail [m]	5.7	2.9	2.4	1.2	0.2	2.3	3.3			
Avg. Stride Freq. [Hz]	2.2	2.2	2.1	2.1	2.1	2.2	2.1			
Avg. Stride Length [m]	6.4	8.2	7.9	7.8	7.9	7.8	7.6			





Report Created: Sun 15 June 2025 16:52 GMT+10

[] Ranking at each section and finish

No data available at this section (-1) =

No data available NA



Page 6/17

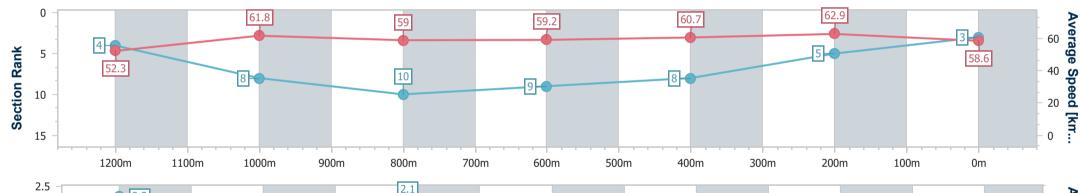
Horse/Jockey Name	Meltdown
Final Rank	3
Fastest Section Time (Section)	0:11.47 (400m)
Top Speed [km/h] (Section)	64.3 (1200m)
Race State	Finished

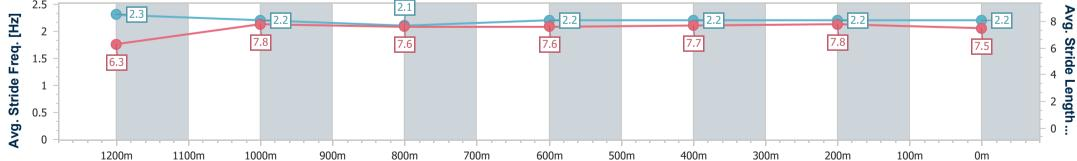




Track Rating: Good 4, Weather: Fine, Rail Position: +7m Entire

Section	Overall	1200m	1000m	800m	600m	400m	200m
Section Times	1:25.75 [3] (0:13.78)	1:11.97 [4] (0:11.65)	1:00.32 [8] (0:12.34)	0:47.98 [10] (0:12.31)	0:35.67 [9] (0:11.95)	0:23.72 [8] (0:11.47)	0:12.25 [5] (0:12.25)
Average Speed [km/h]	52.3	61.8	59.0	59.2	60.7	62.9	58.6
Top Speed [km/h]	64.3	64.3	60.6	60.2	63.4	64.2	60.7
Avg. Dist. to Rail [m]	9.2	5.8	3.5	2.4	1.5	5.3	5.8
Avg. Stride Freq. [Hz]	2.3	2.2	2.1	2.2	2.2	2.2	2.2
Avg. Stride Length [m]	6.3	7.8	7.6	7.6	7.7	7.8	7.5





Report Created: Sun 15 June 2025 16:52 GMT+10

[] Ranking at each section and finish

-:--- No data available at this section

NA No data available



Page 7/17

	Horse/Jockey Name	Six Of Wands
	Final Rank	4
	Fastest Section Time (Section)	0:11.47 (400m)
	Top Speed [km/h] (Section)	64.1 (1200m)
	Race State	Finished



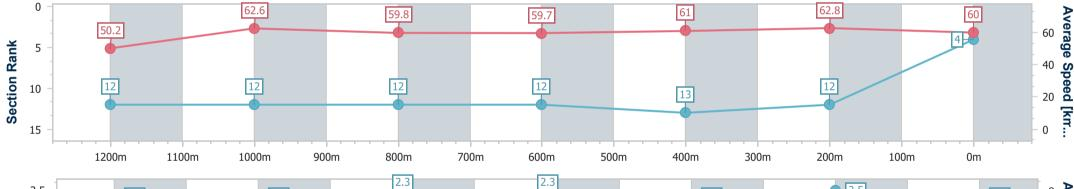


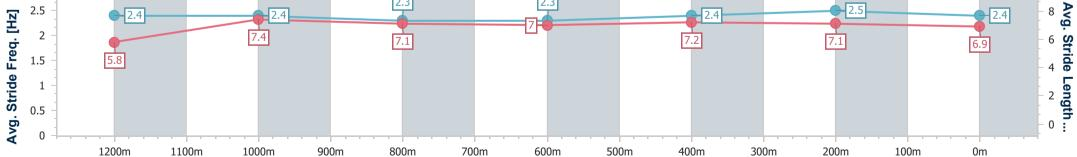
Page 8/17

Track Rating: Good 4, Weather: Fine, Rail Position: +7m Entire

data processed by

S	Section	Overall	1200m	1000m	800m	600m	400m	200m				
Secti	ion Times	1:25.82 [4] (0:14.33)	1:11.49 [12] (0:11.52)	0:59.97 [12] (0:12.15)	0:47.82 [12] (0:12.34)	0:35.48 [12] (0:12.01)	0:23.47 [13] (0:11.47)	0:12.00 [12] (0:12.00)				
Average	Speed [km/h]	50.2	62.6	59.8	59.7	61.0	62.8	60.0				
Top Sp	peed [km/h]	62.8	64.1	61.6	61.2	63.3	63.8	62.2				
Avg. Dis	st. to Rail [m]	9.1	5.1	4.5	3.7	3.2	9.5	10.7				
Avg. Stri	ide Freq. [Hz]	2.4	2.4	2.3	2.3	2.4	2.5	2.4				
Avg. Stri	ide Length [m]	5.8	7.4	7.1	7.0	7.2	7.1	6.9				





Report Created: Sun 15 June 2025 16:52 GMT+10

[] Ranking at each section and finish

-:--- No data available at this section

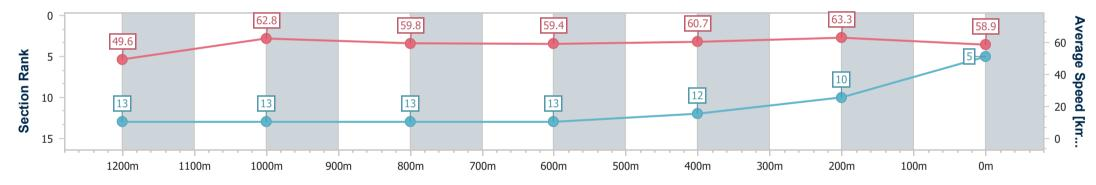
Horse/Jockey Name	Pride Of Savabella
Final Rank	5
Fastest Section Time (Section)	0:11.39 (400m)
Top Speed [km/h] (Section)	64.7 (400m)
Race State	Finished

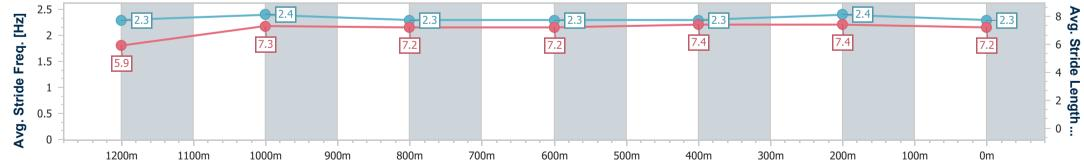




Track Rating: Good 4, Weather: Fine, Rail Position: +7m Entire

Section	Overall	1200m	1000m	800m	600m	400m	200m
Section Times	1:25.90 [5] (0:14.53)	1:11.37 [13] (0:11.51)	0:59.86 [13] (0:12.07)	0:47.79 [13] (0:12.26)	0:35.53 [13] (0:11.95)	0:23.58 [12] (0:11.39)	0:12.19 [10] (0:12.19)
Average Speed [km/h]	49.6	62.8	59.8	59.4	60.7	63.3	58.9
Top Speed [km/h]	62.9	63.9	61.1	59.7	63.3	64.7	60.4
Avg. Dist. to Rail [m]	7.5	3.5	2.5	1.0	1.5	4.5	3.1
Avg. Stride Freq. [Hz]	2.3	2.4	2.3	2.3	2.3	2.4	2.3
Avg. Stride Length [m]	5.9	7.3	7.2	7.2	7.4	7.4	7.2





Report Created: Sun 15 June 2025 16:52 GMT+10

[] Ranking at each section and finish

-:--- No data available at this section

NA No data available



Page 9/17

Horse/Jockey Name	Rocketto
Final Rank	6
Fastest Section Time (Section)	0:11.48 (400m)
Top Speed [km/h] (Section)	65.3 (1200m)
Race State	Finished

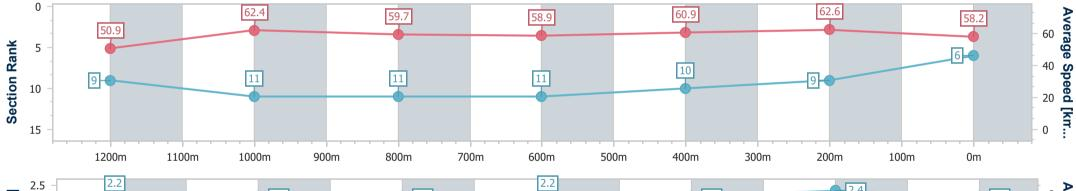
Sunshine CoastProfessional

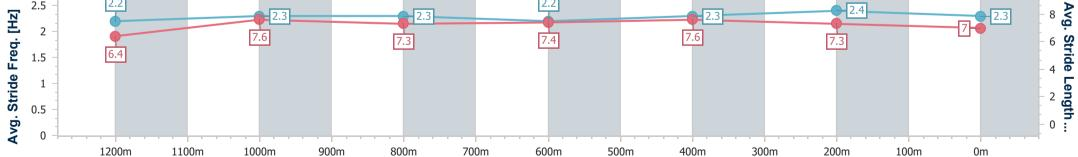
Race 3: BUNDY CHOP SHOP Colts, Geldings and Entires Maiden Handicap - 1400m 15 June 2025 - 13:39



Track Rating: Good 4, Weather: Fine, Rail Position: +7m Entire

Section	Overall	1200m	1000m	800m	600m	400m	200m
Section Times	1:26.04 [6] (0:14.17)	1:11.87 [9] (0:11.53)	1:00.34 [11] (0:12.17)	0:48.17 [11] (0:12.34)	0:35.83 [11] (0:11.98)	0:23.85 [10] (0:11.48)	0:12.37 [9] (0:12.37)
Average Speed [km/h]	50.9	62.4	59.7	58.9	60.9	62.6	58.2
Top Speed [km/h]	64.7	65.3	60.9	59.6	63.6	63.6	60.8
Avg. Dist. to Rail [m]	12.7	4.5	2.6	1.9	2.1	7.6	9.2
Avg. Stride Freq. [Hz]	2.2	2.3	2.3	2.2	2.3	2.4	2.3
Avg. Stride Length [m]	6.4	7.6	7.3	7.4	7.6	7.3	7.0





Report Created: Sun 15 June 2025 16:52 GMT+10

[] Ranking at each section and finish

No data available at this section -0----

No data available NA



Page 10/17

1	

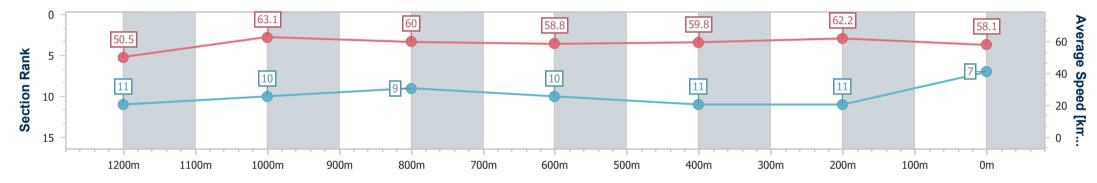
Horse/Jockey Name	Law Marshal
Final Rank	7
Fastest Section Time (Section)	0:11.41 (1200m)
Top Speed [km/h] (Section)	64.9 (1200m)
Race State	Finished

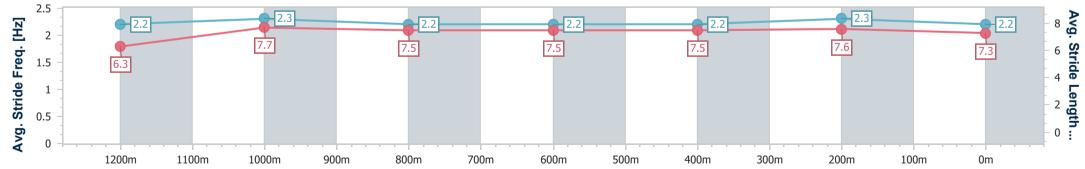




Track Rating: Good 4, Weather: Fine, Rail Position: +7m Entire

	Section	Overall	1200m	1000m	800m	600m	400m	200m		
Se	ection Times	1:26.19 [7] (0:14.29)	1:11.90 [11] (0:11.41)	1:00.49 [10] (0:12.06)	0:48.43 [9] (0:12.37)	0:36.06 [10] (0:12.09)	0:23.97 [11] (0:11.59)	0:12.38 [11] (0:12.38)		
Avera	ige Speed [km/h]	50.5	63.1	60.0	58.8	59.8	62.2	58.1		
Тор	o Speed [km/h]	63.1	64.9	61.7	60.0	61.5	62.9	60.7		
Avg.	Dist. to Rail [m]	6.8	3.6	2.7	2.0	0.5	1.1	0.7		
Avg.	Stride Freq. [Hz]	2.2	2.3	2.2	2.2	2.2	2.3	2.2		
Avg. S	Stride Length [m]	6.3	7.7	7.5	7.5	7.5	7.6	7.3		





Report Created: Sun 15 June 2025 16:52 GMT+10

[] Ranking at each section and finish

-:--- No data available at this section

NA No data available



Page 11/17

Horse/Jockey Name	Kalamia King
Final Rank	8
Fastest Section Time (Section)	0:11.00 (1200m)
Top Speed [km/h] (Section)	65.4 (1200m)
Race State	Finished

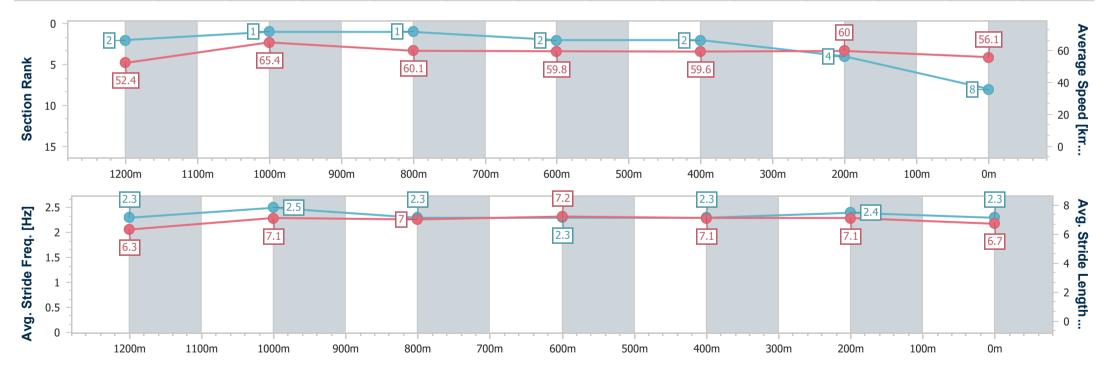


Race 3: BUNDY CHOP SHOP Colts, Geldings and Entires Maiden Handicap - 1400m 15 June 2025 - 13:39



Track Rating: Good 4, Weather: Fine, Rail Position: +7m Entire

Section	Overall	1200m	1000m	800m	600m	400m	200m
Section Times	1:26.24 [8] (0:13.77)	1:12.47 [2] (0:11.00)	1:01.47 [1] (0:12.17)	0:49.30 [1] (0:12.35)	0:36.95 [2] (0:12.16)	0:24.79 [2] (0:12.00)	0:12.79 [4] (0:12.79)
Average Speed [km/h]	52.4	65.4	60.1	59.8	59.6	60.0	56.1
Top Speed [km/h]	64.9	65.4	62.2	60.7	60.8	61.5	58.5
Avg. Dist. to Rail [m]	12.2	9.1	6.0	4.3	1.6	1.6	2.2
Avg. Stride Freq. [Hz]	2.3	2.5	2.3	2.3	2.3	2.4	2.3
Avg. Stride Length [m]	6.3	7.1	7.0	7.2	7.1	7.1	6.7



Report Created: Sun 15 June 2025 16:52 GMT+10

[] Ranking at each section and finish

No data available at this section (-1) =

No data available NA



Page 12/17

Horse/Jockey Name	Sugar Island
Final Rank	9
Fastest Section Time (Section)	0:11.21 (1200m)
Top Speed [km/h] (Section)	66.6 (1200m)
Race State	Finished



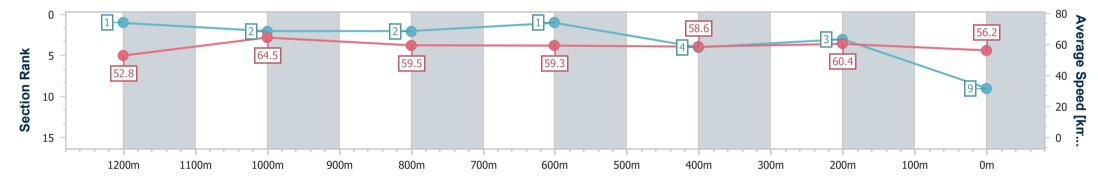
Race 3: BUNDY CHOP SHOP Colts, Geldings and Entires Maiden Handicap - 1400m 15 June 2025 - 13:39

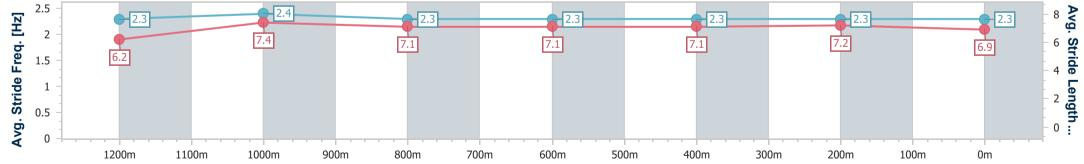


Track Rating: Good 4, Weather: Fine, Rail Position: +7m Entire

Section	Overall	1200m	1000m	800m	600m	400m	200m
Section Times	1:26.28 [9] (0:13.62)	1:12.66 [1] (0:11.21)	1:01.45 [2] (0:12.16)	0:49.29 [2] (0:12.25)	0:37.04 [1] (0:12.29)	0:24.75 [4] (0:11.91)	0:12.84 [3] (0:12.84)
Average Speed [km/h]	52.8	64.5	59.5	59.3	58.6	60.4	56.2
Top Speed [km/h]	66.6	66.6	62.8	60.0	60.0	61.1	59.7
Avg. Dist. to Rail [m]	11.1	5.9	2.9	1.7	0.8	1.1	1.3
Avg. Stride Freq. [Hz]	2.3	2.4	2.3	2.3	2.3	2.3	2.3
Avg. Stride Length [m]	6.2	7.4	7.1	7.1	7.1	7.2	6.9

RACING





Report Created: Sun 15 June 2025 16:52 GMT+10

[] Ranking at each section and finish

No data available at this section (-1) =

NA No data available



Page 13/17

Horse/Jockey Name	Bertus
Final Rank	10
Fastest Section Time (Section)	0:11.36 (1200m)
Top Speed [km/h] (Section)	66.3 (Overall)
Race State	Finished



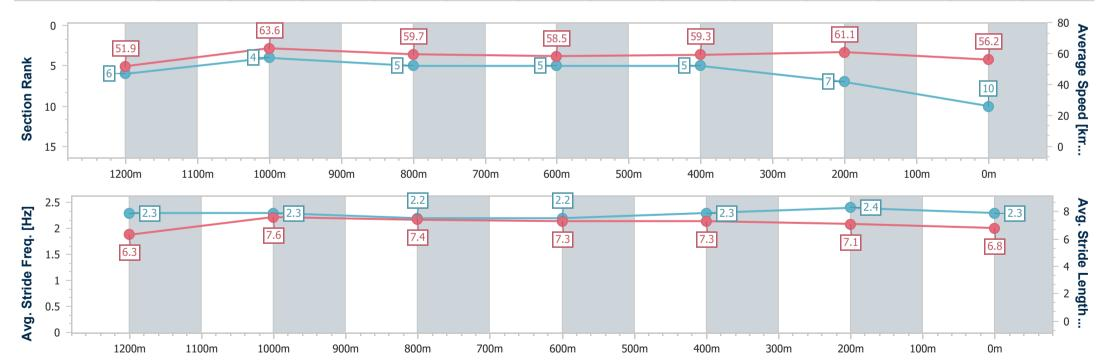


Page 14/17

Track Rating: Good 4, Weather: Fine, Rail Position: +7m Entire

data processed by

Section	Overall	1200m	1000m	800m	600m	400m	200m
Section Times	1:26.36 [10] (0:13.84)	1:12.52 [6] (0:11.36)	1:01.16 [4] (0:12.10)	0:49.06 [5] (0:12.36)	0:36.70 [5] (0:12.07)	0:24.63 [5] (0:11.82)	0:12.81 [7] (0:12.81)
Average Speed [km/h]	51.9	63.6	59.7	58.5	59.3	61.1	56.2
Top Speed [km/h]	66.3	65.2	61.9	59.3	61.9	62.2	59.5
Avg. Dist. to Rail [m]	2.9	2.3	1.9	0.6	0.5	0.7	1.1
Avg. Stride Freq. [Hz]	2.3	2.3	2.2	2.2	2.3	2.4	2.3
Avg. Stride Length [m]	6.3	7.6	7.4	7.3	7.3	7.1	6.8



Report Created: Sun 15 June 2025 16:52 GMT+10

[] Ranking at each section and finish

-:--- No data available at this section

Horse/Jockey Name	Will It Snow
Final Rank	11
Fastest Section Time (Section)	0:11.32 (1200m)
Top Speed [km/h] (Section)	65.1 (1200m)
Race State	Finished

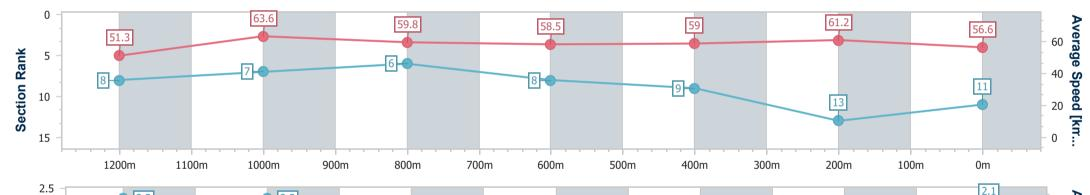


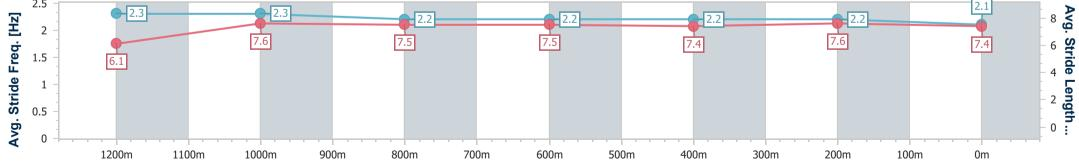
Race 3: BUNDY CHOP SHOP Colts, Geldings and Entires Maiden Handicap - 1400m 15 June 2025 - 13:39



Track Rating: Good 4, Weather: Fine, Rail Position: +7m Entire

Section	Overall	1200m	1000m	800m	600m	400m	200m
Section Times	1:26.55 [11] (0:14.03)	1:12.52 [8] (0:11.32)	1:01.20 [7] (0:12.17)	0:49.03 [6] (0:12.43)	0:36.60 [8] (0:12.13)	0:24.47 [9] (0:11.76)	0:12.71 [13] (0:12.71)
Average Speed [km/h]	51.3	63.6	59.8	58.5	59.0	61.2	56.6
Top Speed [km/h]	64.3	65.1	61.7	59.1	60.6	62.4	59.5
Avg. Dist. to Rail [m]	4.9	3.4	3.2	1.9	1.3	0.6	0.5
Avg. Stride Freq. [Hz]	2.3	2.3	2.2	2.2	2.2	2.2	2.1
Avg. Stride Length [m]	6.1	7.6	7.5	7.5	7.4	7.6	7.4





Report Created: Sun 15 June 2025 16:52 GMT+10

[] Ranking at each section and finish

No data available at this section -0----

No data available NA



Page 15/17

Horse/Jockey Name	Ihaveseenthelight
Final Rank	12
Fastest Section Time (Section)	0:11.20 (1200m)
Top Speed [km/h] (Section)	66.5 (200m)
Race State	Finished





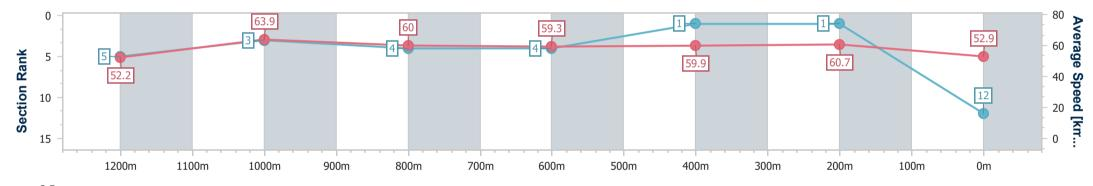
Page 16/17

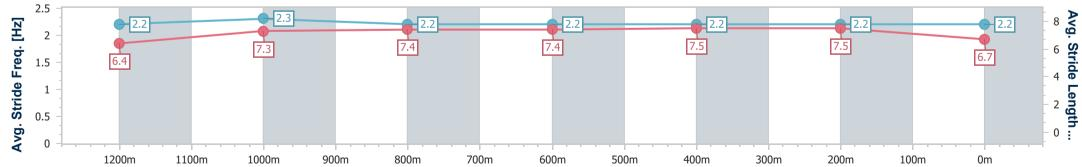
Track Rating: Good 4, Weather: Fine, Rail Position: +7m Entire

data processed by

Section	Overall	1200m	1000m	800m	600m	400m	200m
Section Times	1:26.77 [12] (0:13.81)	1:12.96 [5] (0:11.20)	1:01.76 [3] (0:12.13)	0:49.63 [4] (0:12.18)	0:37.45 [4] (0:11.88)	0:25.57 [1] (0:11.85)	0:13.72 [1] (0:13.72)
Average Speed [km/h]	52.2	63.9	60.0	59.3	59.9	60.7	52.9
Top Speed [km/h]	66.1	66.1	62.2	59.3	61.3	62.0	66.5
Avg. Dist. to Rail [m]	3.8	4.4	3.7	0.8	1.9	2.0	8.3
Avg. Stride Freq. [Hz]	2.2	2.3	2.2	2.2	2.2	2.2	2.2
Avg. Stride Length [m]	6.4	7.3	7.4	7.4	7.5	7.5	6.7

RACING





Report Created: Sun 15 June 2025 16:52 GMT+10

[] Ranking at each section and finish

-:--- No data available at this section

Horse/Jockey Name	Moonlight Kicks
Final Rank	13
Fastest Section Time (Section)	0:11.47 (1200m)
Top Speed [km/h] (Section)	65.4 (1200m)
Race State	Finished

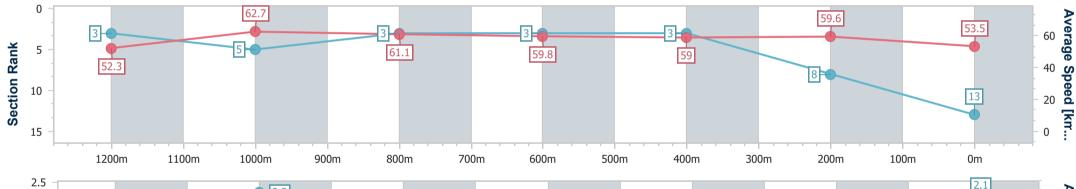


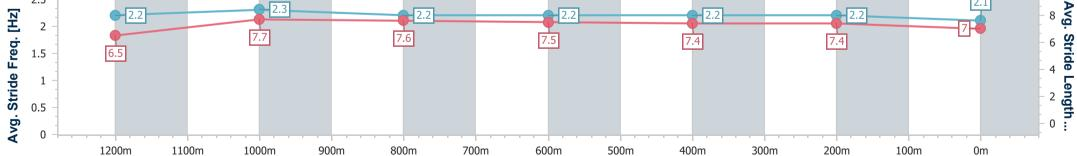


Track Rating: Good 4, Weather: Fine, Rail Position: +7m Entire

Section	Overall	1200m	1000m	800m	600m	400m	200m
Section Times	1:27.06 [13] (0:13.78)	1:13.28 [3] (0:11.47)	1:01.81 [5] (0:11.86)	0:49.95 [3] (0:12.19)	0:37.76 [3] (0:12.22)	0:25.54 [3] (0:12.08)	0:13.46 [8] (0:13.46)
Average Speed [km/h]	52.3	62.7	61.1	59.8	59.0	59.6	53.5
Top Speed [km/h]	65.2	65.4	62.7	61.0	60.6	61.4	56.8
Avg. Dist. to Rail [m]	6.6	4.7	3.6	1.7	0.6	3.3	5.0
Avg. Stride Freq. [Hz]	2.2	2.3	2.2	2.2	2.2	2.2	2.1
Avg. Stride Length [m]	6.5	7.7	7.6	7.5	7.4	7.4	7.0

RACING





Report Created: Sun 15 June 2025 16:52 GMT+10

[] Ranking at each section and finish

-:--- No data available at this section

NA No data available



Page 17/17



Sunshine CoastProfessional Race 4: SCANLANS ENGINEERING BUNDABERG OPEN Handicap -1400m 15 June 2025 - 14:18



Track Rating: Good 4, Weather: Fine, Rail Position: +7m Entire

Sectio Field		5				Overall 1:24.11 (0:13.90)	1200m 1:10.21 (0:11.15)	1000m 0:59.06 (0:11.99)	800m 0:47.07 (0:11.95)	600m 0:35.12 (0:11.66)	400m 0:23.46 (0:11.36)	Last 600m 0:35.12	
Rank	TAB	Horse/Jockey	Barrier	Top Speed [km/h]	Fastest Section								Distance Travelled [m]
1	3	THE DROVER	1	65.8	0:11.17	1:24.11 [1]	1:09.87 [5]	0:58.70 [5]	0:46.65 [5]	0:34.54 [5]	0:23.01 [3]	0:34.54	
		Robbie Dolan		1200m	1200m	(0:14.24)	(0:11.17)	(0:12.05)	(0:12.11)	(0:11.53)	(0:11.31)		
2	5	TONNEOFGRIT	7	67.9	0:11.15	1:24.17 [2]	1:10.27 [2]	0:59.12 [1]	0:47.13 [1]	0:35.18 [1]	0:23.52 [1]	0:35.18	-2
		Rob Thorburn		1200m	1200m	(0:13.90)	(0:11.15)	(0:11.99)	(0:11.95)	(0:11.66)	(0:11.36)		
3	7	CELESTIAL FURY	3	64.1	0:11.35	1:24.51 [3]	1:09.99 [7]	0:58.62 [7]	0:46.62 [7]	0:34.73 [6]	0:23.13 [4]	0:34.73	-1
		Cejay Graham		1200m	400m	(0:14.52)	(0:11.37)	(0:12.00)	(0:11.89)	(0:11.60)	(0:11.35)		
4	2	WINSTON SMURFHILL	2	65.9	0:11.25	1:24.85 [4]	1:10.95 [1]	0:59.70 [3]	0:47.69 [3]	0:35.58 [2]	0:23.76 [2]	0:35.58	+5
		Bailey Wheeler		Overall	1200m	(0:13.90)	(0:11.25)	(0:12.01)	(0:12.11)	(0:11.82)	(0:11.41)		
5	6	BAK DA MAN	4	64.8	0:11.27	1:25.77 [5]	1:11.67 [4]	1:00.40 [4]	0:48.33 [4]	0:36.20 [4]	0:24.17 [6]	0:36.20	+4
		Taylor Marshall		1200m	1200m	(0:14.10)	(0:11.27)	(0:12.07)	(0:12.13)	(0:12.03)	(0:11.72)		
6	1	COIN TOSS	5	67.2	0:11.17	1:25.80 [6]	1:11.84 [3]	1:00.67 [2]	0:48.69 [2]	0:36.39 [3]	0:24.27 [5]	0:36.39	+7
		Jake Molloy		Overall	1200m	(0:13.96)	(0:11.17)	(0:11.98)	(0:12.30)	(0:12.12)	(0:11.80)		
7	4	ROLL UP	6	63.5	0:11.45	1:29.37 [7]	1:15.09 [6]	1:03.64 [6]	0:51.57 [6]	0:39.58 [7]	0:27.47 [7]	0:39.58	+6
		Emily Lang		1200m	1200m	(0:14.28)	(0:11.45)	(0:12.07)	(0:11.99)	(0:12.11)	(0:12.15)		

Report Created: Sun 15 June 2025 16:59 GMT+10 (Note: Timing is based on position data)

- [] Ranking at each section and finish
- -:--- No data available at this section

NA No data available

SCN Saddle cloth number

DNF Did not finish

DNT Did not track



Page 1/9



Sunshine CoastProfessional Race 4: SCANLANS ENGINEERING BUNDABERG OPEN Handicap -1400m 15 June 2025 - 14:18



Track Rating: Good 4, Weather: Fine, Rail Position: +7m Entire

Sectio Field 1		5				200m 0:12.10 (0:12.10)			Last 600m 0:35.12	
Rank	TAE	B Horse/Jockey	Barrier	Top Speed [km/h]	Fastest Section		Margin			Distance Travelled [m]
1	3	THE DROVER	1	65.8	0:11.17	0:11.70 [2]	1:24.11		0:34.54	
		Robbie Dolan		1200m	1200m	(0:11.70)				
2	5	TONNEOFGRIT	7	67.9	0:11.15	0:12.16 [1]	0.2L		0:35.18	-2
		Rob Thorburn		1200m	1200m	(0:12.16)				
3	7	CELESTIAL FURY	3	64.1	0:11.35	0:11.78 [4]	2.2L		0:34.73	-1
		Cejay Graham		1200m	400m	(0:11.78)				
4	2	WINSTON SMURFHILL	2	65.9	0:11.25	0:12.35 [3]	4L		0:35.58	+5
		Bailey Wheeler		Overall	1200m	(0:12.35)				
5	6	BAK DA MAN	4	64.8	0:11.27	0:12.45 [5]	9.3L		0:36.20	+4
		Taylor Marshall		1200m	1200m	(0:12.45)				
6	1	COIN TOSS	5	67.2	0:11.17	0:12.47 [6]	9.5L		0:36.39	+7
		Jake Molloy		Overall	1200m	(0:12.47)				
7	4	ROLL UP	6	63.5	0:11.45	0:15.32 [7]	30.3L		0:39.58	+6
		Emily Lang		1200m	1200m	(0:15.32)				

Report Created: Sun 15 June 2025 16:59 GMT+10 (Note: Timing is based on position data)

[] Ranking at each section and finish

-:--- No data available at this section

NA No data available

SCN Saddle cloth number

DNF Did not finish

DNT Did not track



Page 2/9

Horse/Jockey Name	The Drover
Final Rank	1
Fastest Section Time (Section)	0:11.17 (1200m)
Top Speed [km/h] (Section)	65.8 (1200m)
Race State	Finished

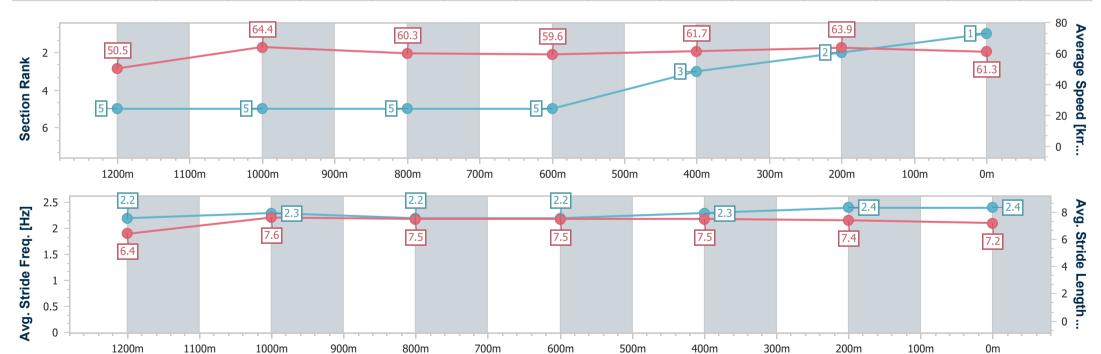
Sunshine CoastProfessional

Race 4: SCANLANS ENGINEERING BUNDABERG OPEN Handicap - 1400m



15 June 2025 - 14:18 Track Rating: Good 4, Weather: Fine, Rail Position: +7m Entire

Section	Overall	1200m	1000m	800m	600m	400m	200m
Section Times	1:24.11 [1] (0:14.24)	1:09.87 [5] (0:11.17)	0:58.70 [5] (0:12.05)	0:46.65 [5] (0:12.11)	0:34.54 [5] (0:11.53)	0:23.01 [3] (0:11.31)	0:11.70 [2] (0:11.70)
Average Speed [km/h]	50.5	64.4	60.3	59.6	61.7	63.9	61.3
Top Speed [km/h]	65.0	65.8	62.2	61.2	63.6	64.5	63.1
Avg. Dist. to Rail [m]	3.3	2.8	2.3	0.6	1.4	0.6	1.1
Avg. Stride Freq. [Hz]	2.2	2.3	2.2	2.2	2.3	2.4	2.4
Avg. Stride Length [m]	6.4	7.6	7.5	7.5	7.5	7.4	7.2



Report Created: Sun 15 June 2025 16:59 GMT+10

[] Ranking at each section and finish

No data available at this section -0----

No data available NA



Page 3/9

Horse/Jockey Name	Tonneofgrit
Final Rank	2
Fastest Section Time (Section)	0:11.15 (1200m)
Top Speed [km/h] (Section)	67.9 (1200m)
Race State	Finished

Sunshine CoastProfessional

Race 4: SCANLANS ENGINEERING BUNDABERG OPEN Handicap - 1400m



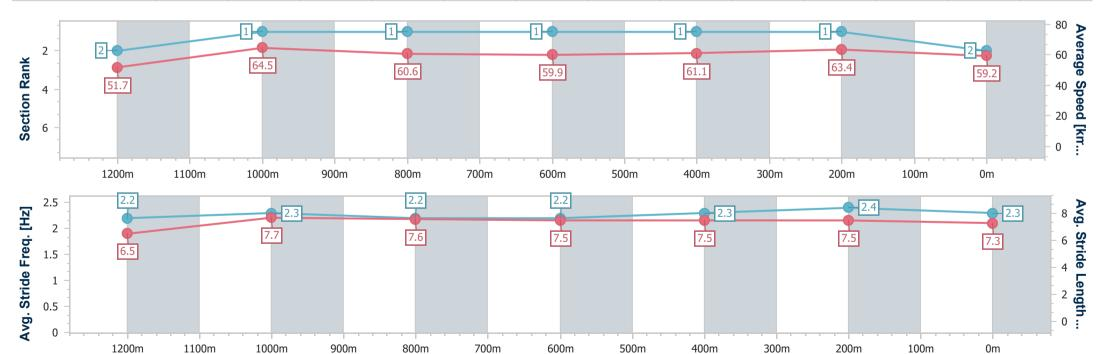
Page 4/9

data processed by

15 June 2025 - 14:18 Track Rating: Good 4, Weather: Fine, Rail Position: +7m Entire

Section	Overall	1200m	1000m	800m	600m	400m	200m
Section Times	1:24.17 [2] (0:13.90)	1:10.27 [2] (0:11.15)	0:59.12 [1] (0:11.99)	0:47.13 [1] (0:11.95)	0:35.18 [1] (0:11.66)	0:23.52 [1] (0:11.36)	0:12.16 [1] (0:12.16)
Average Speed [km/h]	51.7	64.5	60.6	59.9	61.1	63.4	59.2
Top Speed [km/h]	66.1	67.9	61.7	60.2	62.6	64.3	63.3
Avg. Dist. to Rail [m]	9.3	5.0	3.1	1.3	1.7	0.8	2.7
Avg. Stride Freq. [Hz]	2.2	2.3	2.2	2.2	2.3	2.4	2.3
Avg. Stride Length [m]	6.5	7.7	7.6	7.5	7.5	7.5	7.3

RACING



Report Created: Sun 15 June 2025 16:59 GMT+10

[] Ranking at each section and finish

No data available at this section (-1) =

No data available NA

Horse/Jockey Name	Celestial Fury
Final Rank	3
Fastest Section Time (Section)	0:11.35 (400m)
Top Speed [km/h] (Section)	64.1 (1200m)
Race State	Finished



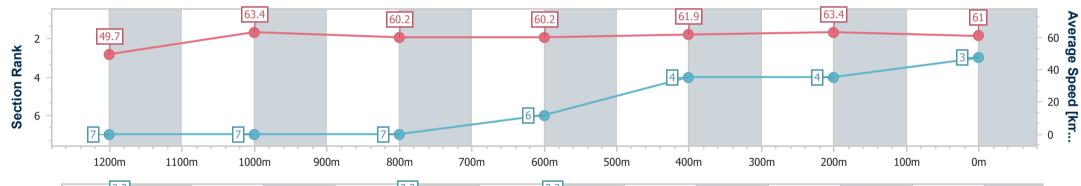
Race 4: SCANLANS ENGINEERING BUNDABERG OPEN Handicap - 1400m

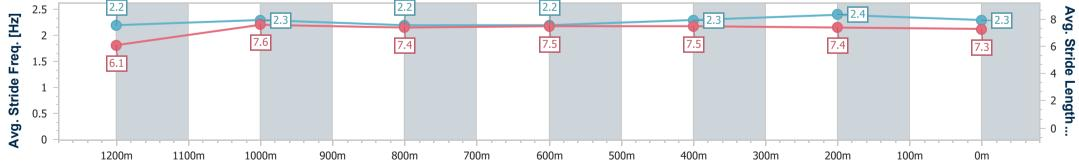


15 June 2025 - 14:18 Track Rating: Good 4, Weather: Fine, Rail Position: +7m Entire

Section	Overall	1200m	1000m	800m	600m	400m	200m
Section Times	1:24.51 [3] (0:14.52)	1:09.99 [7] (0:11.37)	0:58.62 [7] (0:12.00)	0:46.62 [7] (0:11.89)	0:34.73 [6] (0:11.60)	0:23.13 [4] (0:11.35)	0:11.78 [4] (0:11.78)
Average Speed [km/h]	49.7	63.4	60.2	60.2	61.9	63.4	61.0
Top Speed [km/h]	64.0	64.1	62.2	61.4	63.1	63.8	63.0
Avg. Dist. to Rail [m]	4.6	2.8	2.1	0.8	1.0	1.0	4.3
Avg. Stride Freq. [Hz]	2.2	2.3	2.2	2.2	2.3	2.4	2.3
Avg. Stride Length [m]	6.1	7.6	7.4	7.5	7.5	7.4	7.3

RACING





Report Created: Sun 15 June 2025 16:59 GMT+10

[] Ranking at each section and finish

-:--- No data available at this section

NA No data available



Page 5/9

Horse/Jockey Name	Winston Smurfhill	
Final Rank	4	0
Fastest Section Time (Section)	0:11.25 (1200m)	
Top Speed [km/h] (Section)	65.9 (Overall)	
Race State	Finished	

Race 4: SCANLANS ENGINEERING BUNDABERG OPEN Handicap - 1400m 15 June 2025 - 14:18

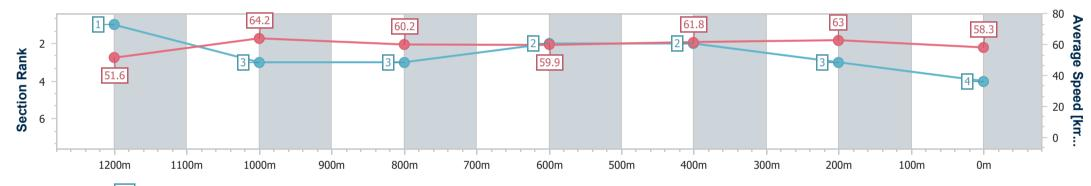


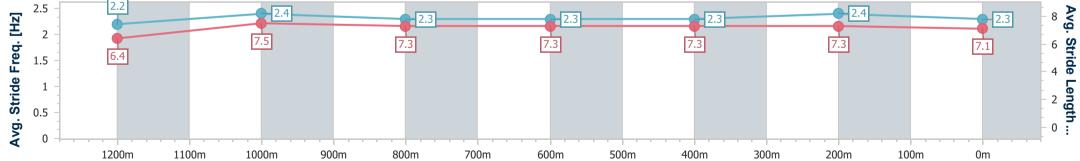
Page 6/9

Track Rating: Good 4, Weather: Fine, Rail Position: +7m Entire

data processed by

Section	Overall	1200m	1000m	800m	600m	400m	200m	
Section Times	1:24.85 [4] (0:13.90)	1:10.95 [1] (0:11.25)	0:59.70 [3] (0:12.01)	0:47.69 [3] (0:12.11)	0:35.58 [2] (0:11.82)	0:23.76 [2] (0:11.41)	0:12.35 [3] (0:12.35)	
Average Speed [km/h]	51.6	64.2	60.2	59.9	61.8	63.0	58.3	
Top Speed [km/h]	65.9	65.9	60.8	61.5	63.0	64.6	60.9	
Avg. Dist. to Rail [m]	4.6	2.5	2.1	1.7	2.1	3.1	3.6	
Avg. Stride Freq. [Hz]	2.2	2.4	2.3	2.3	2.3	2.4	2.3	
Avg. Stride Length [m]	6.4	7.5	7.3	7.3	7.3	7.3	7.1	





Report Created: Sun 15 June 2025 16:59 GMT+10

[] Ranking at each section and finish

-:--- No data available at this section

Horse/Jockey Name	Bak Da Man
Final Rank	5
Fastest Section Time (Section)	0:11.27 (1200m)
Top Speed [km/h] (Section)	64.8 (1200m)
Race State	Finished



Race 4: SCANLANS ENGINEERING BUNDABERG OPEN Handicap - 1400m



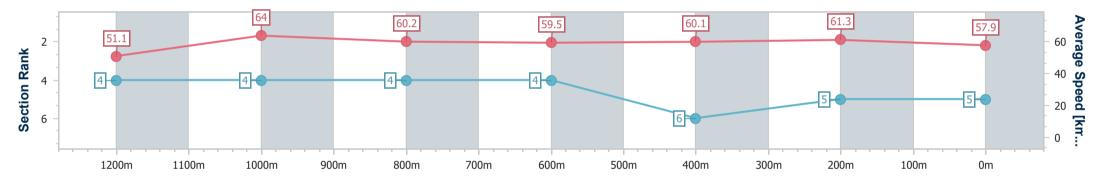
Page 7/9

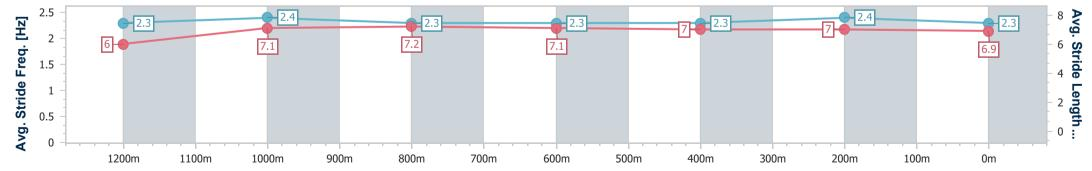
15 June 2025 - 14:18 Track Rating: Good 4, Weather: Fine, Rail Position: +7m Entire

data processed by

Section	Overall	1200m	1000m	800m	600m	400m	200m			
Section Times	1:25.77 [5] (0:14.10)	1:11.67 [4] (0:11.27)	1:00.40 [4] (0:12.07)	0:48.33 [4] (0:12.13)	0:36.20 [4] (0:12.03)	0:24.17 [6] (0:11.72)	0:12.45 [5] (0:12.45)			
Average Speed [km/h]	51.1	64.0	60.2	59.5	60.1	61.3	57.9			
Top Speed [km/h]	63.8	64.8	62.7	60.5	61.7	62.1	60.8			
Avg. Dist. to Rail [m]	5.4	3.6	3.2	0.9	0.5	3.5	4.1			
Avg. Stride Freq. [Hz]	2.3	2.4	2.3	2.3	2.3	2.4	2.3			
Avg. Stride Length [m]	6.0	7.1	7.2	7.1	7.0	7.0	6.9			

RACING





Report Created: Sun 15 June 2025 16:59 GMT+10

[] Ranking at each section and finish

-:--- No data available at this section

Horse/Jockey Name	Coin Toss
Final Rank	6
Fastest Section Time (Section)	0:11.17 (1200m)
Top Speed [km/h] (Section)	67.2 (Overall)
Race State	Finished



Race 4: SCANLANS ENGINEERING BUNDABERG OPEN Handicap - 1400m

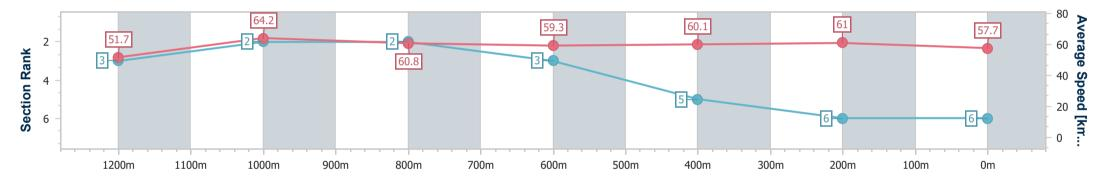


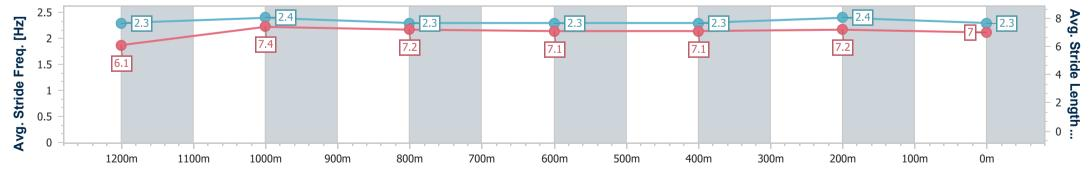
Page 8/9

15 June 2025 - 14:18 Track Rating: Good 4, Weather: Fine, Rail Position: +7m Entire

data processed by

Section	Overall	1200m	1000m	800m	600m	400m	200m
Section Times	1:25.80 [6] (0:13.96)	1:11.84 [3] (0:11.17)	1:00.67 [2] (0:11.98)	0:48.69 [2] (0:12.30)	0:36.39 [3] (0:12.12)	0:24.27 [5] (0:11.80)	0:12.47 [6] (0:12.47)
Average Speed [km/h]	51.7	64.2	60.8	59.3	60.1	61.0	57.7
Top Speed [km/h]	67.2	65.6	63.2	60.7	61.4	62.1	59.6
Avg. Dist. to Rail [m]	7.6	4.9	3.7	2.4	1.6	2.7	3.0
Avg. Stride Freq. [Hz]	2.3	2.4	2.3	2.3	2.3	2.4	2.3
Avg. Stride Length [m]	6.1	7.4	7.2	7.1	7.1	7.2	7.0





Report Created: Sun 15 June 2025 16:59 GMT+10

[] Ranking at each section and finish

-:--- No data available at this section

Horse/Jockey Name	Roll Up
Final Rank	7
Fastest Section Time (Section)	0:11.45 (1200m)
Top Speed [km/h] (Section)	63.5 (1200m)
Race State	Finished

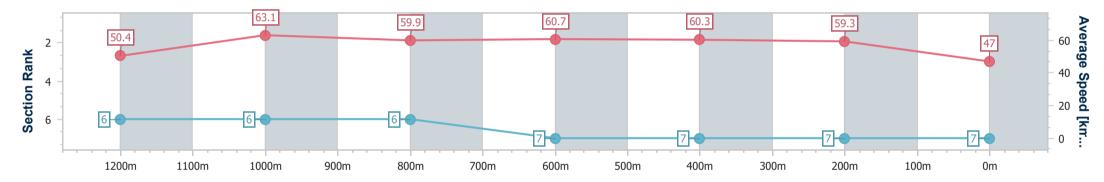
Sunshine CoastProfessional

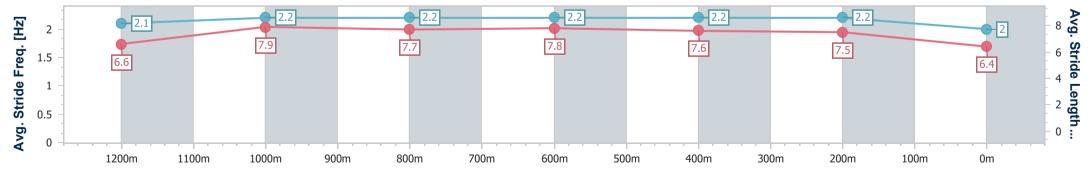
Race 4: SCANLANS ENGINEERING BUNDABERG OPEN Handicap - 1400m



15 June 2025 - 14:18 Track Rating: Good 4, Weather: Fine, Rail Position: +7m Entire

Section	Overall	1200m	1000m	800m	600m	400m	200m	
Section Times	1:29.37 [7] (0:14.28)	1:15.09 [6] (0:11.45)	1:03.64 [6] (0:12.07)	0:51.57 [6] (0:11.99)	0:39.58 [7] (0:12.11)	0:27.47 [7] (0:12.15)	0:15.32 [7] (0:15.32)	
Average Speed [km/h]	50.4	63.1	59.9	60.7	60.3	59.3	47.0	
Top Speed [km/h]	63.3	63.5	62.7	61.3	61.1	60.8	56.5	
Avg. Dist. to Rail [m]	7.9	4.4	3.5	1.8	2.3	0.8	0.3	
Avg. Stride Freq. [Hz]	2.1	2.2	2.2	2.2	2.2	2.2	2.0	
Avg. Stride Length [m]	6.6	7.9	7.7	7.8	7.6	7.5	6.4	





Report Created: Sun 15 June 2025 16:59 GMT+10

[] Ranking at each section and finish

No data available at this section -0----

No data available NA



Page 9/9



Race 5: OLD SKOOL MACK PARTS Class 2 Handicap - 1800m

15 June 2025 - 14:56



Track Rating: Good 4, Weather: Fine, Rail Position: +7m Entire

Section Field		3				Overall 1:51.71 (0:13.67)	1600m 1:38.04 (0:11.47)	1400m 1:26.57 (0:12.33)	1200m 1:14.24 (0:12.78)	1000m 1:01.46 (0:13.30)	800m 0:48.16 (0:12.89)	600m 0:35.27 (0:11.94)	Last 600m 0:35.27	
Rank	TAE	B Horse/Jockey	Barrier	Top Speed [km/h]	Fastest Section									Distance Travelled [m]
1	8	YOU AND I	5	64.8	0:11.24	1:51.71 [1]	1:37.82 [3]	1:26.21 [4]	1:13.92 [3]	1:01.07 [3]	0:47.91 [3]	0:35.06 [3]	0:35.06	
		Cejay Graham		400m	400m	(0:13.89)	(0:11.61)	(0:12.29)	(0:12.85)	(0:13.16)	(0:12.85)	(0:11.92)		
2	2	JUNE	3	65.1	0:11.19	1:51.77 [2]	1:37.87 [4]	1:26.16 [5]	1:13.82 [5]	1:00.83 [6]	0:47.65 [5]	0:34.77 [5]	0:34.77	+3
		Nozi Tomizawa		400m	400m	(0:13.90)	(0:11.71)	(0:12.34)	(0:12.99)	(0:13.18)	(0:12.88)	(0:11.72)		
3	3	SAN JOSE BOY	10	66.0	0:11.06	1:52.20 [3]	1:37.85 [9]	1:25.96 [10]	1:13.76 [10]	1:00.84 [10]	0:47.68 [10]	0:34.73 [10]	0:34.73	+5
		Damien Thornton		400m	400m	(0:14.35)	(0:11.89)	(0:12.20)	(0:12.92)	(0:13.16)	(0:12.95)	(0:11.75)		
4	5	TRUMP CARD	7	64.3	0:11.33	1:52.27 [4]	1:38.11 [7]	1:26.29 [8]	1:14.14 [7]	1:01.17 [7]	0:48.01 [7]	0:35.09 [7]	0:35.09	+7
		Angela Jones		400m	400m	(0:14.16)	(0:11.82)	(0:12.15)	(0:12.97)	(0:13.16)	(0:12.92)	(0:11.78)		
5	7	PRETTY RHO	4	64.6	0:11.41	1:52.62 [5]	1:38.89 [2]	1:27.48 [1]	1:15.15 [1]	1:02.37 [1]	0:49.07 [1]	0:36.18 [1]	0:36.18	-2
		Jackson Murphy		1600m	1600m	(0:13.73)	(0:11.41)	(0:12.33)	(0:12.78)	(0:13.30)	(0:12.89)	(0:11.94)		
6	9	BOLD TYRANT	9	65.0	0:11.57	1:52.63 [6]	1:38.96 [1]	1:27.39 [2]	1:15.06 [2]	1:02.22 [2]	0:48.98 [2]	0:36.04 [2]	0:36.04	+4
		Nikita Beriman		Overall	1600m	(0:13.67)	(0:11.57)	(0:12.33)	(0:12.84)	(0:13.24)	(0:12.94)	(0:12.00)		
7	10	STAR CHANCE	2	63.2	0:11.58	1:52.67 [7]	1:38.77 [5]	1:27.19 [3]	1:14.87 [4]	1:01.85 [4]	0:48.48 [6]	0:35.71 [4]	0:35.71	-7
		Robbie Dolan		1600m	1600m	(0:13.90)	(0:11.58)	(0:12.32)	(0:13.02)	(0:13.37)	(0:12.77)	(0:12.02)		
8	11	PAULI	8	64.4	0:11.51	1:52.97 [8]	1:38.59 [10]	1:26.85 [9]	1:14.66 [9]	1:01.85 [8]	0:48.70 [8]	0:35.69 [9]	0:35.69	-2
		Luke Tarrant		600m	400m	(0:14.38)	(0:11.74)	(0:12.19)	(0:12.81)	(0:13.15)	(0:13.01)	(0:11.91)		
9	6	EYELEFTIT	1	62.9	0:11.59	1:53.08 [9]	1:39.04 [6]	1:27.28 [6]	1:15.10 [6]	1:02.23 [5]	0:49.07 [4]	0:36.04 [6]	0:36.04	-2
		Georgina Cartwright		600m	400m	(0:14.04)	(0:11.76)	(0:12.18)	(0:12.87)	(0:13.16)	(0:13.03)	(0:11.93)		
10	4	SUNNY DISPOSITION	6	64.7	0:11.48	1:53.78 [10]	1:39.59 [8]	1:27.82 [7]	1:15.52 [8]	1:02.55 [9]	0:49.42 [9]	0:36.52 [8]	0:36.52	+3
		Bailey Wheeler		400m	400m	(0:14.19)	(0:11.77)	(0:12.30)	(0:12.97)	(0:13.13)	(0:12.90)	(0:11.85)		

Scratched: Feathertop (#1)

Report Created: Sun 15 June 2025 17:13 GMT+10 (Note: Timing is based on position data)

[] Ranking at each section and finish

-:--.- No data available at this section

NA No data available

SCN Saddle cloth number

DNF Did not finish

DNT Did not track



Page 1/12



Race 5: OLD SKOOL MACK PARTS Class 2 Handicap - 1800m

15 June 2025 - 14:56



Track Rating: Good 4, Weather: Fine, Rail Position: +7m Entire

Section Field		S				400m 0:23.33 (0:11.43)	200m 0:11.90 (0:11.90)		Last 600m 0:35.27	
Rank	TAE	3 Horse/Jockey	Barrier	Top Speed [km/h]	Fastest Section			Margin		Distance Travelled [m]
1	8	YOU AND I	5	64.8	0:11.24	0:23.14 [2]	0:11.90 [1]	1:51.71	0:35.06	
		Cejay Graham		400m	400m	(0:11.24)	(0:11.90)			
2	2	JUNE	3	65.1	0:11.19	0:23.05 [4]	0:11.86 [2]	0.2L	0:34.77	+3
		Nozi Tomizawa		400m	400m	(0:11.19)	(0:11.86)			
3	3	SAN JOSE BOY	10	66.0	0:11.06	0:22.98 [10]	0:11.92 [4]	2.7L	0:34.73	+5
		Damien Thornton		400m	400m	(0:11.06)	(0:11.92)			
4	5	TRUMP CARD	7	64.3	0:11.33	0:23.31 [5]	0:11.98 [5]	3L	0:35.09	+7
		Angela Jones		400m	400m	(0:11.33)	(0:11.98)			
5	7	PRETTY RHO	4	64.6	0:11.41	0:24.24 [1]	0:12.52 [3]	5L	0:36.18	-2
		Jackson Murphy		1600m	1600m	(0:11.72)	(0:12.52)			
6	9	BOLD TYRANT	9	65.0	0:11.57	0:24.04 [3]	0:12.28 [6]	5.1L	0:36.04	+4
		Nikita Beriman		Overall	1600m	(0:11.76)	(0:12.28)			
7	10	STAR CHANCE	2	63.2	0:11.58	0:23.69 [7]	0:12.05 [9]	5.3L	0:35.71	-7
		Robbie Dolan		1600m	1600m	(0:11.64)	(0:12.05)			
8	11	PAULI	8	64.4	0:11.51	0:23.78 [9]	0:12.27 [10]	6.8L	0:35.69	-2
		Luke Tarrant		600m	400m	(0:11.51)	(0:12.27)			
9	6	EYELEFTIT	1	62.9	0:11.59	0:24.11 [6]	0:12.52 [7]	7.3L	0:36.04	-2
		Georgina Cartwright		600m	400m	(0:11.59)	(0:12.52)			
10	4	SUNNY DISPOSITION	6	64.7	0:11.48	0:24.67 [8]	0:13.19 [8]	11.3L	0:36.52	+3
		Bailey Wheeler		400m	400m	(0:11.48)	(0:13.19)			

Scratched: Feathertop (#1)

Report Created: Sun 15 June 2025 17:13 GMT+10 (Note: Timing is based on position data)

[] Ranking at each section and finish

-:--- No data available at this section

NA No data available

SCN Saddle cloth number DNF Did not finish

DNT Did not track



Page 2/12

Horse/Jockey Name	You And I
Final Rank	1
Fastest Section Time (Section)	0:11.24 (400m)
Top Speed [km/h] (Section)	64.8 (400m)
Race State	Finished

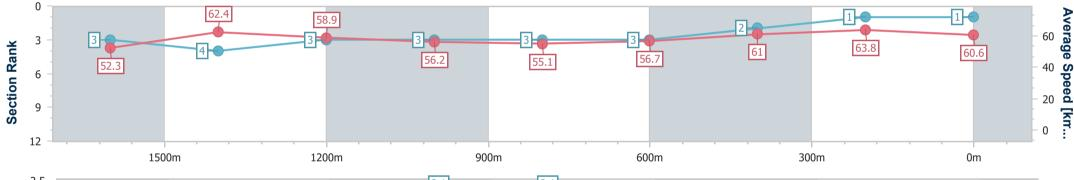
Race 5: OLD SKOOL MACK PARTS Class 2 Handicap - 1800m

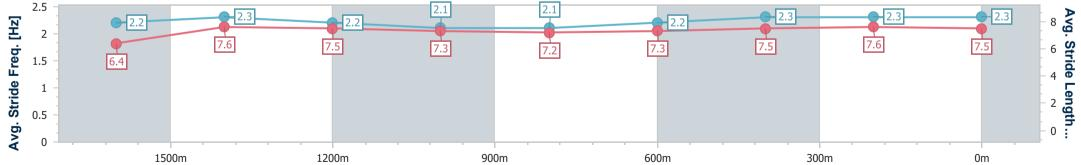


15 June 2025 - 14:56 Track Rating: Good 4, Weather: Fine, Rail Position: +7m Entire

Section	Overall	1600m	1400m	1200m	1000m	800m	600m	400m	200m		
Section Times	1:51.71 [1] (0:13.89)	1:37.82 [3] (0:11.61)	1:26.21 [4] (0:12.29)	1:13.92 [3] (0:12.85)	1:01.07 [3] (0:13.16)	0:47.91 [3] (0:12.85)	0:35.06 [3] (0:11.92)	0:23.14 [2] (0:11.24)	0:11.90 [1] (0:11.90)		
Average Speed [km/h]	52.3	62.4	58.9	56.2	55.1	56.7	61.0	63.8	60.6		
Top Speed [km/h]	63.5	63.4	61.6	57.2	55.8	59.7	63.0	64.8	63.4		
Avg. Dist. to Rail [m]	3.8	2.0	2.1	2.9	3.0	2.1	1.1	2.5	4.6		
Avg. Stride Freq. [Hz]	2.2	2.3	2.2	2.1	2.1	2.2	2.3	2.3	2.3		
Avg. Stride Length [m]	6.4	7.6	7.5	7.3	7.2	7.3	7.5	7.6	7.5		

RACING





Report Created: Sun 15 June 2025 17:13 GMT+10

[] Ranking at each section and finish

-:--- No data available at this section

NA No data available



Page 3/12

Horse/Jockey Name	June
Final Rank	2
Fastest Section Time (Section)	0:11.19 (400m)
Top Speed [km/h] (Section)	65.1 (400m)
Race State	Finished

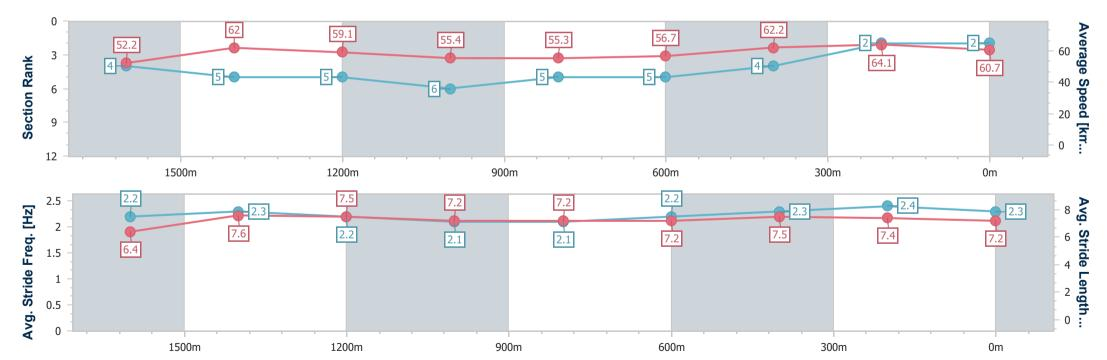
Race 5: OLD SKOOL MACK PARTS Class 2 Handicap - 1800m



15 June 2025 - 14:56 Track Rating: Good 4, Weather: Fine, Rail Position: +7m Entire

Section	Overall	1600m	1400m	1200m	1000m	800m	600m	400m	200m	
Section Times	1:51.77 [2] (0:13.90)	1:37.87 [4] (0:11.71)	1:26.16 [5] (0:12.34)	1:13.82 [5] (0:12.99)	1:00.83 [6] (0:13.18)	0:47.65 [5] (0:12.88)	0:34.77 [5] (0:11.72)	0:23.05 [4] (0:11.19)	0:11.86 [2] (0:11.86)	
Average Speed [km/h]	52.2	62.0	59.1	55.4	55.3	56.7	62.2	64.1	60.7	
Top Speed [km/h]	62.4	62.7	61.5	56.5	56.0	60.0	64.5	65.1	63.4	
Avg. Dist. to Rail [m]	2.0	3.3	4.3	4.4	4.1	2.9	1.8	3.9	5.8	
Avg. Stride Freq. [Hz]	2.2	2.3	2.2	2.1	2.1	2.2	2.3	2.4	2.3	
Avg. Stride Length [m]	6.4	7.6	7.5	7.2	7.2	7.2	7.5	7.4	7.2	

RACING



Report Created: Sun 15 June 2025 17:13 GMT+10

[] Ranking at each section and finish

-:--- No data available at this section

NA No data available



Page 4/12

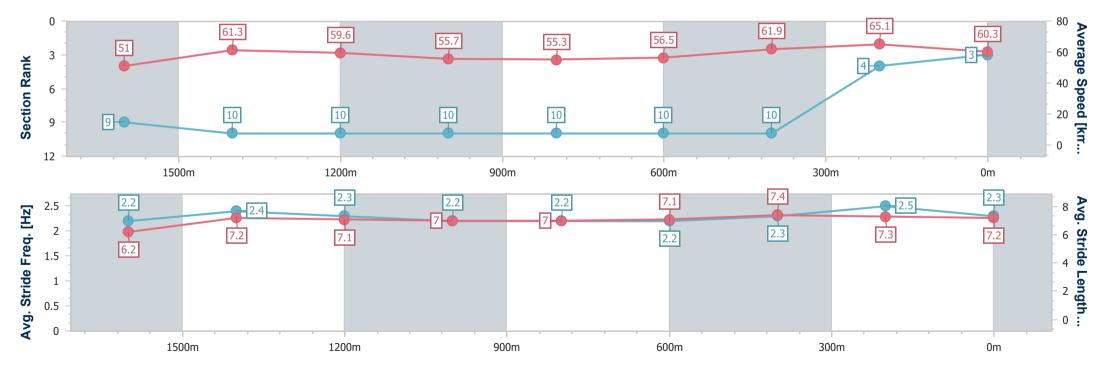
Horse/Jockey Name	San Jose Boy
Final Rank	3
Fastest Section Time (Section)	0:11.06 (400m)
Top Speed [km/h] (Section)	66.0 (400m)
Race State	Finished

Race 5: OLD SKOOL MACK PARTS Class 2 Handicap - 1800m



15 June 2025 - 14:56 Track Rating: Good 4, Weather: Fine, Rail Position: +7m Entire

Section	Overall	1600m	1400m	1200m	1000m	800m	600m	400m	200m		
Section Times	1:52.20 [3] (0:14.35)	1:37.85 [9] (0:11.89)	1:25.96 [10] (0:12.20)	1:13.76 [10] (0:12.92)	1:00.84 [10] (0:13.16)	0:47.68 [10] (0:12.95)	0:34.73 [10] (0:11.75)	0:22.98 [10] (0:11.06)	0:11.92 [4] (0:11.92)		
Average Speed [km/h]	51.0	61.3	59.6	55.7	55.3	56.5	61.9	65.1	60.3		
Top Speed [km/h]	60.3	62.7	61.5	56.5	56.5	59.3	64.8	66.0	63.8		
Avg. Dist. to Rail [m]	8.2	3.4	2.9	3.6	3.6	2.7	1.7	5.6	8.8		
Avg. Stride Freq. [Hz]	2.2	2.4	2.3	2.2	2.2	2.2	2.3	2.5	2.3		
Avg. Stride Length [m]	6.2	7.2	7.1	7.0	7.0	7.1	7.4	7.3	7.2		



Report Created: Sun 15 June 2025 17:13 GMT+10

[] Ranking at each section and finish

-:--- No data available at this section

NA No data available



Page 5/12

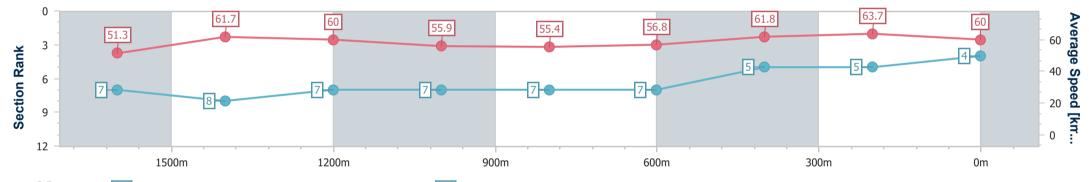
Horse/Jockey Name	Trump Card
Final Rank	4
Fastest Section Time (Section)	0:11.33 (400m)
Top Speed [km/h] (Section)	64.3 (400m)
Race State	Finished

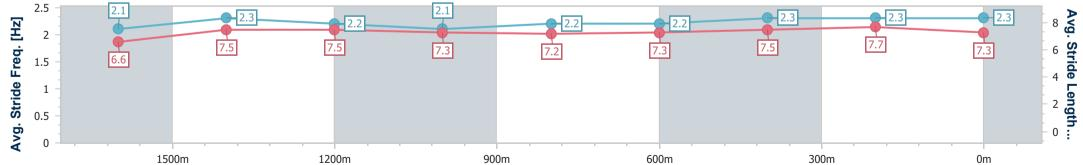
Race 5: OLD SKOOL MACK PARTS Class 2 Handicap - 1800m



15 June 2025 - 14:56 Track Rating: Good 4, Weather: Fine, Rail Position: +7m Entire

Section	Overall	1600m	1400m	1200m	1000m	800m	600m	400m	200m		
Section Times	1:52.27 [4] (0:14.16)	1:38.11 [7] (0:11.82)	1:26.29 [8] (0:12.15)	1:14.14 [7] (0:12.97)	1:01.17 [7] (0:13.16)	0:48.01 [7] (0:12.92)	0:35.09 [7] (0:11.78)	0:23.31 [5] (0:11.33)	0:11.98 [5] (0:11.98)		
Average Speed [km/h]	51.3	61.7	60.0	55.9	55.4	56.8	61.8	63.7	60.0		
Top Speed [km/h]	61.6	62.9	62.5	56.3	56.7	60.0	63.6	64.3	62.6		
Avg. Dist. to Rail [m]	5.5	4.4	4.7	4.6	4.5	3.5	2.2	3.9	5.1		
Avg. Stride Freq. [Hz]	2.1	2.3	2.2	2.1	2.2	2.2	2.3	2.3	2.3		
Avg. Stride Length [m]	6.6	7.5	7.5	7.3	7.2	7.3	7.5	7.7	7.3		





Report Created: Sun 15 June 2025 17:13 GMT+10

[] Ranking at each section and finish

-:--- No data available at this section

NA No data available



Page 6/12

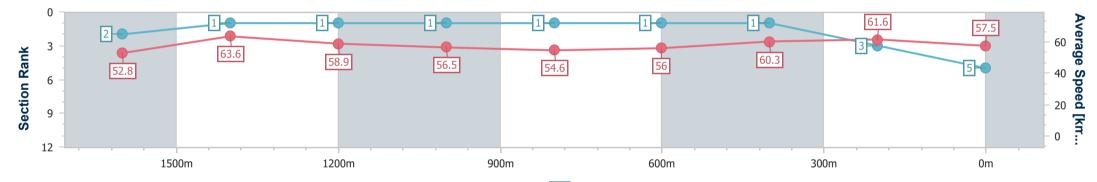
Horse/Jockey Name	Pretty Rho
Final Rank	5
Fastest Section Time (Section)	0:11.41 (1600m)
Top Speed [km/h] (Section)	64.6 (1600m)
Race State	Finished

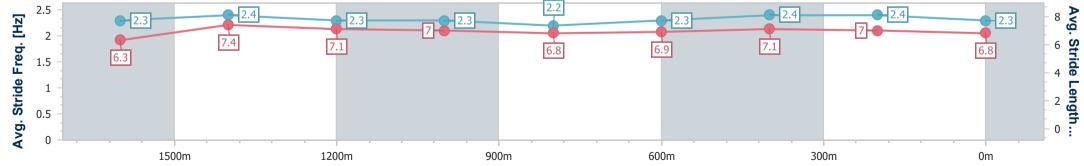
Race 5: OLD SKOOL MACK PARTS Class 2 Handicap - 1800m



15 June 2025 - 14:56 Track Rating: Good 4, Weather: Fine, Rail Position: +7m Entire

Section	Overall	1600m	1400m	1200m	1000m	800m	600m	400m	200m
Section Times	1:52.62 [5] (0:13.73)	1:38.89 [2] (0:11.41)	1:27.48 [1] (0:12.33)	1:15.15 [1] (0:12.78)	1:02.37 [1] (0:13.30)	0:49.07 [1] (0:12.89)	0:36.18 [1] (0:11.94)	0:24.24 [1] (0:11.72)	0:12.52 [3] (0:12.52)
Average Speed [km/h]	52.8	63.6	58.9	56.5	54.6	56.0	60.3	61.6	57.5
Top Speed [km/h]	63.3	64.6	62.1	57.8	55.4	58.6	62.7	62.7	59.7
Avg. Dist. to Rail [m]	2.9	2.8	3.4	3.3	2.7	1.2	0.3	1.6	4.3
Avg. Stride Freq. [Hz]	2.3	2.4	2.3	2.3	2.2	2.3	2.4	2.4	2.3
Avg. Stride Length [m]	6.3	7.4	7.1	7.0	6.8	6.9	7.1	7.0	6.8





Report Created: Sun 15 June 2025 17:13 GMT+10

[] Ranking at each section and finish

-:--- No data available at this section

NA No data available



Page 7/12

Horse/Jockey Name	Bold Tyrant
Final Rank	6
Fastest Section Time (Section)	0:11.57 (1600m)
Top Speed [km/h] (Section)	65.0 (Overall)
Race State	Finished

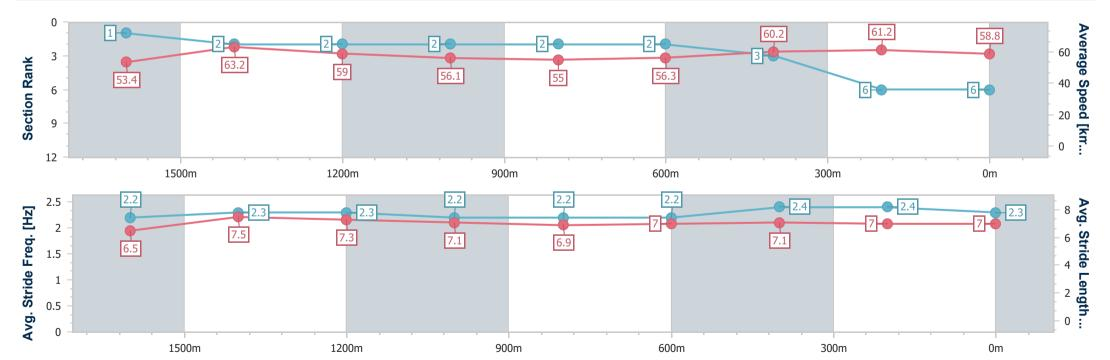


Race 5: OLD SKOOL MACK PARTS Class 2 Handicap - 1800m 15 June 2025 - 14:56



Track Rating: Good 4, Weather: Fine, Rail Position: +7m Entire

Section	Overall	1600m	1400m	1200m	1000m	800m	600m	400m	200m		
Section Times	1:52.63 [6] (0:13.67)	1:38.96 [1] (0:11.57)	1:27.39 [2] (0:12.33)	1:15.06 [2] (0:12.84)	1:02.22 [2] (0:13.24)	0:48.98 [2] (0:12.94)	0:36.04 [2] (0:12.00)	0:24.04 [3] (0:11.76)	0:12.28 [6] (0:12.28)		
Average Speed [km/h]	53.4	63.2	59.0	56.1	55.0	56.3	60.2	61.2	58.8		
Top Speed [km/h]	65.0	64.7	61.8	57.8	55.5	58.7	61.1	62.0	60.8		
Avg. Dist. to Rail [m]	7.0	4.4	3.4	3.6	3.4	2.4	0.7	1.9	4.0		
Avg. Stride Freq. [Hz]	2.2	2.3	2.3	2.2	2.2	2.2	2.4	2.4	2.3		
Avg. Stride Length [m]	6.5	7.5	7.3	7.1	6.9	7.0	7.1	7.0	7.0		



Report Created: Sun 15 June 2025 17:13 GMT+10

[] Ranking at each section and finish

-:--- No data available at this section

NA No data available



Page 8/12

Horse/Jockey Name	Star Chance
Final Rank	7
Fastest Section Time (Section)	0:11.58 (1600m)
Top Speed [km/h] (Section)	63.2 (1600m)
Race State	Finished

Sunshine CoastProfessional

Race 5: OLD SKOOL MACK PARTS Class 2 Handicap - 1800m



Page 9/12

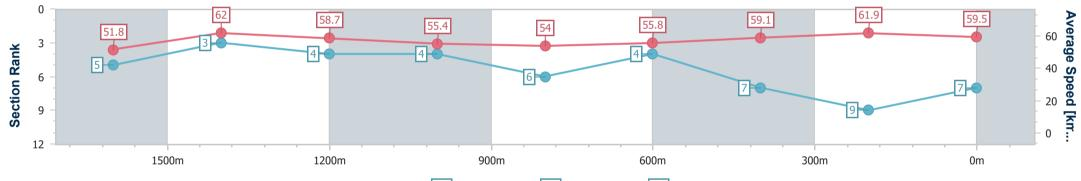
TRIPLESDATA

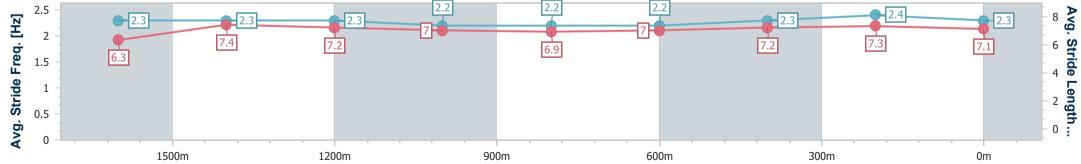
data processed by

15 June 2025 - 14:56 Track Rating: Good 4, Weather: Fine, Rail Position: +7m Entire

Section	Overall	1600m	1400m	1200m	1000m	800m	600m	400m	200m		
Section Times	1:52.67 [7] (0:13.90)	1:38.77 [5] (0:11.58)	1:27.19 [3] (0:12.32)	1:14.87 [4] (0:13.02)	1:01.85 [4] (0:13.37)	0:48.48 [6] (0:12.77)	0:35.71 [4] (0:12.02)	0:23.69 [7] (0:11.64)	0:12.05 [9] (0:12.05)		
Average Speed [km/h]	51.8	62.0	58.7	55.4	54.0	55.8	59.1	61.9	59.5		
Top Speed [km/h]	61.8	63.2	62.3	56.7	54.9	58.6	60.8	62.8	61.4		
Avg. Dist. to Rail [m]	0.7	0.8	1.3	2.4	1.5	1.6	2.5	1.3	3.5		
Avg. Stride Freq. [Hz]	2.3	2.3	2.3	2.2	2.2	2.2	2.3	2.4	2.3		
Avg. Stride Length [m]	6.3	7.4	7.2	7.0	6.9	7.0	7.2	7.3	7.1		

RACING





Report Created: Sun 15 June 2025 17:13 GMT+10

Ranking at each section and finish 11

No data available at this section -0----

No data available NA

Horse/Jockey Name	Pauli
Final Rank	8
Fastest Section Time (Section)	0:11.51 (400m)
Top Speed [km/h] (Section)	64.4 (600m)
Race State	Finished

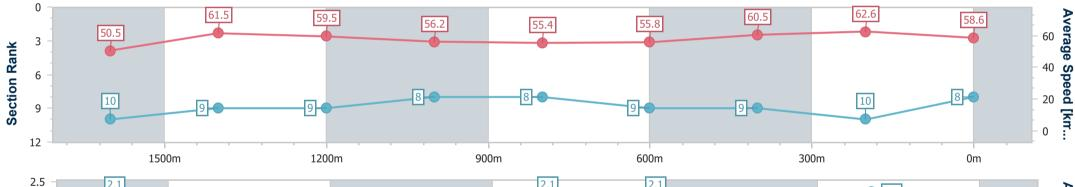
Sunshine CoastProfessional

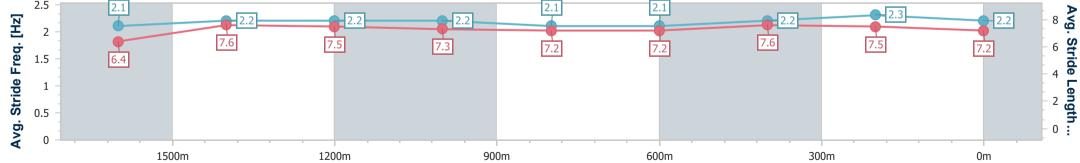
Race 5: OLD SKOOL MACK PARTS Class 2 Handicap - 1800m



15 June 2025 - 14:56 Track Rating: Good 4, Weather: Fine, Rail Position: +7m Entire

Section	Overall	1600m	1400m	1200m	1000m	800m	600m	400m	200m	
Section Times	1:52.97 [8] (0:14.38)	1:38.59 [10] (0:11.74)	1:26.85 [9] (0:12.19)	1:14.66 [9] (0:12.81)	1:01.85 [8] (0:13.15)	0:48.70 [8] (0:13.01)	0:35.69 [9] (0:11.91)	0:23.78 [9] (0:11.51)	0:12.27 [10] (0:12.27)	
Average Speed [km/h]	50.5	61.5	59.5	56.2	55.4	55.8	60.5	62.6	58.6	
Top Speed [km/h]	60.9	62.8	61.1	57.2	55.8	58.6	64.4	64.4	61.3	
Avg. Dist. to Rail [m]	4.6	2.3	2.5	2.6	2.5	1.4	0.5	0.3	0.1	
Avg. Stride Freq. [Hz]	2.1	2.2	2.2	2.2	2.1	2.1	2.2	2.3	2.2	
Avg. Stride Length [m]	6.4	7.6	7.5	7.3	7.2	7.2	7.6	7.5	7.2	





Report Created: Sun 15 June 2025 17:13 GMT+10

11 Ranking at each section and finish

No data available at this section -0----

No data available NA



Page 10/12

Horse/Jockey Name	Eyeleftit
Final Rank	9
Fastest Section Time (Section)	0:11.59 (400m)
Top Speed [km/h] (Section)	62.9 (600m)
Race State	Finished

Race 5: OLD SKOOL MACK PARTS Class 2 Handicap - 1800m



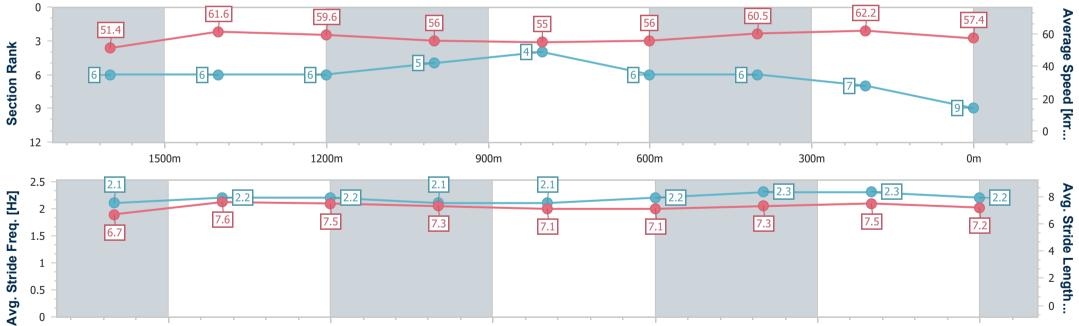
Page 11/12

data processed by

15 June 2025 - 14:56 Track Rating: Good 4, Weather: Fine, Rail Position: +7m Entire

Section	Overall	1600m	1400m	1200m	1000m	800m	600m	400m	200m		
Section Times	1:53.08 [9] (0:14.04)	1:39.04 [6] (0:11.76)	1:27.28 [6] (0:12.18)	1:15.10 [6] (0:12.87)	1:02.23 [5] (0:13.16)	0:49.07 [4] (0:13.03)	0:36.04 [6] (0:11.93)	0:24.11 [6] (0:11.59)	0:12.52 [7] (0:12.52)		
Average Speed [km/h]	51.4	61.6	59.6	56.0	55.0	56.0	60.5	62.2	57.4		
Top Speed [km/h]	61.8	62.2	61.4	56.8	55.8	58.7	62.9	62.7	60.9		
Avg. Dist. to Rail [m]	0.7	2.3	2.6	2.9	2.6	1.6	1.0	2.4	3.1		
Avg. Stride Freq. [Hz]	2.1	2.2	2.2	2.1	2.1	2.2	2.3	2.3	2.2		
Avg. Stride Length [m]	6.7	7.6	7.5	7.3	7.1	7.1	7.3	7.5	7.2		

RACING



1 0.5 0 1500m 1200m 900m 600m 300m 0m

Report Created: Sun 15 June 2025 17:13 GMT+10

11 Ranking at each section and finish

No data available at this section -0----

No data available NA

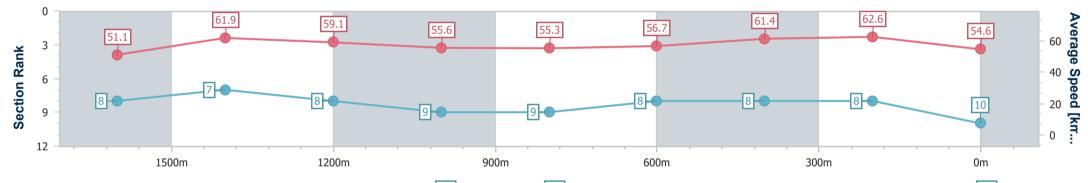
Horse/Jockey Name	Sunny Disposition
Final Rank	10
Fastest Section Time (Section)	0:11.48 (400m)
Top Speed [km/h] (Section)	64.7 (400m)
Race State	Finished

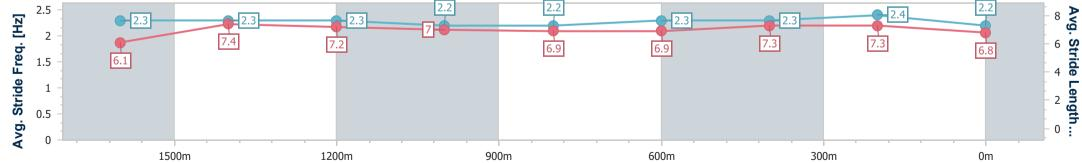
Race 5: OLD SKOOL MACK PARTS Class 2 Handicap - 1800m



15 June 2025 - 14:56 Track Rating: Good 4, Weather: Fine, Rail Position: +7m Entire

Section	Overall	1600m	1400m	1200m	1000m	800m	600m	400m	200m		
Section Times	1:53.78 [10] (0:14.19)	1:39.59 [8] (0:11.77)	1:27.82 [7] (0:12.30)	1:15.52 [8] (0:12.97)	1:02.55 [9] (0:13.13)	0:49.42 [9] (0:12.90)	0:36.52 [8] (0:11.85)	0:24.67 [8] (0:11.48)	0:13.19 [8] (0:13.19)		
Average Speed [km/h]	51.1	61.9	59.1	55.6	55.3	56.7	61.4	62.6	54.6		
Top Speed [km/h]	61.7	62.7	61.7	56.5	56.8	59.2	64.6	64.7	56.5		
Avg. Dist. to Rail [m]	4.3	3.4	3.7	3.7	3.6	2.6	1.8	4.0	5.3		
Avg. Stride Freq. [Hz]	2.3	2.3	2.3	2.2	2.2	2.3	2.3	2.4	2.2		
Avg. Stride Length [m]	6.1	7.4	7.2	7.0	6.9	6.9	7.3	7.3	6.8		





Report Created: Sun 15 June 2025 17:13 GMT+10

[] Ranking at each section and finish

-:--- No data available at this section

NA No data available



Page 12/12



Race 6: JOE ROLL MEMORIAL QTIS Three-Year-Old Handicap - 1000m

15 June 2025 - 15:30



Track Rating: Good 4, Weather: Fine, Rail Position: +7m Entire

Secti Field		S				Overall 0:57.66 (0:13.12)	800m 0:44.54 (0:10.75)	600m 0:33.79 (0:10.93)	400m 0:22.86 (0:11.13)	200m 0:11.73 (0:11.73)		Last 600m 0:33.79	
Rank	TAI	3 Horse/Jockey	Barrier	Top Speed [km/h]	Fastest Section						Margin		Distance Travelled [m]
1	3	GIN A TONIC	9	69.2	0:10.69	0:57.66 [1]	0:44.31 [5]	0:33.62 [3]	0:22.65 [2]	0:11.72 [2]	0:57.66	0:33.62	
		Jaden Lloyd		800m	800m	(0:13.35)	(0:10.69)	(0:10.97)	(0:10.93)	(0:11.72)			
2	1	MISHANI LILY	6	69.3	0:10.75	0:57.82 [2]	0:44.70 [1]	0:33.95 [1]	0:23.02 [1]	0:11.89 [1]	0.8L	0:33.95	-3
		Olivia Kendal		Overall	800m	(0:13.12)	(0:10.75)	(0:10.93)	(0:11.13)	(0:11.89)			
3	16	FIREFORCE	1	67.7	0:10.89	0:58.20 [3]	0:44.97 [2]	0:34.08 [4]	0:23.00 [4]	0:11.87 [4]	3.1L	0:34.08	-5
		Mark Du Plessis		800m	800m	(0:13.23)	(0:10.89)	(0:11.08)	(0:11.13)	(0:11.87)			
4	5	POWER OF KATIE	7	69.2	0:10.78	0:58.21 [4]	0:44.96 [3]	0:34.18 [2]	0:23.15 [3]	0:12.04 [3]	3.2L	0:34.18	-2
		Warwick Satherley		800m	800m	(0:13.25)	(0:10.78)	(0:11.03)	(0:11.11)	(0:12.04)			
5	9	THE SUN DANCE	8	68.3	0:10.87	0:58.24 [5]	0:44.54 [10]	0:33.60 [10]	0:22.71 [9]	0:11.84 [7]	3.4L	0:33.60	+3
		Robbie Dolan		800m	400m	(0:13.70)	(0:10.94)	(0:10.89)	(0:10.87)	(0:11.84)			
6	7	HEART AND SPIRIT	5	69.6	0:10.71	0:58.31 [6]	0:44.66 [9]	0:33.95 [8]	0:22.86 [8]	0:11.98 [5]	3.7L	0:33.95	+1
		Cejay Graham		800m	800m	(0:13.65)	(0:10.71)	(0:11.09)	(0:10.88)	(0:11.98)			
7	6	HIDDEN NUGGET	4	68.8	0:10.87	0:58.35 [7]	0:45.08 [4]	0:34.21 [5]	0:23.10 [5]	0:12.00 [6]	3.9L	0:34.21	-1
		Nikita Beriman		Overall	800m	(0:13.27)	(0:10.87)	(0:11.11)	(0:11.10)	(0:12.00)			
8	14	BELLE AFFAIR	2	69.0	0:10.81	0:58.63 [8]	0:45.15 [6]	0:34.34 [6]	0:23.29 [6]	0:12.04 [9]	5.4L	0:34.34	-2
		Georgina Cartwright		800m	800m	(0:13.48)	(0:10.81)	(0:11.05)	(0:11.25)	(0:12.04)			
9	18	STEP ALONG	3	66.7	0:10.94	0:58.66 [9]	0:45.14 [7]	0:34.06 [9]	0:22.92 [10]	0:11.98 [10]	5.6L	0:34.06	-2
		Tiffani Brooker		400m	400m	(0:13.52)	(0:11.08)	(0:11.14)	(0:10.94)	(0:11.98)			
10	10	ACCELAR	10	68.8	0:10.76	0:59.13 [10]	0:45.53 [8]	0:34.77 [7]	0:23.69 [7]	0:12.67 [8]	8.4L	0:34.77	+2
		Damien Thornton		800m	800m	(0:13.60)	(0:10.76)	(0:11.08)	(0:11.02)	(0:12.67)			

Scratched: Joy A Plenty (#11), Belegato (#2), Bonfire Spark (#8), Miss Mercy (#17), Absinthe Cat (#15), Six More Songs (#12), Oh Not Really (#13), Charming Nic (#4)

Report Created: Sun 15 June 2025 17:16 GMT+10 (Note: Timing is based on position data)

- [] Ranking at each section and finish
- -:--- No data available at this section
- NA No data available

- SCN Saddle cloth number DNF Did not finish
 - NT Did not find
- **DNT** Did not track



Page 1/11

'	

Horse/Jockey Name	Gin A Tonic
Final Rank	1
Fastest Section Time (Section)	0:10.69 (800m)
Top Speed [km/h] (Section)	69.2 (800m)
Race State	Finished



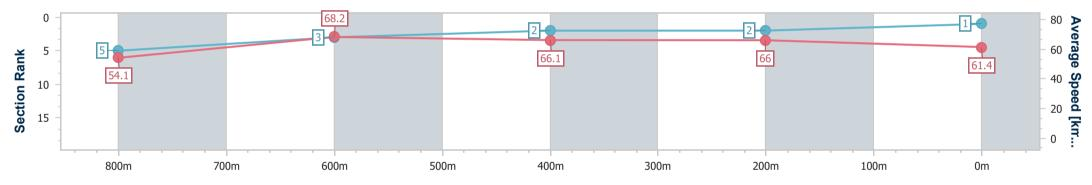
Race 6: JOE ROLL MEMORIAL QTIS Three-Year-Old Handicap -1000m

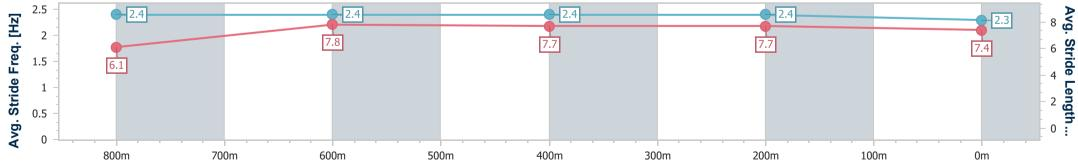


15 June 2025 - 15:30 Track Rating: Good 4, Weather: Fine, Rail Position: +7m Entire

Section	Overall	800m	600m	400m	200m
Section Times	0:57.66 [1] (0:13.35)	0:44.31 [5] (0:10.69)	0:33.62 [3] (0:10.97)	0:22.65 [2] (0:10.93)	0:11.72 [2] (0:11.72)
Average Speed [km/h]	54.1	68.2	66.1	66.0	61.4
Top Speed [km/h]	67.9	69.2	67.8	67.1	64.5
Avg. Dist. to Rail [m]	9.1	3.5	1.6	2.4	1.8
Avg. Stride Freq. [Hz]	2.4	2.4	2.4	2.4	2.3
Avg. Stride Length [m]	6.1	7.8	7.7	7.7	7.4

RACING





Report Created: Sun 15 June 2025 17:16 GMT+10

Ranking at each section and finish []

No data available at this section -0----

No data available NA



Page 2/11

Horse/Jockey Name	Mishani Lily
Final Rank	2
Fastest Section Time (Section)	0:10.75 (800m)
Top Speed [km/h] (Section)	69.3 (Overall)
Race State	Finished



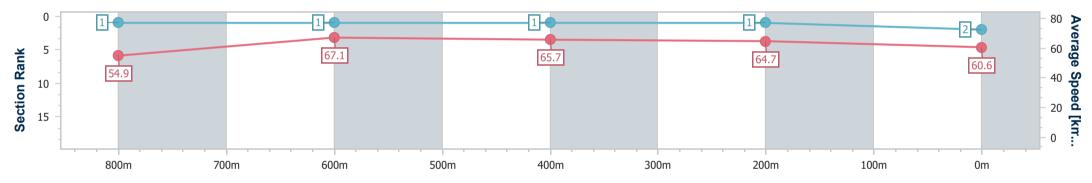
RACING

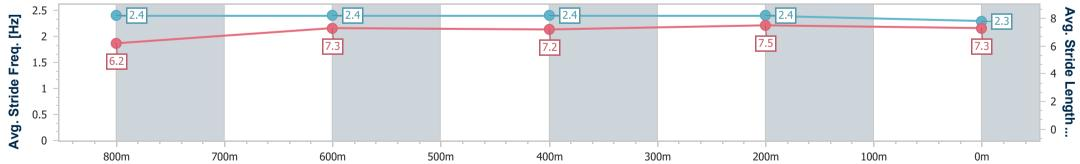
Sunshine CoastProfessional Race 6: JOE ROLL MEMORIAL QTIS Three-Year-Old Handicap -1000m



15 June 2025 - 15:30 Track Rating: Good 4, Weather: Fine, Rail Position: +7m Entire

Section	Overall	800m	600m	400m	200m
Section Times	0:57.82 [2] (0:13.12)	0:44.70 [1] (0:10.75)	0:33.95 [1] (0:10.93)	0:23.02 [1] (0:11.13)	0:11.89 [1] (0:11.89)
Average Speed [km/h]	54.9	67.1	65.7	64.7	60.6
Top Speed [km/h]	69.3	69.2	66.3	65.7	63.3
Avg. Dist. to Rail [m]	6.3	1.6	0.8	0.8	1.0
Avg. Stride Freq. [Hz]	2.4	2.4	2.4	2.4	2.3
Avg. Stride Length [m]	6.2	7.3	7.2	7.5	7.3





Report Created: Sun 15 June 2025 17:16 GMT+10

Ranking at each section and finish []

No data available at this section -0----

No data available NA



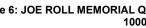
Page 3/11

E

Т

Horse/Jockey Name	Fireforce
Final Rank	3
Fastest Section Time (Section)	0:10.89 (800m)
Top Speed [km/h] (Section)	67.7 (800m)
Race State	Finished





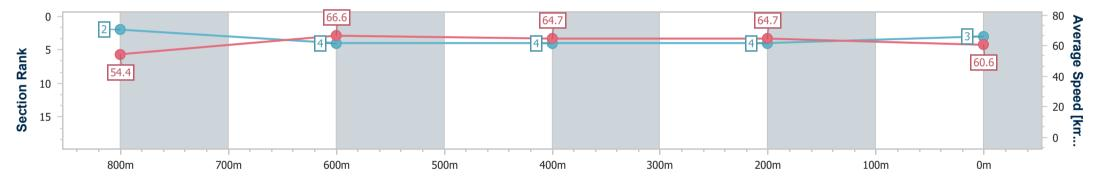
Race 6: JOE ROLL MEMORIAL QTIS Three-Year-Old Handicap -1000m

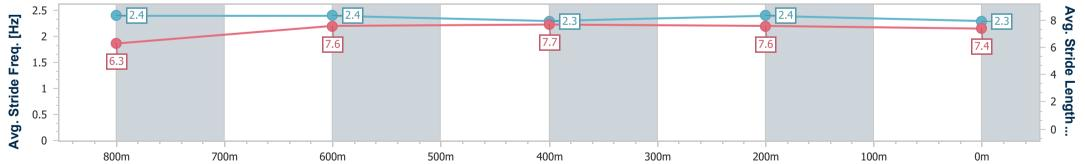


15 June 2025 - 15:30 Track Rating: Good 4, Weather: Fine, Rail Position: +7m Entire

Section	Overall	800m	600m	400m	200m
Section Times	0:58.20 [3] (0:13.23)	0:44.97 [2] (0:10.89)	0:34.08 [4] (0:11.08)	0:23.00 [4] (0:11.13)	0:11.87 [4] (0:11.87)
Average Speed [km/h]	54.4	66.6	64.7	64.7	60.6
Top Speed [km/h]	67.1	67.7	65.4	66.0	63.0
Avg. Dist. to Rail [m]	2.1	1.5	0.7	1.0	0.5
Avg. Stride Freq. [Hz]	2.4	2.4	2.3	2.4	2.3
Avg. Stride Length [m]	6.3	7.6	7.7	7.6	7.4

RACING





Report Created: Sun 15 June 2025 17:16 GMT+10

[] Ranking at each section and finish

No data available at this section -0----

No data available NA



Page 4/11

1	

Horse/Jockey Name	Power Of Katie
Final Rank	4
Fastest Section Time (Section)	0:10.78 (800m)
Top Speed [km/h] (Section)	69.2 (800m)
Race State	Finished



Race 6: JOE ROLL MEMORIAL QTIS Three-Year-Old Handicap -1000m



Page 5/11

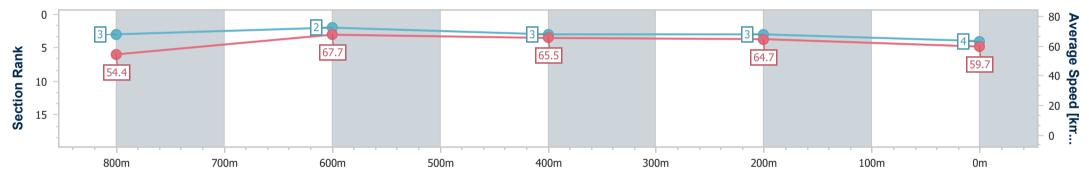
TRIPLESDATA

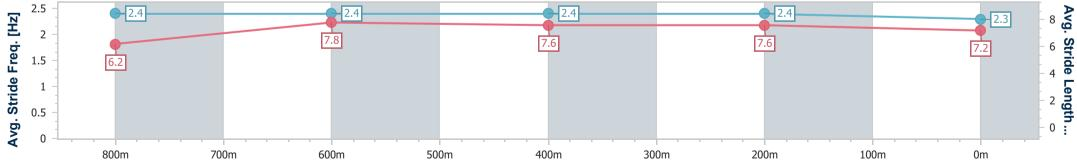
15 June 2025 - 15:30 Track Rating: Good 4, Weather: Fine, Rail Position: +7m Entire

data processed by

Section	Overall	800m	600m	400m	200m
Section Times	0:58.21 [4] (0:13.25)	0:44.96 [3] (0:10.78)	0:34.18 [2] (0:11.03)	0:23.15 [3] (0:11.11)	0:12.04 [3] (0:12.04)
Average Speed [km/h]	54.4	67.7	65.5	64.7	59.7
Top Speed [km/h]	68.8	69.2	66.1	67.0	62.2
Avg. Dist. to Rail [m]	7.6	3.8	0.6	1.3	2.0
Avg. Stride Freq. [Hz]	2.4	2.4	2.4	2.4	2.3
Avg. Stride Length [m]	6.2	7.8	7.6	7.6	7.2

RACING





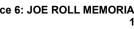
Report Created: Sun 15 June 2025 17:16 GMT+10

[] Ranking at each section and finish

No data available at this section -0----

Horse/Jockey Name	The Sun Dance
Final Rank	5
Fastest Section Time (Section)	0:10.87 (400m)
Top Speed [km/h] (Section)	68.3 (800m)
Race State	Finished





Race 6: JOE ROLL MEMORIAL QTIS Three-Year-Old Handicap -1000m



Page 6/11

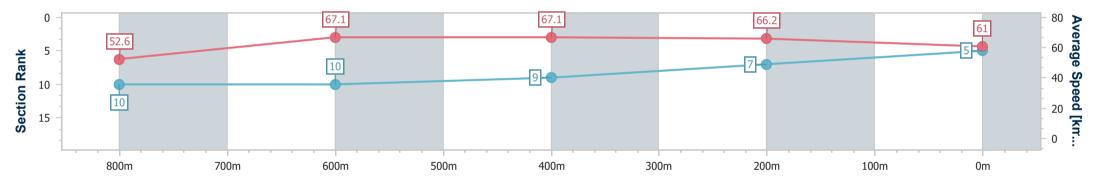
TRIPLESDATA

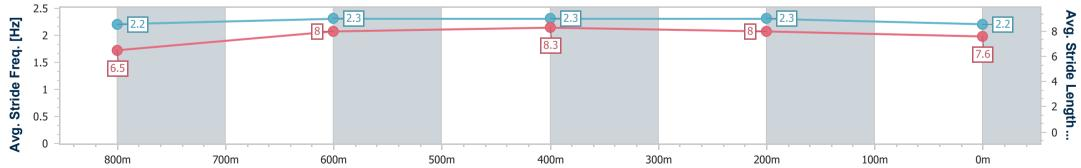
15 June 2025 - 15:30 Track Rating: Good 4, Weather: Fine, Rail Position: +7m Entire

data processed by

Section	Overall	800m	600m	400m	200m
Section Times	0:58.24 [5] (0:13.70)	0:44.54 [10] (0:10.94)	0:33.60 [10] (0:10.89)	0:22.71 [9] (0:10.87)	0:11.84 [7] (0:11.84)
Average Speed [km/h]	52.6	67.1	67.1	66.2	61.0
Top Speed [km/h]	67.9	68.3	67.6	68.0	64.8
Avg. Dist. to Rail [m]	8.3	5.2	2.8	7.0	7.0
Avg. Stride Freq. [Hz]	2.2	2.3	2.3	2.3	2.2
Avg. Stride Length [m]	6.5	8.0	8.3	8.0	7.6

RACING



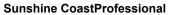


Report Created: Sun 15 June 2025 17:16 GMT+10

[] Ranking at each section and finish

No data available at this section -0----

Horse/Jockey Name	Heart And Spirit
Final Rank	6
Fastest Section Time (Section)	0:10.71 (800m)
Top Speed [km/h] (Section)	69.6 (800m)
Race State	Finished



Race 6: JOE ROLL MEMORIAL QTIS Three-Year-Old Handicap -1000m



Page 7/11

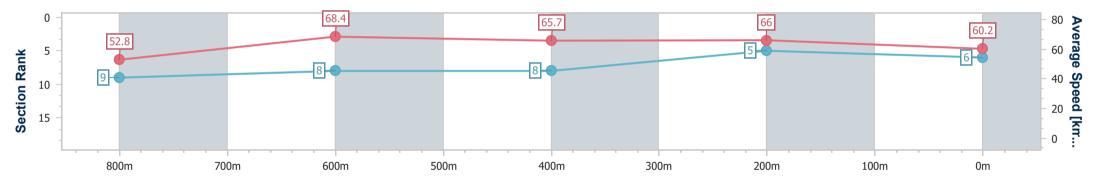
TRIPLESDATA

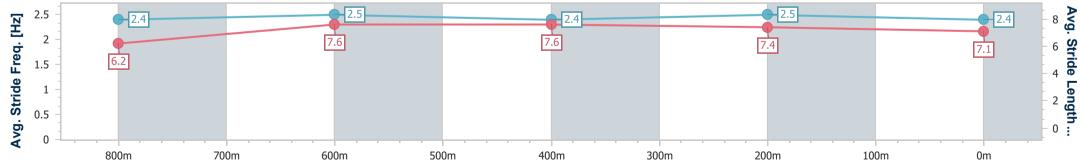
15 June 2025 - 15:30 Track Rating: Good 4, Weather: Fine, Rail Position: +7m Entire

data processed by

Section	Overall	800m	600m	400m	200m				
Section Times	0:58.31 [6] (0:13.65)	0:44.66 [9] (0:10.71)	0:33.95 [8] (0:11.09)	0:22.86 [8] (0:10.88)	0:11.98 [5] (0:11.98)				
Average Speed [km/h]	52.8	68.4	65.7	66.0	60.2				
Top Speed [km/h]	69.4	69.6	66.6	67.4	63.7				
Avg. Dist. to Rail [m]	6.4	4.5	2.1	2.8	4.2				
Avg. Stride Freq. [Hz]	2.4	2.5	2.4	2.5	2.4				
Avg. Stride Length [m]	6.2	7.6	7.6	7.4	7.1				

RACING





Report Created: Sun 15 June 2025 17:16 GMT+10

[] Ranking at each section and finish

No data available at this section -0----

Horse/Jockey Name	Hidden Nugget
Final Rank	7
Fastest Section Time (Section)	0:10.87 (800m)
Top Speed [km/h] (Section)	68.8 (Overall)
Race State	Finished



Race 6: JOE ROLL MEMORIAL QTIS Three-Year-Old Handicap -1000m



Page 8/11

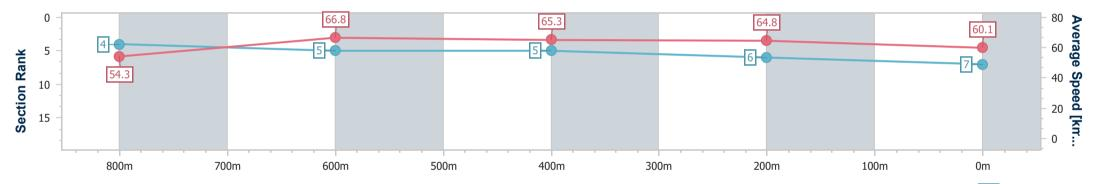
TRIPLESDATA

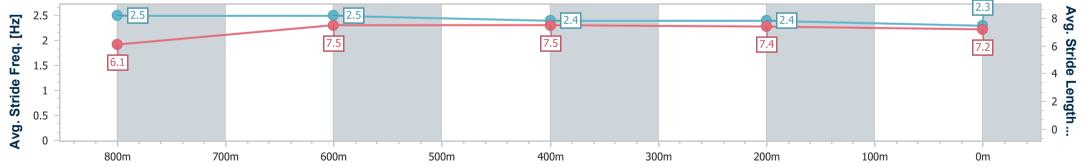
15 June 2025 - 15:30 Track Rating: Good 4, Weather: Fine, Rail Position: +7m Entire

data processed by

Section	Overall	800m	600m	400m	200m				
Section Times	0:58.35 [7] (0:13.27)	0:45.08 [4] (0:10.87)	0:34.21 [5] (0:11.11)	0:23.10 [5] (0:11.10)	0:12.00 [6] (0:12.00)				
Average Speed [km/h]	54.3	66.8	65.3	64.8	60.1				
Top Speed [km/h]	68.8	68.8	66.4	65.8	63.3				
Avg. Dist. to Rail [m]	5.1	2.9	1.1	3.6	5.2				
Avg. Stride Freq. [Hz]	2.5	2.5	2.4	2.4	2.3				
Avg. Stride Length [m]	6.1	7.5	7.5	7.4	7.2				

RACING





Report Created: Sun 15 June 2025 17:16 GMT+10

[] Ranking at each section and finish

No data available at this section -0----

'	

Horse/Jockey Name	Belle Affair
Final Rank	8
Fastest Section Time (Section)	0:10.81 (800m)
Top Speed [km/h] (Section)	69.0 (800m)
Race State	Finished



Race 6: JOE ROLL MEMORIAL QTIS Three-Year-Old Handicap -1000m



Page 9/11

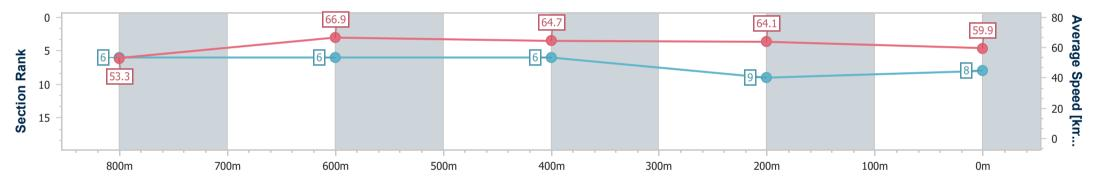
TRIPLESDATA

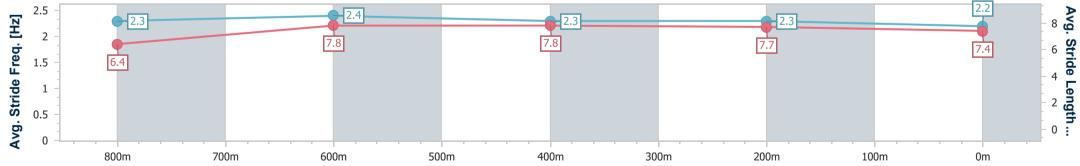
15 June 2025 - 15:30 Track Rating: Good 4, Weather: Fine, Rail Position: +7m Entire

data processed by

Section	Overall	800m	600m	400m	200m
Section Times	0:58.63 [8] (0:13.48)	0:45.15 [6] (0:10.81)	0:34.34 [6] (0:11.05)	0:23.29 [6] (0:11.25)	0:12.04 [9] (0:12.04)
Average Speed [km/h]	53.3	66.9	64.7	64.1	59.9
Top Speed [km/h]	67.2	69.0	67.4	66.6	61.9
Avg. Dist. to Rail [m]	2.4	1.0	0.7	0.5	1.0
Avg. Stride Freq. [Hz]	2.3	2.4	2.3	2.3	2.2
Avg. Stride Length [m]	6.4	7.8	7.8	7.7	7.4

RACING






Report Created: Sun 15 June 2025 17:16 GMT+10

[] Ranking at each section and finish

No data available at this section -0----

1	

Horse/Jockey Name	Step Along
Final Rank	9
Fastest Section Time (Section)	0:10.94 (400m)
Top Speed [km/h] (Section)	66.7 (400m)
Race State	Finished



Race 6: JOE ROLL MEMORIAL QTIS Three-Year-Old Handicap -1000m



Page 10/11

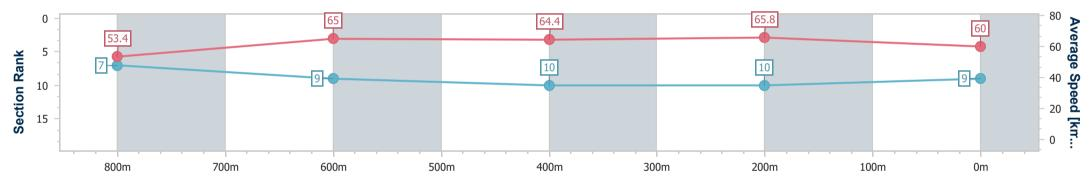
TRIPLESDATA

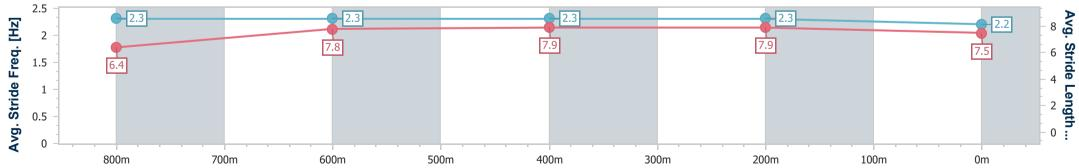
15 June 2025 - 15:30 Track Rating: Good 4, Weather: Fine, Rail Position: +7m Entire

data processed by

Section	Overall	800m	600m	400m	200m				
Section Times	0:58.66 [9] (0:13.52)	0:45.14 [7] (0:11.08)	0:34.06 [9] (0:11.14)	0:22.92 [10] (0:10.94)	0:11.98 [10] (0:11.98)				
Average Speed [km/h]	53.4	65.0	64.4	65.8	60.0				
Top Speed [km/h]	66.3	66.3	64.8	66.7	63.8				
Avg. Dist. to Rail [m]	4.2	1.6	1.2	1.2	1.9				
Avg. Stride Freq. [Hz]	2.3	2.3	2.3	2.3	2.2				
Avg. Stride Length [m]	6.4	7.8	7.9	7.9	7.5				

RACING





Report Created: Sun 15 June 2025 17:16 GMT+10

[] Ranking at each section and finish

No data available at this section -0----

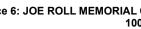
'	

E

Т

Accelar
10
0:10.76 (800m)
68.8 (800m)
Finished





Race 6: JOE ROLL MEMORIAL QTIS Three-Year-Old Handicap -1000m

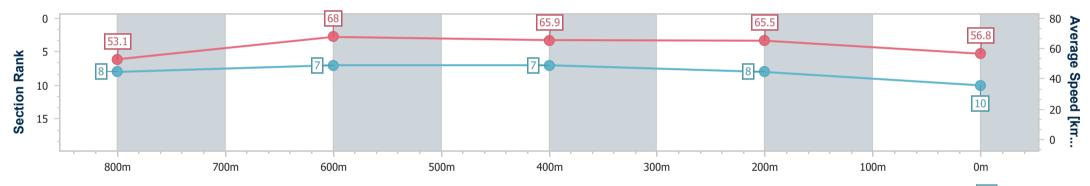


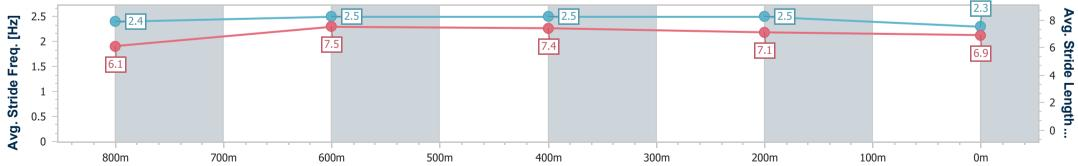
Page 11/11

15 June 2025 - 15:30 Track Rating: Good 4, Weather: Fine, Rail Position: +7m Entire

data processed by

Section	Overall	800m	600m	400m	200m
Section Times	0:59.13 [10] (0:13.60)	0:45.53 [8] (0:10.76)	0:34.77 [7] (0:11.08)	0:23.69 [7] (0:11.02)	0:12.67 [8] (0:12.67)
Average Speed [km/h]	53.1	68.0	65.9	65.5	56.8
Top Speed [km/h]	68.1	68.8	68.1	68.2	61.7
Avg. Dist. to Rail [m]	11.3	5.0	2.8	5.5	5.6
Avg. Stride Freq. [Hz]	2.4	2.5	2.5	2.5	2.3
Avg. Stride Length [m]	6.1	7.5	7.4	7.1	6.9





Report Created: Sun 15 June 2025 17:16 GMT+10

[] Ranking at each section and finish

No data available at this section -0----



Sunshine CoastProfessional Race 7: BEETLE COLLINS CHARLEVILLE MEMORIAL Fillies and Mares BENCHMARK 58 Handicap - 1200m

15 June 2025 - 16:05



Track Rating: Good 4, Weather: Fine, Rail Position: +7m Entire

Sectio Field		S				Overall 1:12.04 (0:13.58)	1000m 0:58.46 (0:11.19)	800m 0:47.27 (0:11.66)	600m 0:35.61 (0:11.70)	400m 0:23.91 (0:11.52)	200m 0:12.39 (0:12.39)		Last 600m 0:35.61	
Rank	TAE	3 Horse/Jockey	Barrier	Top Speed [km/h]	Fastest Section							Margin		Distance Travelled [m]
1	3	NIGHTCAPPED	1	65.5	0:11.30	1:12.04 [1]	0:58.25 [4]	0:46.95 [4]	0:35.38 [3]	0:23.69 [2]	0:12.19 [2]	1:12.04	0:35.38	
		Leah Martyn		1000m	1000m	(0:13.79)	(0:11.30)	(0:11.57)	(0:11.69)	(0:11.50)	(0:12.19)			
2	5	CHALICE WELL	2	66.2	0:11.19	1:12.21 [2]	0:58.63 [1]	0:47.44 [1]	0:35.78 [1]	0:24.08 [1]	0:12.56 [1]	0.8L	0:35.78	+2
		Corey Sutherland		1000m	1000m	(0:13.58)	(0:11.19)	(0:11.66)	(0:11.70)	(0:11.52)	(0:12.56)			
3	4	BRIGHT BLONDE	11	65.8	0:11.24	1:12.26 [3]	0:58.28 [7]	0:47.04 [6]	0:35.25 [7]	0:23.48 [7]	0:12.13 [5]	1L	0:35.25	+6
		Cejay Graham		1000m	1000m	(0:13.98)	(0:11.24)	(0:11.79)	(0:11.77)	(0:11.35)	(0:12.13)			
4	1	FREELAND	3	65.8	0:11.28	1:12.48 [4]	0:58.65 [5]	0:47.37 [5]	0:35.58 [5]	0:23.87 [5]	0:12.51 [3]	2.3L	0:35.58	+5
		Justin Huxtable		1000m	1000m	(0:13.83)	(0:11.28)	(0:11.79)	(0:11.71)	(0:11.36)	(0:12.51)			
5	6	LONDON POINT	7	65.4	0:11.24	1:12.55 [5]	0:58.20 [9]	0:46.96 [8]	0:35.31 [8]	0:23.66 [8]	0:12.16 [7]	2.6L	0:35.31	+4
		Cody Collis		Overall	1000m	(0:14.35)	(0:11.24)	(0:11.65)	(0:11.65)	(0:11.50)	(0:12.16)			
6	17	THE LOVE OF MARY	9	64.6	0:11.34	1:12.55 [6]	0:58.05 [10]	0:46.71 [11]	0:35.14 [10]	0:23.58 [10]	0:12.13 [8]	2.7L	0:35.14	+5
		Mark Du Plessis		1000m	1000m	(0:14.50)	(0:11.34)	(0:11.57)	(0:11.56)	(0:11.45)	(0:12.13)			
7	12	MONAZEL	5	65.3	0:11.29	1:12.96 [7]	0:59.00 [6]	0:47.71 [7]	0:36.02 [6]	0:24.38 [4]	0:12.84 [4]	5L	0:36.02	+3
		Jackson Murphy		Overall	1000m	(0:13.96)	(0:11.29)	(0:11.69)	(0:11.64)	(0:11.54)	(0:12.84)			
8	8	SPIRIT OF STORM	12	65.6	0:11.32	1:13.10 [8]	0:58.78 [8]	0:47.46 [9]	0:35.78 [9]	0:24.15 [9]	0:12.56 [9]	5.8L	0:35.78	+8
		Robbie Dolan		1000m	1000m	(0:14.32)	(0:11.32)	(0:11.68)	(0:11.63)	(0:11.59)	(0:12.56)			
9	18	BLAKEMORE AVENUE	4	64.8	0:11.34	1:13.42 [9]	0:58.58 [12]	0:47.24 [12]	0:35.71 [12]	0:24.24 [12]	0:12.75 [10]	7.6L	0:35.71	+4
		Damien Thornton		1000m	1000m	(0:14.84)	(0:11.34)	(0:11.53)	(0:11.47)	(0:11.49)	(0:12.75)			
10	16	VICTORY STATEMENT	10	65.9	0:11.29	1:13.66 [10]	0:59.15 [11]	0:47.86 [10]	0:36.20 [11]	0:24.58 [11]	0:12.88 [12]	8.9L	0:36.20	+13
		Luke Tarrant		1000m	1000m	(0:14.51)	(0:11.29)	(0:11.66)	(0:11.62)	(0:11.70)	(0:12.88)			

Scratched: Don't Cha Wish (#13), Kelanoa (#2), Kettlebell (#10), Esprit Du Jour (#9), Belle Affair (#7)

Report Created: Sun 15 June 2025 17:19 GMT+10 (Note: Timing is based on position data)

- [] Ranking at each section and finish
- -:--- No data available at this section

NA No data available

- SCN Saddle cloth number
- DNF Did not finish

DNT Did not track



Page 1/15



Sunshine CoastProfessional Race 7: BEETLE COLLINS CHARLEVILLE MEMORIAL Fillies and Mares BENCHMARK 58 Handicap - 1200m

15 June 2025 - 16:05



Track Rating: Good 4, Weather: Fine, Rail Position: +7m Entire

Section Field Times				Overall 1:12.04 (0:13.58)	1000m 0:58.46 (0:11.19)	800m 0:47.27 (0:11.66)	600m 0:35.61 (0:11.70)	400m 0:23.91 (0:11.52)	200m 0:12.39 (0:12.39)		Last 600m 0:35.61			
Rank	ТАВ	B Horse/Jockey	Barrier	Top Speed [km/h]	Fastest Section							Margin		Distance Travelled [m]
11	15	REEL WILD	13	66.6	0:11.36	1:13.74 [11]	0:58.79 [13]	0:47.43 [13]	0:35.96 [13]	0:24.41 [13]	0:12.80 [13]	9.3L	0:35.96	+8
		Emily Lang		1000m	1000m	(0:14.95)	(0:11.36)	(0:11.47)	(0:11.55)	(0:11.61)	(0:12.80)			
12	11	MISS MERCY	6	66.3	0:11.12	1:14.93 [12]	1:01.22 [3]	0:50.10 [2]	0:38.32 [2]	0:26.58 [3]	0:14.68 [6]	16.3L	0:38.32	+7
		Kyle Wilson-Taylor		1000m	1000m	(0:13.71)	(0:11.12)	(0:11.78)	(0:11.74)	(0:11.90)	(0:14.68)			
13	14	TOROS	8	67.0	0:11.25	1:15.00 [13]	1:01.31 [2]	0:50.06 [3]	0:38.23 [4]	0:26.25 [6]	0:14.30 [11]	16.5L	0:38.23	+9
		Bailey Wheeler		1000m	1000m	(0:13.69)	(0:11.25)	(0:11.83)	(0:11.98)	(0:11.95)	(0:14.30)			

Scratched: Don't Cha Wish (#13), Kelanoa (#2), Kettlebell (#10), Esprit Du Jour (#9), Belle Affair (#7)

Report Created: Sun 15 June 2025 17:19 GMT+10 (Note: Timing is based on position data)

[] Ranking at each section and finish

-:--- No data available at this section

NA No data available

SCNSaddle cloth numberDNFDid not finish

DNT Did not track



Page 2/15

Nightcapped
1
0:11.30 (1000m)
65.5 (1000m)
Finished



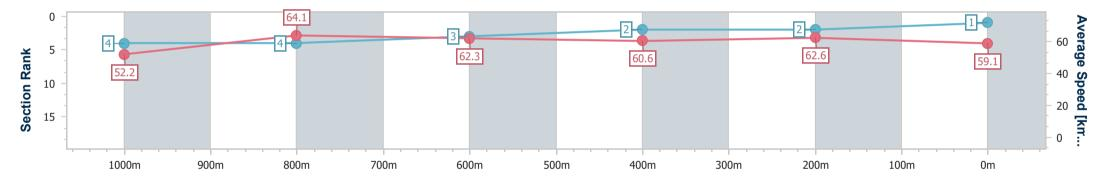
Race 7: BEETLE COLLINS CHARLEVILLE MEMORIAL Fillies and Mares BENCHMARK 58 Handicap - 1200m

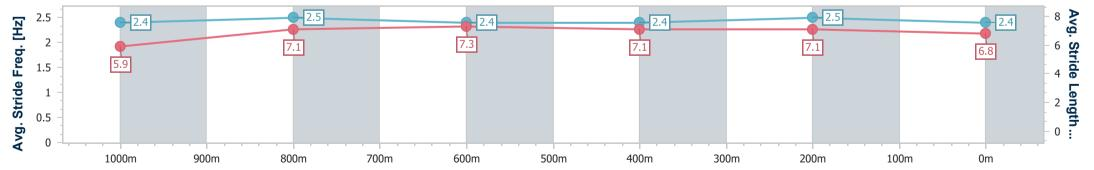


15 June 2025 - 16:05 Track Rating: Good 4, Weather: Fine, Rail Position: +7m Entire

Section	Overall	1000m	800m	600m	400m	200m			
Section Times	1:12.04 [1] (0:13.79)	0:58.25 [4] (0:11.30)	0:46.95 [4] (0:11.57)	0:35.38 [3] (0:11.69)	0:23.69 [2] (0:11.50)	0:12.19 [2] (0:12.19)			
Average Speed [km/h]	52.2	64.1	62.3	60.6	62.6	59.1			
Top Speed [km/h]	64.2	65.5	63.3	64.3	64.4	62.4			
Avg. Dist. to Rail [m]	2.8	2.0	0.5	2.2	2.6	2.0			
Avg. Stride Freq. [Hz]	2.4	2.5	2.4	2.4	2.5	2.4			
Avg. Stride Length [m]	5.9	7.1	7.3	7.1	7.1	6.8			

RACING





Report Created: Sun 15 June 2025 17:19 GMT+10

[] Ranking at each section and finish

-:--- No data available at this section

NA No data available



Page 3/15

Т

Horse/Jockey Name	Chalice Well
Final Rank	2
Fastest Section Time (Section)	0:11.19 (1000m)
Гор Speed [km/h] (Section)	66.2 (1000m)
Race State	Finished



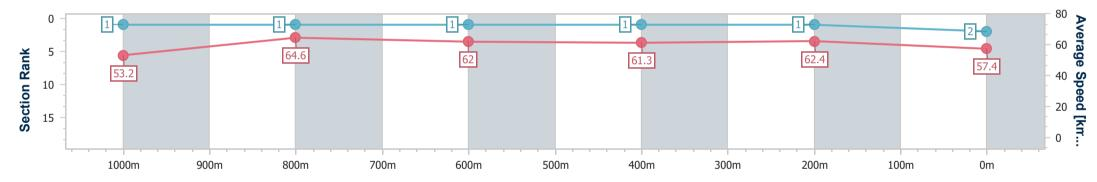
Race 7: BEETLE COLLINS CHARLEVILLE MEMORIAL Fillies and Mares BENCHMARK 58 Handicap - 1200m

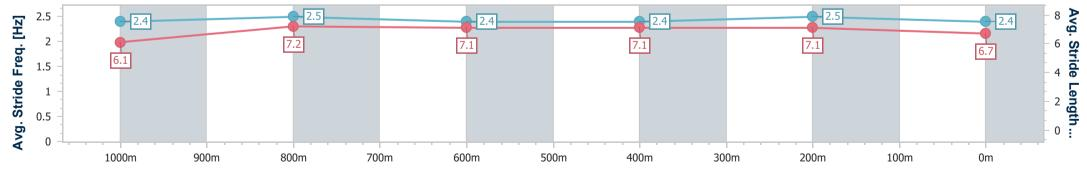


15 June 2025 - 16:05 Track Rating: Good 4, Weather: Fine, Rail Position: +7m Entire

Section	Overall	1000m	800m	600m	400m	200m				
Section Times	1:12.21 [2] (0:13.58)	0:58.63 [1] (0:11.19)	0:47.44 [1] (0:11.66)	0:35.78 [1] (0:11.70)	0:24.08 [1] (0:11.52)	0:12.56 [1] (0:12.56)				
Average Speed [km/h]	53.2	64.6	62.0	61.3	62.4	57.4				
Top Speed [km/h]	66.2	66.2	63.7	62.9	63.2	60.7				
Avg. Dist. to Rail [m]	3.7	2.0	0.6	0.3	1.0	0.6				
Avg. Stride Freq. [Hz]	2.4	2.5	2.4	2.4	2.5	2.4				
Avg. Stride Length [m]	6.1	7.2	7.1	7.1	7.1	6.7				

RACING





Report Created: Sun 15 June 2025 17:19 GMT+10

[] Ranking at each section and finish

-:--- No data available at this section

NA No data available



Page 4/15

Horse/Jockey Name	Bright Blonde
Final Rank	3
Fastest Section Time (Section)	0:11.24 (1000m)
Top Speed [km/h] (Section)	65.8 (1000m)
Race State	Finished



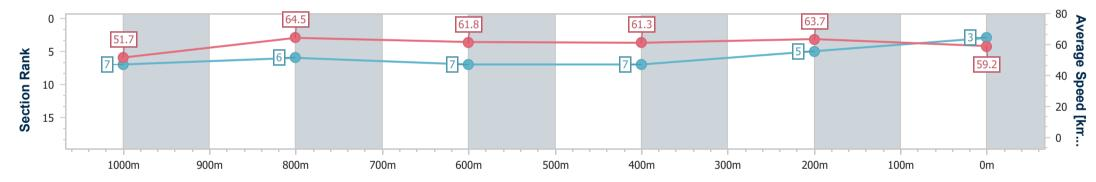
Race 7: BEETLE COLLINS CHARLEVILLE MEMORIAL Fillies and Mares BENCHMARK 58 Handicap - 1200m

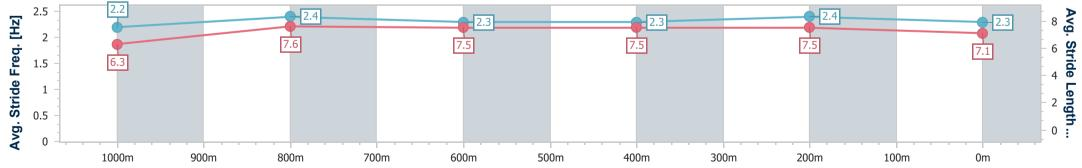


15 June 2025 - 16:05 Track Rating: Good 4, Weather: Fine, Rail Position: +7m Entire

Section	Overall	1000m	800m	600m	400m	200m			
Section Times	1:12.26 [3] (0:13.98)	0:58.28 [7] (0:11.24)	0:47.04 [6] (0:11.79)	0:35.25 [7] (0:11.77)	0:23.48 [7] (0:11.35)	0:12.13 [5] (0:12.13)			
Average Speed [km/h]	51.7	64.5	61.8	61.3	63.7	59.2			
Top Speed [km/h]	62.9	65.8	63.3	63.0	64.1	62.0			
Avg. Dist. to Rail [m]	9.9	3.0	1.8	0.9	3.9	3.6			
Avg. Stride Freq. [Hz]	2.2	2.4	2.3	2.3	2.4	2.3			
Avg. Stride Length [m]	6.3	7.6	7.5	7.5	7.5	7.1			

RACING





Report Created: Sun 15 June 2025 17:19 GMT+10

[] Ranking at each section and finish

No data available at this section $\{a_i^*\}_{i=1,\dots,n-1}$

No data available NA



Page 5/15

Freeland
4
0:11.28 (1000m)
65.8 (1000m)
Finished



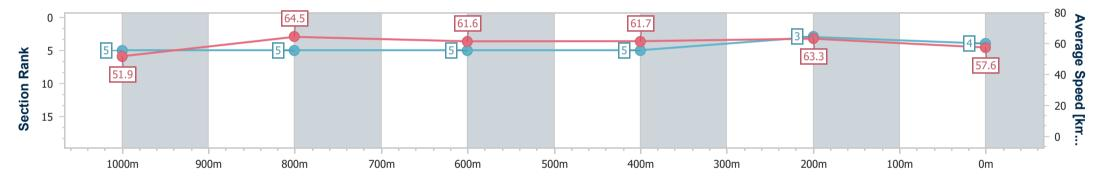
Race 7: BEETLE COLLINS CHARLEVILLE MEMORIAL Fillies and Mares BENCHMARK 58 Handicap - 1200m

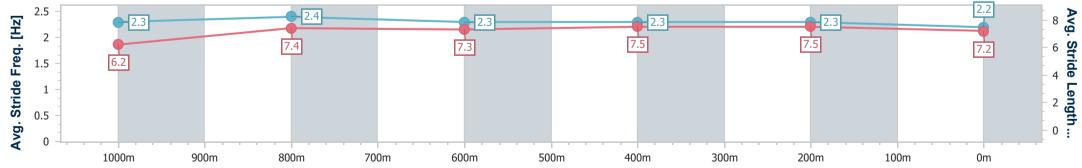


15 June 2025 - 16:05 Track Rating: Good 4, Weather: Fine, Rail Position: +7m Entire

Section	Overall	1000m	800m	600m	400m	200m			
Section Times	1:12.48 [4] (0:13.83)	0:58.65 [5] (0:11.28)	0:47.37 [5] (0:11.79)	0:35.58 [5] (0:11.71)	0:23.87 [5] (0:11.36)	0:12.51 [3] (0:12.51)			
Average Speed [km/h]	51.9	64.5	61.6	61.7	63.3	57.6			
Top Speed [km/h]	65.8	65.8	62.1	63.9	64.9	60.6			
Avg. Dist. to Rail [m]	4.6	3.2	1.4	0.5	2.8	2.6			
Avg. Stride Freq. [Hz]	2.3	2.4	2.3	2.3	2.3	2.2			
Avg. Stride Length [m]	6.2	7.4	7.3	7.5	7.5	7.2			

RACING





Report Created: Sun 15 June 2025 17:19 GMT+10

[] Ranking at each section and finish

-:--- No data available at this section

NA No data available



Page 6/15

Horse/Jockey Name	London Point
Final Rank	5
Fastest Section Time (Section)	0:11.24 (1000m)
Top Speed [km/h] (Section)	65.4 (Overall)
Race State	Finished



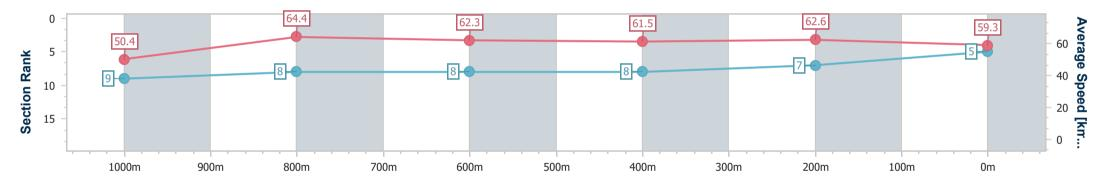
Race 7: BEETLE COLLINS CHARLEVILLE MEMORIAL Fillies and Mares BENCHMARK 58 Handicap - 1200m

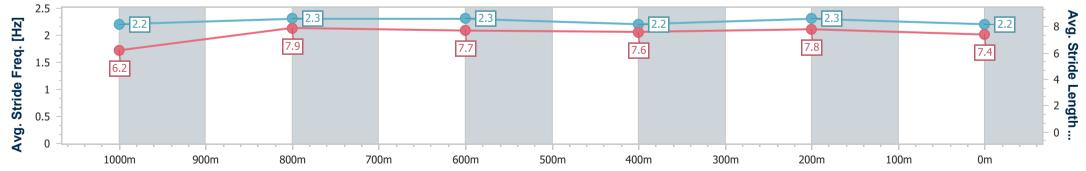


15 June 2025 - 16:05 Track Rating: Good 4, Weather: Fine, Rail Position: +7m Entire

Section	Overall	1000m	800m	600m	400m	200m			
Section Times	1:12.55 [5] (0:14.35)	0:58.20 [9] (0:11.24)	0:46.96 [8] (0:11.65)	0:35.31 [8] (0:11.65)	0:23.66 [8] (0:11.50)	0:12.16 [7] (0:12.16)			
Average Speed [km/h]	50.4	64.4	62.3	61.5	62.6	59.3			
Top Speed [km/h]	65.4	65.1	64.1	63.0	63.5	60.9			
Avg. Dist. to Rail [m]	5.9	2.7	0.9	0.5	1.9	2.7			
Avg. Stride Freq. [Hz]	2.2	2.3	2.3	2.2	2.3	2.2			
Avg. Stride Length [m]	6.2	7.9	7.7	7.6	7.8	7.4			

RACING





Report Created: Sun 15 June 2025 17:19 GMT+10

[] Ranking at each section and finish

No data available at this section -0----

No data available NA



Page 7/15

Horse/Jockey Name	The Love Of Mary
Final Rank	6
Fastest Section Time (Section)	0:11.34 (1000m)
Top Speed [km/h] (Section)	64.6 (1000m)
Race State	Finished



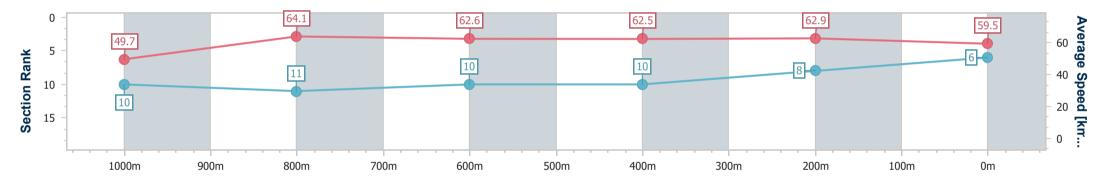
Race 7: BEETLE COLLINS CHARLEVILLE MEMORIAL Fillies and Mares BENCHMARK 58 Handicap - 1200m

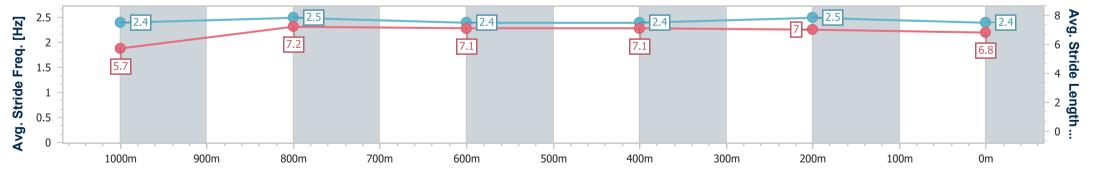


15 June 2025 - 16:05 Track Rating: Good 4, Weather: Fine, Rail Position: +7m Entire

Section	Overall	1000m	800m	600m	400m	200m				
Section Times	1:12.55 [6] (0:14.50)	0:58.05 [10] (0:11.34)	0:46.71 [11] (0:11.57)	0:35.14 [10] (0:11.56)	0:23.58 [10] (0:11.45)	0:12.13 [8] (0:12.13)				
Average Speed [km/h]	49.7	64.1	62.6	62.5	62.9	59.5				
Top Speed [km/h]	63.2	64.6	63.8	63.7	64.0	61.8				
Avg. Dist. to Rail [m]	8.0	3.3	1.1	0.8	3.4	4.5				
Avg. Stride Freq. [Hz]	2.4	2.5	2.4	2.4	2.5	2.4				
Avg. Stride Length [m]	5.7	7.2	7.1	7.1	7.0	6.8				

RACING





Report Created: Sun 15 June 2025 17:19 GMT+10

[] Ranking at each section and finish

No data available at this section -0----

No data available NA



Page 8/15

Horse/Jockey Name	Monazel
Final Rank	7
Fastest Section Time (Section)	0:11.29 (1000m)
Top Speed [km/h] (Section)	65.3 (Overall)
Race State	Finished



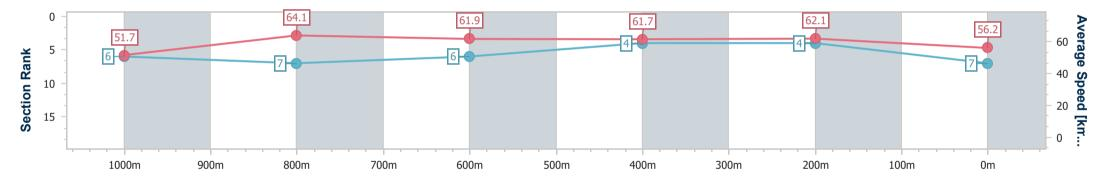
Race 7: BEETLE COLLINS CHARLEVILLE MEMORIAL Fillies and Mares BENCHMARK 58 Handicap - 1200m

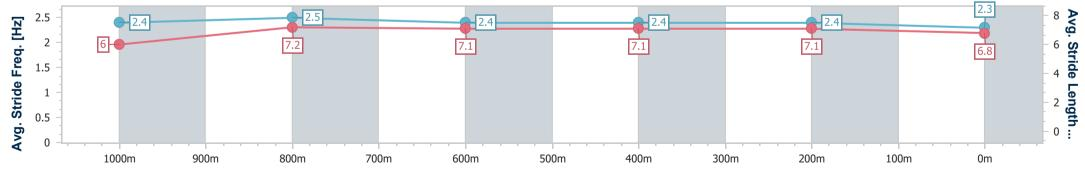


15 June 2025 - 16:05 Track Rating: Good 4, Weather: Fine, Rail Position: +7m Entire

Section	Overall	1000m	800m	600m	400m	200m				
Section Times	1:12.96 [7] (0:13.96)	0:59.00 [6] (0:11.29)	0:47.71 [7] (0:11.69)	0:36.02 [6] (0:11.64)	0:24.38 [4] (0:11.54)	0:12.84 [4] (0:12.84)				
Average Speed [km/h]	51.7	64.1	61.9	61.7	62.1	56.2				
Top Speed [km/h]	65.3	65.2	63.7	63.0	63.8	60.8				
Avg. Dist. to Rail [m]	4.6	1.9	1.0	0.7	0.2	0.6				
Avg. Stride Freq. [Hz]	2.4	2.5	2.4	2.4	2.4	2.3				
Avg. Stride Length [m]	6.0	7.2	7.1	7.1	7.1	6.8				l

RACING





Report Created: Sun 15 June 2025 17:19 GMT+10

[] Ranking at each section and finish

No data available at this section $\{a_i^*\}_{i=1,\dots,n-1}$

No data available NA



Page 9/15

7

Horse/Jockey Name	Spirit Of Storm
Final Rank	8
Fastest Section Time (Section)	0:11.32 (1000m)
Top Speed [km/h] (Section)	65.6 (1000m)
Race State	Finished



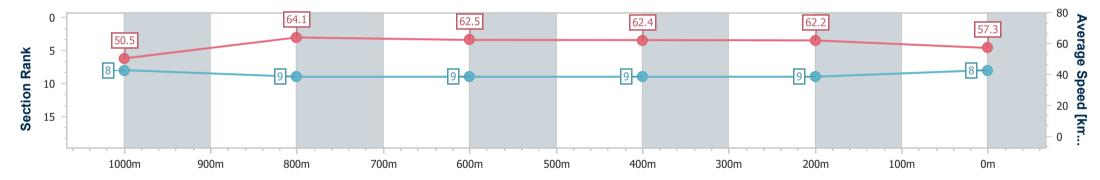
Race 7: BEETLE COLLINS CHARLEVILLE MEMORIAL Fillies and Mares BENCHMARK 58 Handicap - 1200m

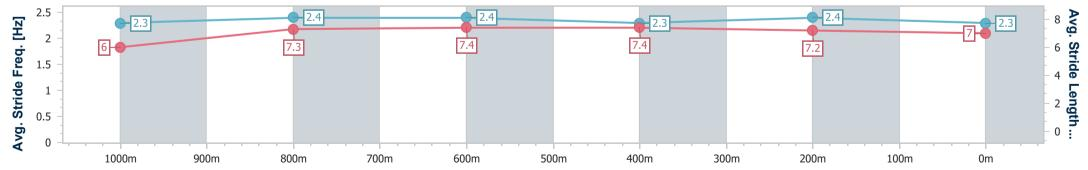


15 June 2025 - 16:05 Track Rating: Good 4, Weather: Fine, Rail Position: +7m Entire

Section	Overall	1000m	800m	600m	400m	200m				
Section Times	1:13.10 [8] (0:14.32)	0:58.78 [8] (0:11.32)	0:47.46 [9] (0:11.68)	0:35.78 [9] (0:11.63)	0:24.15 [9] (0:11.59)	0:12.56 [9] (0:12.56)				
Average Speed [km/h]	50.5	64.1	62.5	62.4	62.2	57.3				
Top Speed [km/h]	63.5	65.6	63.5	63.8	63.1	60.3				
Avg. Dist. to Rail [m]	9.5	3.6	1.9	2.0	6.1	5.0				
Avg. Stride Freq. [Hz]	2.3	2.4	2.4	2.3	2.4	2.3				
Avg. Stride Length [m]	6.0	7.3	7.4	7.4	7.2	7.0				

RACING





Report Created: Sun 15 June 2025 17:19 GMT+10

[] Ranking at each section and finish

No data available at this section $\{a_i^*\}_{i=1,\dots,n-1}$

No data available NA



Page 10/15

Horse/Jockey Name	Blakemore Avenue
Final Rank	9
Fastest Section Time (Section)	0:11.34 (1000m)
Top Speed [km/h] (Section)	64.8 (1000m)
Race State	Finished



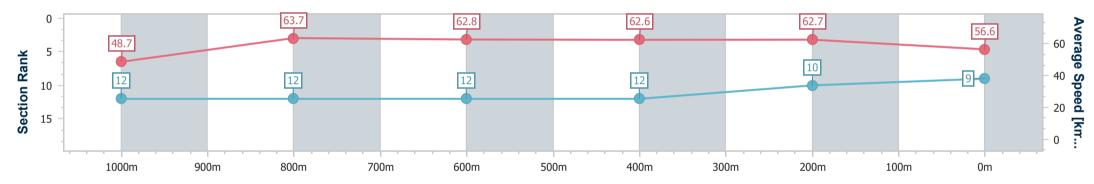
Race 7: BEETLE COLLINS CHARLEVILLE MEMORIAL Fillies and Mares BENCHMARK 58 Handicap - 1200m

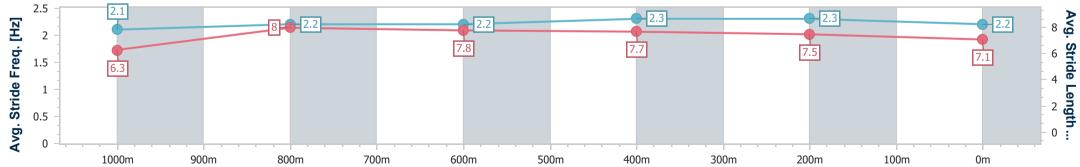


15 June 2025 - 16:05 Track Rating: Good 4, Weather: Fine, Rail Position: +7m Entire

Section	Overall	1000m	800m	600m	400m	200m				
Section Times	1:13.42 [9] (0:14.84)	0:58.58 [12] (0:11.34)	0:47.24 [12] (0:11.53)	0:35.71 [12] (0:11.47)	0:24.24 [12] (0:11.49)	0:12.75 [10] (0:12.75)				
Average Speed [km/h]	48.7	63.7	62.8	62.6	62.7	56.6				
Top Speed [km/h]	62.8	64.8	64.0	63.9	63.9	59.9				
Avg. Dist. to Rail [m]	4.1	2.4	1.0	0.3	0.5	0.3				
Avg. Stride Freq. [Hz]	2.1	2.2	2.2	2.3	2.3	2.2				
Avg. Stride Length [m]	6.3	8.0	7.8	7.7	7.5	7.1				

RACING





Report Created: Sun 15 June 2025 17:19 GMT+10

[] Ranking at each section and finish

No data available at this section -0----

No data available NA



Page 11/15

Horse/Jockey Name	Victory Statement
Final Rank	10
Fastest Section Time (Section)	0:11.29 (1000m)
Top Speed [km/h] (Section)	65.9 (1000m)
Race State	Finished

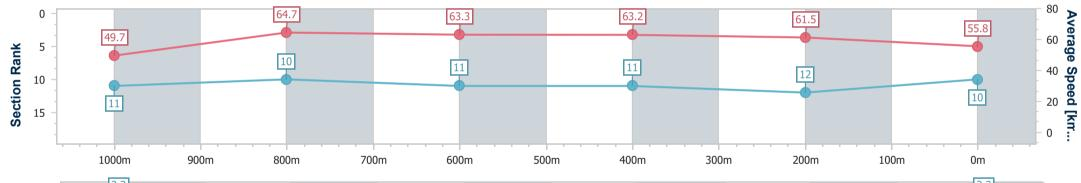


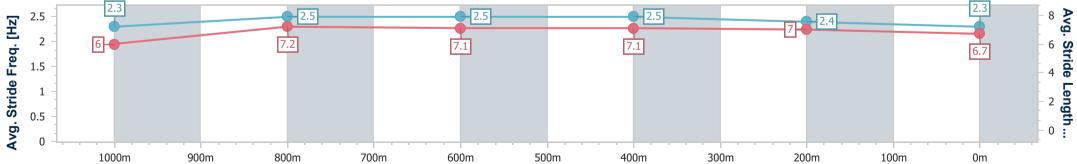
Race 7: BEETLE COLLINS CHARLEVILLE MEMORIAL Fillies and Mares BENCHMARK 58 Handicap - 1200m



15 June 2025 - 16:05 Track Rating: Good 4, Weather: Fine, Rail Position: +7m Entire

Section	Overall	1000m	800m	600m	400m	200m				
Section Times	1:13.66 [10] (0:14.51)	0:59.15 [11] (0:11.29)	0:47.86 [10] (0:11.66)	0:36.20 [11] (0:11.62)	0:24.58 [11] (0:11.70)	0:12.88 [12] (0:12.88)				
Average Speed [km/h]	49.7	64.7	63.3	63.2	61.5	55.8				
Top Speed [km/h]	62.7	65.9	64.6	64.6	64.2	58.9				
Avg. Dist. to Rail [m]	9.7	5.6	4.0	3.2	5.5	2.5				
Avg. Stride Freq. [Hz]	2.3	2.5	2.5	2.5	2.4	2.3				
Avg. Stride Length [m]	6.0	7.2	7.1	7.1	7.0	6.7				





Report Created: Sun 15 June 2025 17:19 GMT+10

[] Ranking at each section and finish

No data available at this section -0----

No data available NA



Page 12/15

|--|

Horse/Jockey Name	Reel Wild
Final Rank	11
Fastest Section Time (Section)	0:11.36 (1000m)
Top Speed [km/h] (Section)	66.6 (1000m)
Race State	Finished



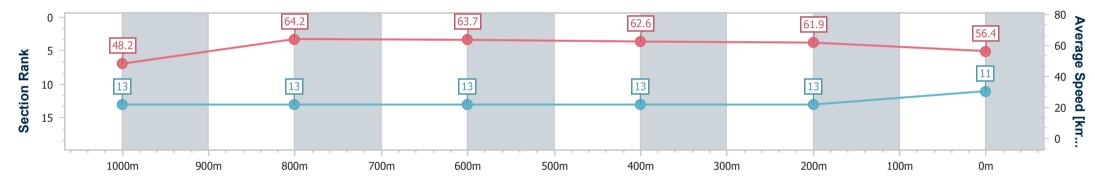
Race 7: BEETLE COLLINS CHARLEVILLE MEMORIAL Fillies and Mares BENCHMARK 58 Handicap - 1200m

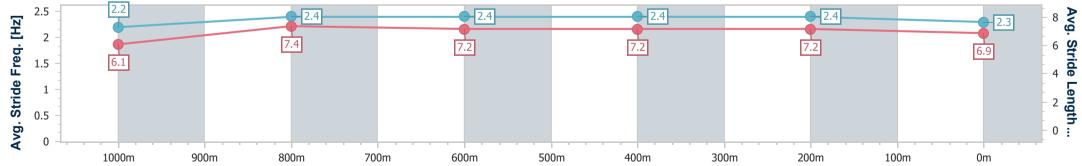


15 June 2025 - 16:05 Track Rating: Good 4, Weather: Fine, Rail Position: +7m Entire

Section	Overall	1000m	800m	600m	400m	200m				
Section Times	1:13.74 [11] (0:14.95)	0:58.79 [13] (0:11.36)	0:47.43 [13] (0:11.47)	0:35.96 [13] (0:11.55)	0:24.41 [13] (0:11.61)	0:12.80 [13] (0:12.80)				
Average Speed [km/h]	48.2	64.2	63.7	62.6	61.9	56.4				
Top Speed [km/h]	61.1	66.6	66.0	63.3	63.5	58.4				
Avg. Dist. to Rail [m]	12.1	4.6	2.4	1.2	3.2	1.1				
Avg. Stride Freq. [Hz]	2.2	2.4	2.4	2.4	2.4	2.3				
Avg. Stride Length [m]	6.1	7.4	7.2	7.2	7.2	6.9				

RACING





Report Created: Sun 15 June 2025 17:19 GMT+10

[] Ranking at each section and finish

No data available at this section -0----

No data available NA



Page 13/15

Horse/Jockey Name	Miss Mercy
Final Rank	12
Fastest Section Time (Section)	0:11.12 (1000m)
Top Speed [km/h] (Section)	66.3 (1000m)
Race State	Finished

Sunshine CoastProfessional

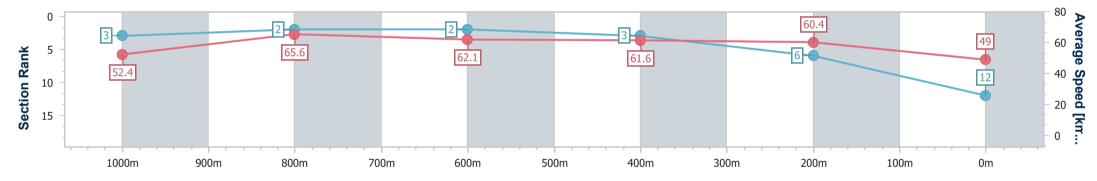
Race 7: BEETLE COLLINS CHARLEVILLE MEMORIAL Fillies and Mares BENCHMARK 58 Handicap - 1200m

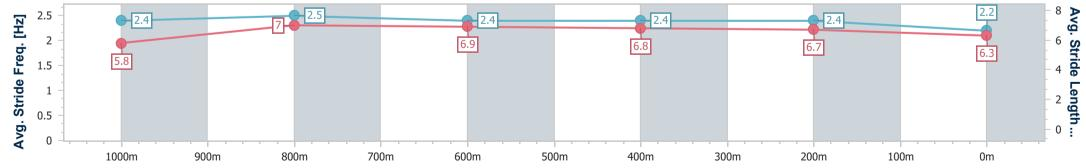


15 June 2025 - 16:05 Track Rating: Good 4, Weather: Fine, Rail Position: +7m Entire

S	Section	Overall	1000m	800m	600m	400m	200m			
Sect	tion Times	1:14.93 [12] (0:13.71)	1:01.22 [3] (0:11.12)	0:50.10 [2] (0:11.78)	0:38.32 [2] (0:11.74)	0:26.58 [3] (0:11.90)	0:14.68 [6] (0:14.68)			
Average	Speed [km/h]	52.4	65.6	62.1	61.6	60.4	49.0			
Top S	peed [km/h]	66.0	66.3	64.0	62.4	62.5	56.9			
Avg. Di	st. to Rail [m]	6.6	4.5	3.0	0.9	1.9	1.8			
Avg. Str	ride Freq. [Hz]	2.4	2.5	2.4	2.4	2.4	2.2			
Avg. Stri	ide Length [m]	5.8	7.0	6.9	6.8	6.7	6.3			

RACING





Report Created: Sun 15 June 2025 17:19 GMT+10

[] Ranking at each section and finish

No data available at this section -0----

No data available NA



Page 14/15

Horse/Jockey Name	Toros
Final Rank	13
Fastest Section Time (Section)	0:11.25 (1000m)
Top Speed [km/h] (Section)	67.0 (1000m)
Race State	Finished



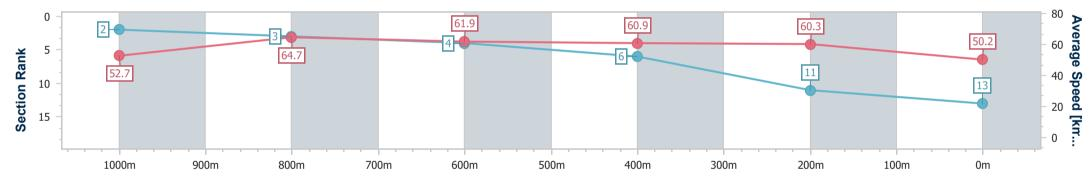
Race 7: BEETLE COLLINS CHARLEVILLE MEMORIAL Fillies and Mares BENCHMARK 58 Handicap - 1200m

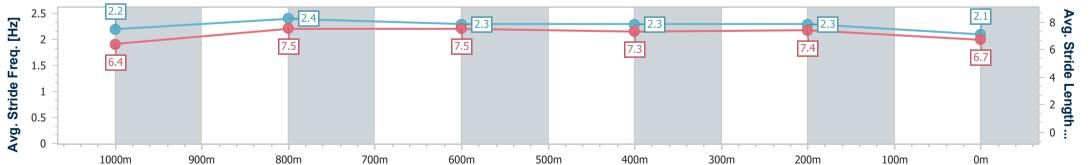


15 June 2025 - 16:05 Track Rating: Good 4, Weather: Fine, Rail Position: +7m Entire

Section	Overall	1000m	800m	600m	400m	200m			
Section Times	1:15.00 [13] (0:13.69)	1:01.31 [2] (0:11.25)	0:50.06 [3] (0:11.83)	0:38.23 [4] (0:11.98)	0:26.25 [6] (0:11.95)	0:14.30 [11] (0:14.30)			
Average Speed [km/h]	52.7	64.7	61.9	60.9	60.3	50.2			
Top Speed [km/h]	65.9	67.0	62.5	61.4	61.6	57.6			
Avg. Dist. to Rail [m]	8.3	4.8	2.2	2.7	6.8	5.3			
Avg. Stride Freq. [Hz]	2.2	2.4	2.3	2.3	2.3	2.1			
Avg. Stride Length [m]	6.4	7.5	7.5	7.3	7.4	6.7			

RACING





Report Created: Sun 15 June 2025 17:19 GMT+10

[] Ranking at each section and finish

-:--- No data available at this section

NA No data available



Page 15/15



Sunshine CoastProfessional Race 8: CARNEY'S FEEDSTORES GYMPIE & MURGON Colts, Geldings and Entires BENCHMARK 58 Handicap - 1200m

15 June 2025 - 16:46



Track Rating: Good 4, Weather: Fine, Rail Position: +7m Entire

Section Field		S				Overall 1:12.05 (0:13.73)	1000m 0:58.32 (0:11.57)	800m 0:46.75 (0:11.89)	600m 0:34.86 (0:11.62)	400m 0:23.24 (0:11.33)	200m 0:11.91 (0:11.91)		Last 600m 0:34.86	
Rank	TA	3 Horse/Jockey	Barrier	Top Speed [km/h]	Fastest Section							Margin		Distance Travelled [m]
1	6	BOLD JULIUS	6	65.5	0:11.26	1:12.05 [1]	0:58.10 [2]	0:46.64 [2]	0:34.77 [2]	0:23.17 [2]	0:11.91 [1]	1:12.05	0:34.77	
		Leah Martyn		400m	400m	(0:13.95)	(0:11.46)	(0:11.87)	(0:11.60)	(0:11.26)	(0:11.91)			
2	9	RYLOV	2	65.3	0:11.34	1:12.35 [2]	0:58.21 [5]	0:46.62 [5]	0:34.81 [5]	0:23.41 [3]	0:12.07 [2]	1.5L	0:34.81	-2
		Justin Huxtable		600m	400m	(0:14.14)	(0:11.59)	(0:11.81)	(0:11.40)	(0:11.34)	(0:12.07)			
3	8	MAJOR LOOK	9	65.9	0:11.21	1:12.37 [3]	0:57.89 [9]	0:46.34 [8]	0:34.56 [7]	0:23.15 [7]	0:11.94 [4]	1.6L	0:34.56	-3
		Cejay Graham		600m	400m	(0:14.48)	(0:11.55)	(0:11.78)	(0:11.41)	(0:11.21)	(0:11.94)			
4	1	THE DEPUTY	12	66.9	0:11.06	1:12.54 [4]	0:58.00 [10]	0:46.42 [9]	0:34.39 [10]	0:22.91 [10]	0:11.85 [7]	2.4L	0:34.39	+2
		Liv O'Donnell		400m	400m	(0:14.54)	(0:11.58)	(0:12.03)	(0:11.48)	(0:11.06)	(0:11.85)			
5	3	SIR MAURICE	14	67.7	0:10.95	1:12.63 [5]	0:57.66 [13]	0:46.06 [13]	0:34.24 [12]	0:22.76 [11]	0:11.81 [10]	2.8L	0:34.24	-3
		Montana Philpot		400m	400m	(0:14.97)	(0:11.60)	(0:11.82)	(0:11.48)	(0:10.95)	(0:11.81)			
6	5	TRISKELION	3	64.6	0:11.35	1:12.66 [6]	0:58.66 [3]	0:47.11 [3]	0:35.24 [3]	0:23.63 [4]	0:12.28 [3]	3L	0:35.24	+0
		Kyle Wilson-Taylor		400m	400m	(0:14.00)	(0:11.55)	(0:11.87)	(0:11.61)	(0:11.35)	(0:12.28)			
7	10	BONJOUR RUPERT	13	65.9	0:11.10	1:12.84 [7]	0:58.53 [7]	0:46.85 [7]	0:34.80 [9]	0:23.23 [9]	0:12.13 [8]	4L	0:34.80	+4
		Bailey Wheeler		400m	400m	(0:14.31)	(0:11.68)	(0:12.05)	(0:11.57)	(0:11.10)	(0:12.13)			
8	16	BOKUDEN	1	64.0	0:11.47	1:13.10 [8]	0:58.52 [11]	0:46.97 [11]	0:35.21 [8]	0:23.74 [8]	0:12.26 [11]	5.5L	0:35.21	-4
		Yvette Lewis		400m	600m	(0:14.58)	(0:11.55)	(0:11.76)	(0:11.47)	(0:11.48)	(0:12.26)			
9	17	WHISKEY AND BEER	8	64.4	0:11.51	1:13.15 [9]	0:58.87 [6]	0:47.33 [6]	0:35.60 [6]	0:24.09 [5]	0:12.54 [6]	5.7L	0:35.60	-3
		Robbie Dolan		400m	600m	(0:14.28)	(0:11.54)	(0:11.73)	(0:11.51)	(0:11.55)	(0:12.54)			
10	2	ENCOURAGED	11	63.9	0:11.61	1:13.33 [10]	0:59.25 [4]	0:47.63 [4]	0:35.90 [4]	0:24.19 [6]	0:12.58 [9]	6.7L	0:35.90	+3
		Corey Sutherland		800m	400m	(0:14.08)	(0:11.62)	(0:11.73)	(0:11.71)	(0:11.61)	(0:12.58)			

Scratched: Decrypt (#20), Three Gongs (#14), Fourandahalf (#7), Nagamie (#4), Lone Artist (#13), Horsburgh (#15), Singular (#18)

Report Created: Sun 15 June 2025 17:25 GMT+10 (Note: Timing is based on position data)

- [] Ranking at each section and finish
- -:--- No data available at this section

NA No data available

SCN Saddle cloth number

DNF Did not finish

DNT Did not track



Page 1/16



Sunshine CoastProfessional Race 8: CARNEY'S FEEDSTORES GYMPIE & MURGON Colts, Geldings and Entires BENCHMARK 58 Handicap - 1200m

15 June 2025 - 16:46



Track Rating: Good 4, Weather: Fine, Rail Position: +7m Entire

Sectio Field						Overall 1:12.05 (0:13.73)	1000m 0:58.32 (0:11.57)	800m 0:46.75 (0:11.89)	600m 0:34.86 (0:11.62)	400m 0:23.24 (0:11.33)	200m 0:11.91 (0:11.91)		Last 600m 0:34.86	
Rank	TAB	Horse/Jockey	Barrier	Top Speed [km/h]	Fastest Section							Margin		Distance Travelled [m]
11	11	INTEGRITY LANE	10	65.1	0:11.57	1:13.39 [11]	0:59.66 [1]	0:48.09 [1]	0:36.20 [1]	0:24.58 [1]	0:12.91 [5]	6.9L	0:36.20	-2
		Tiffani Brooker		Overall	1000m	(0:13.73)	(0:11.57)	(0:11.89)	(0:11.62)	(0:11.67)	(0:12.91)			
12	19	NOBLE INTENT	4	65.4	0:11.15	1:13.44 [12]	0:59.05 [8]	0:47.31 [10]	0:35.19 [11]	0:23.52 [12]	0:12.37 [12]	7.1L	0:35.19	+0
		Emily Lang		400m	400m	(0:14.39)	(0:11.74)	(0:12.12)	(0:11.67)	(0:11.15)	(0:12.37)			
13	21	SET ABLAZE	7	64.9	0:11.30	1:13.76 [13]	0:58.61 [14]	0:47.15 [14]	0:35.23 [14]	0:23.37 [14]	0:12.07 [14]	8.9L	0:35.23	+6
		Minonette Kennedy		1000m	400m	(0:15.15)	(0:11.46)	(0:11.92)	(0:11.86)	(0:11.30)	(0:12.07)			
14	12	WORTHY ESSGEE	15	65.3	0:11.27	1:13.95 [14]	0:59.22 [12]	0:47.62 [12]	0:35.56 [13]	0:23.92 [13]	0:12.65 [13]	9.9L	0:35.56	+0
		Olivia Kendal		400m	400m	(0:14.73)	(0:11.60)	(0:12.06)	(0:11.64)	(0:11.27)	(0:12.65)			

Scratched: Decrypt (#20), Three Gongs (#14), Fourandahalf (#7), Nagamie (#4), Lone Artist (#13), Horsburgh (#15), Singular (#18)

Report Created: Sun 15 June 2025 17:25 GMT+10 (Note: Timing is based on position data)

- [] Ranking at each section and finish
- No data available at this section -0-----

NA No data available SCN Saddle cloth number DNF Did not finish

DNT

Did not track



Page 2/16

Horse/Jockey Name	Bold Julius
Final Rank	1
Fastest Section Time (Section)	0:11.26 (400m)
Top Speed [km/h] (Section)	65.5 (400m)
Race State	Finished

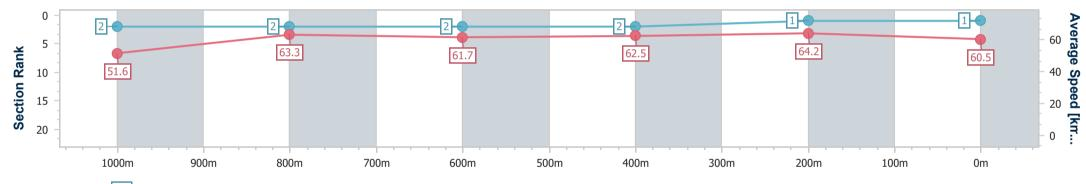
Race 8: CARNEY'S FEEDSTORES GYMPIE & MURGON Colts, Geldings and Entires BENCHMARK 58 Handicap - 1200m 15 June 2025 - 16:46

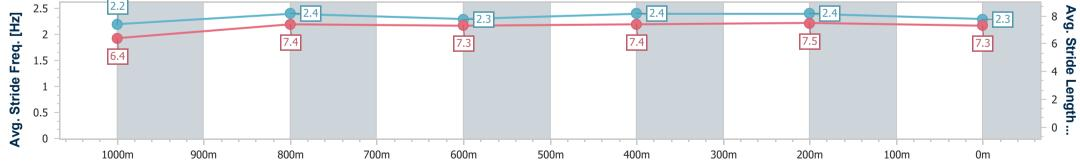


Track Rating: Good 4, Weather: Fine, Rail Position: +7m Entire

Section	Overall	1000m	800m	600m	400m	200m				
Section Times	1:12.05 [1] (0:13.95)	0:58.10 [2] (0:11.46)	0:46.64 [2] (0:11.87)	0:34.77 [2] (0:11.60)	0:23.17 [2] (0:11.26)	0:11.91 [1] (0:11.91)				
Average Speed [km/h]	51.6	63.3	61.7	62.5	64.2	60.5				
Top Speed [km/h]	63.4	64.4	62.8	63.9	65.5	62.1				
Avg. Dist. to Rail [m]	6.8	3.8	3.1	1.4	2.7	2.9				
Avg. Stride Freq. [Hz]	2.2	2.4	2.3	2.4	2.4	2.3				
Avg. Stride Length [m]	6.4	7.4	7.3	7.4	7.5	7.3				

RACING





Report Created: Sun 15 June 2025 17:25 GMT+10

[] Ranking at each section and finish

No data available at this section (-1) =

No data available NA



Page 3/16

Horse/Jockey Name	Rylov
Final Rank	2
Fastest Section Time (Section)	0:11.34 (400m)
Top Speed [km/h] (Section)	65.3 (600m)
Race State	Finished

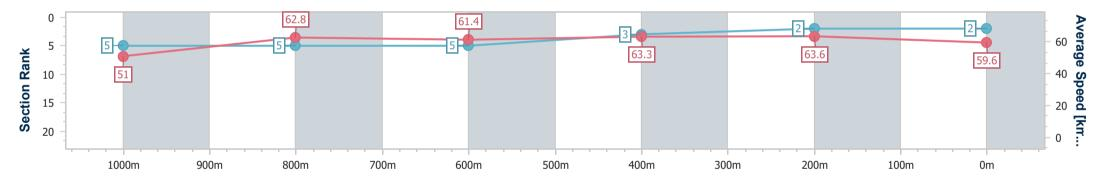
Race 8: CARNEY'S FEEDSTORES GYMPIE & MURGON Colts, Geldings and Entires BENCHMARK 58 Handicap - 1200m 15 June 2025 - 16:46

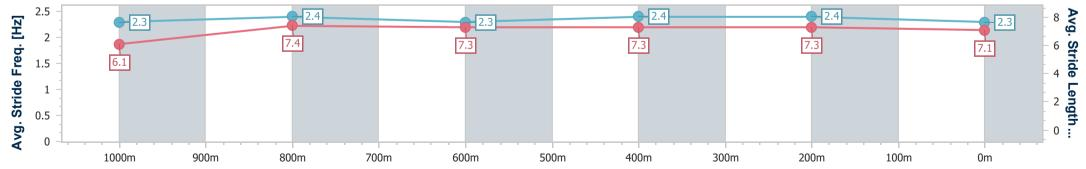


Track Rating: Good 4, Weather: Fine, Rail Position: +7m Entire

Section	Overall	1000m	800m	600m	400m	200m				
Section Times	1:12.35 [2] (0:14.14)	0:58.21 [5] (0:11.59)	0:46.62 [5] (0:11.81)	0:34.81 [5] (0:11.40)	0:23.41 [3] (0:11.34)	0:12.07 [2] (0:12.07)				
Average Speed [km/h]	51.0	62.8	61.4	63.3	63.6	59.6				
Top Speed [km/h]	62.8	63.5	63.2	65.3	64.7	62.6				
Avg. Dist. to Rail [m]	4.6	3.6	1.8	0.6	3.6	3.4				
Avg. Stride Freq. [Hz]	2.3	2.4	2.3	2.4	2.4	2.3				
Avg. Stride Length [m]	6.1	7.4	7.3	7.3	7.3	7.1				

RACING





Report Created: Sun 15 June 2025 17:25 GMT+10

[] Ranking at each section and finish

No data available at this section (-1) =

No data available NA



Page 4/16

Horse/Jockey Name	Major Look
Final Rank	3
Fastest Section Time (Section)	0:11.21 (400m)
Гор Speed [km/h] (Section)	65.9 (600m)
Race State	Finished

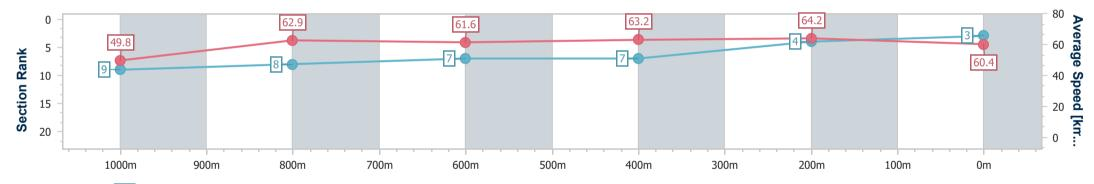
Race 8: CARNEY'S FEEDSTORES GYMPIE & MURGON Colts, Geldings and Entires BENCHMARK 58 Handicap - 1200m 15 June 2025 - 16:46

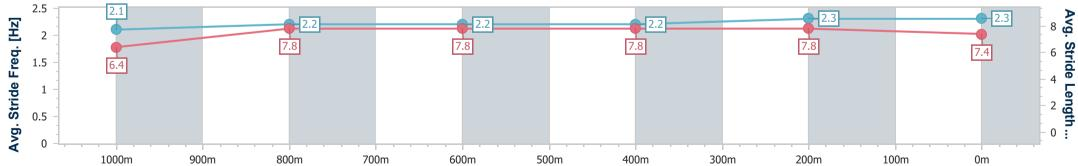


Track Rating: Good 4, Weather: Fine, Rail Position: +7m Entire

Section	Overall	1000m	800m	600m	400m	200m			
Section Times	1:12.37 [3] (0:14.48)	0:57.89 [9] (0:11.55)	0:46.34 [8] (0:11.78)	0:34.56 [7] (0:11.41)	0:23.15 [7] (0:11.21)	0:11.94 [4] (0:11.94)			
Average Speed [km/h]	49.8	62.9	61.6	63.2	64.2	60.4			
Top Speed [km/h]	62.8	63.9	62.3	65.9	65.9	62.8			
Avg. Dist. to Rail [m]	7.5	3.5	1.1	0.6	3.1	5.1			
Avg. Stride Freq. [Hz]	2.1	2.2	2.2	2.2	2.3	2.3			
Avg. Stride Length [m]	6.4	7.8	7.8	7.8	7.8	7.4			

RACING





Report Created: Sun 15 June 2025 17:25 GMT+10

[] Ranking at each section and finish

No data available at this section (-1) =

NA No data available



Page 5/16

Horse/Jockey Name	The Deputy
Final Rank	4
Fastest Section Time (Section)	0:11.06 (400m)
Top Speed [km/h] (Section)	66.9 (400m)
Race State	Finished



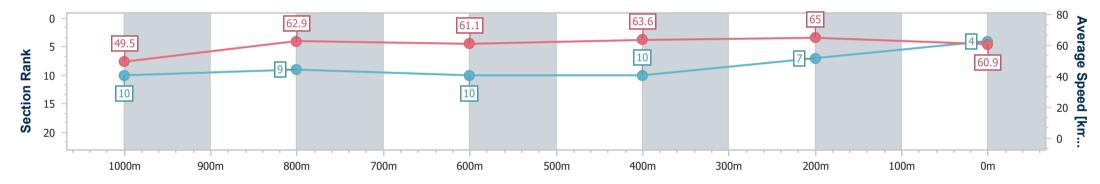
Race 8: CARNEY'S FEEDSTORES GYMPIE & MURGON Colts, Geldings and Entires BENCHMARK 58 Handicap - 1200m 15 June 2025 - 16:46

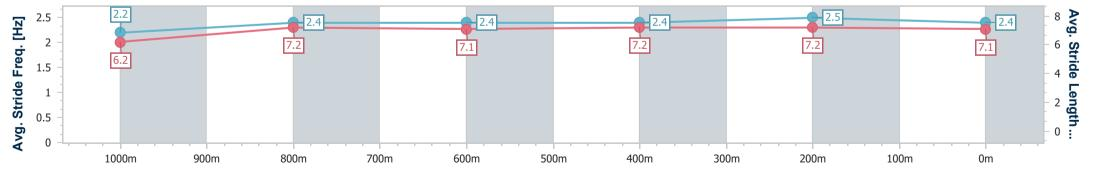


Track Rating: Good 4, Weather: Fine, Rail Position: +7m Entire

Section	Overall	1000m	800m	600m	400m	200m				
Section Times	1:12.54 [4] (0:14.54)	0:58.00 [10] (0:11.58)	0:46.42 [9] (0:12.03)	0:34.39 [10] (0:11.48)	0:22.91 [10] (0:11.06)	0:11.85 [7] (0:11.85)				
Average Speed [km/h]	49.5	62.9	61.1	63.6	65.0	60.9				
Top Speed [km/h]	63.3	64.3	61.7	66.1	66.9	62.3				
Avg. Dist. to Rail [m]	8.5	2.7	3.7	2.1	2.4	4.5				
Avg. Stride Freq. [Hz]	2.2	2.4	2.4	2.4	2.5	2.4				
Avg. Stride Length [m]	6.2	7.2	7.1	7.2	7.2	7.1				

RACING





Report Created: Sun 15 June 2025 17:25 GMT+10

[] Ranking at each section and finish

No data available at this section (-1) =

No data available NA



Page 6/16

Horse/Jockey Name	Sir Maurice
Final Rank	5
Fastest Section Time (Section)	0:10.95 (400m)
Гор Speed [km/h] (Section)	67.7 (400m)
Race State	Finished



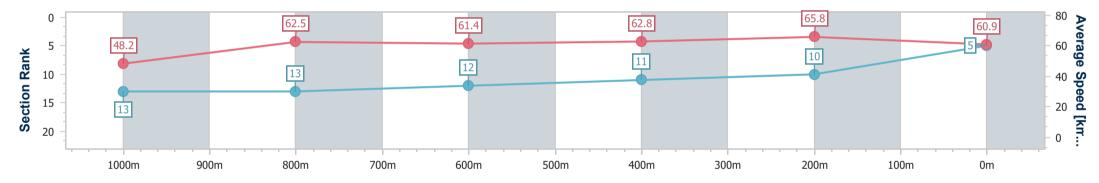
Race 8: CARNEY'S FEEDSTORES GYMPIE & MURGON Colts, Geldings and Entires BENCHMARK 58 Handicap - 1200m 15 June 2025 - 16:46

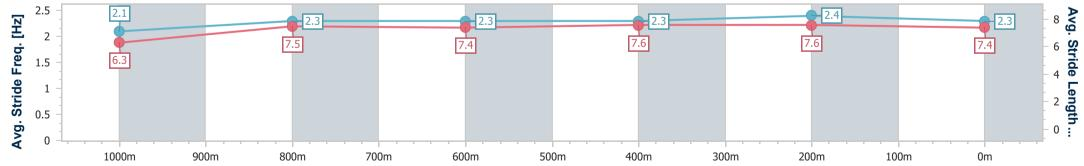


Track Rating: Good 4, Weather: Fine, Rail Position: +7m Entire

Section	Overall	1000m	800m	600m	400m	200m				
Section Times	1:12.63 [5] (0:14.97)	0:57.66 [13] (0:11.60)	0:46.06 [13] (0:11.82)	0:34.24 [12] (0:11.48)	0:22.76 [11] (0:10.95)	0:11.81 [10] (0:11.81)				
Average Speed [km/h]	48.2	62.5	61.4	62.8	65.8	60.9				
Top Speed [km/h]	63.2	63.1	62.2	65.6	67.7	64.7				
Avg. Dist. to Rail [m]	9.9	3.1	1.3	0.4	3.3	4.9				
Avg. Stride Freq. [Hz]	2.1	2.3	2.3	2.3	2.4	2.3				
Avg. Stride Length [m]	6.3	7.5	7.4	7.6	7.6	7.4				

RACING





Report Created: Sun 15 June 2025 17:25 GMT+10

[] Ranking at each section and finish

No data available at this section (-1) =

No data available NA



Page 7/16

E

Т

Horse/Jockey Name	Triskelion
Final Rank	6
Fastest Section Time (Section)	0:11.35 (400m)
Fop Speed [km/h] (Section)	64.6 (400m)
Race State	Finished

Sunshine CoastProfessional

Race 8: CARNEY'S FEEDSTORES GYMPIE & MURGON Colts, Geldings and Entires BENCHMARK 58 Handicap - 1200m 15 June 2025 - 16:46



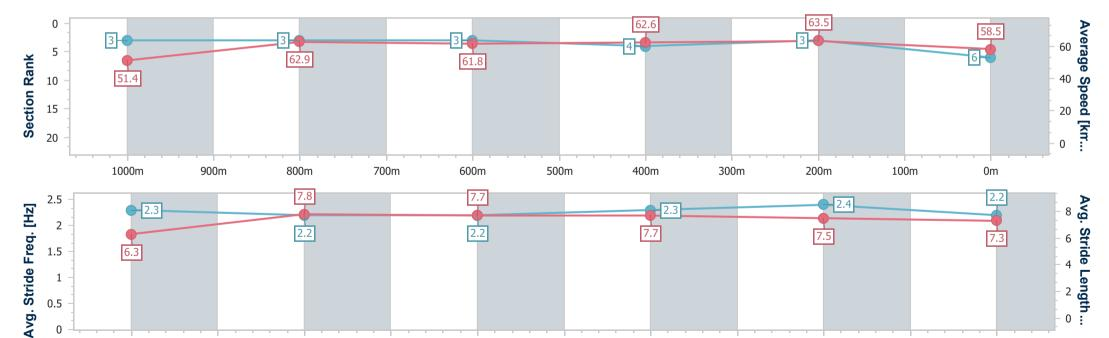
Track Rating: Good 4, Weather: Fine, Rail Position: +7m Entire

300m

200m

Section	Overall	1000m	800m	600m	400m	200m				
Section Times	1:12.66 [6] (0:14.00)	0:58.66 [3] (0:11.55)	0:47.11 [3] (0:11.87)	0:35.24 [3] (0:11.61)	0:23.63 [4] (0:11.35)	0:12.28 [3] (0:12.28)				
Average Speed [km/h]	51.4	62.9	61.8	62.6	63.5	58.5				
Top Speed [km/h]	64.3	63.6	62.3	63.1	64.6	61.7				
Avg. Dist. to Rail [m]	5.2	3.6	2.8	1.4	2.8	2.4				
Avg. Stride Freq. [Hz]	2.3	2.2	2.2	2.3	2.4	2.2				
Avg. Stride Length [m]	6.3	7.8	7.7	7.7	7.5	7.3				

RACING



1000m 900m 800m 700m 600m 500m 400m

Report Created: Sun 15 June 2025 17:25 GMT+10

[] Ranking at each section and finish

No data available at this section (-1) =

No data available NA

0.5

0



0m

Page 8/16

100m

Horse/Jockey Name	Bonjour Rupert
Final Rank	7
Fastest Section Time (Section)	0:11.10 (400m)
Top Speed [km/h] (Section)	65.9 (400m)
Race State	Finished

Sunshine CoastProfessional

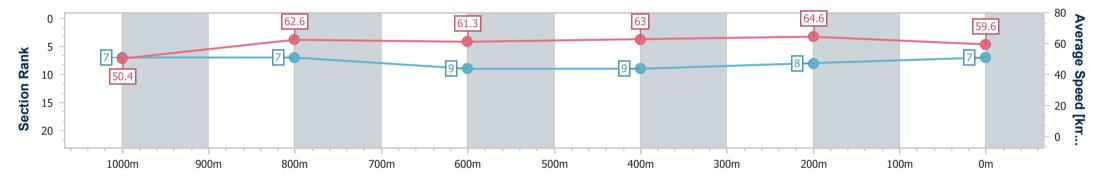
Race 8: CARNEY'S FEEDSTORES GYMPIE & MURGON Colts, Geldings and Entires BENCHMARK 58 Handicap - 1200m 15 June 2025 - 16:46

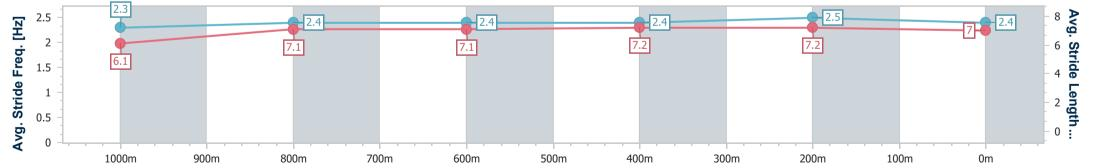


Track Rating: Good 4, Weather: Fine, Rail Position: +7m Entire

Section	Overall	1000m	800m	600m	400m	200m				
Section Times	1:12.84 [7] (0:14.31)	0:58.53 [7] (0:11.68)	0:46.85 [7] (0:12.05)	0:34.80 [9] (0:11.57)	0:23.23 [9] (0:11.10)	0:12.13 [8] (0:12.13)				
Average Speed [km/h]	50.4	62.6	61.3	63.0	64.6	59.6				
Top Speed [km/h]	64.3	63.9	62.8	64.7	65.9	62.8				
Avg. Dist. to Rail [m]	10.1	5.2	4.4	1.9	3.2	6.9				
Avg. Stride Freq. [Hz]	2.3	2.4	2.4	2.4	2.5	2.4				
Avg. Stride Length [m]	6.1	7.1	7.1	7.2	7.2	7.0				

RACING





Report Created: Sun 15 June 2025 17:25 GMT+10

[] Ranking at each section and finish

No data available at this section -0----

No data available NA



Page 9/16

E

Т

lorse/Jockey Name	Bokuden
Final Rank	8
Fastest Section Time (Section)	0:11.47 (600m)
[op Speed [km/h] (Section)	64.0 (400m)
Race State	Finished

Sunshine CoastProfessional

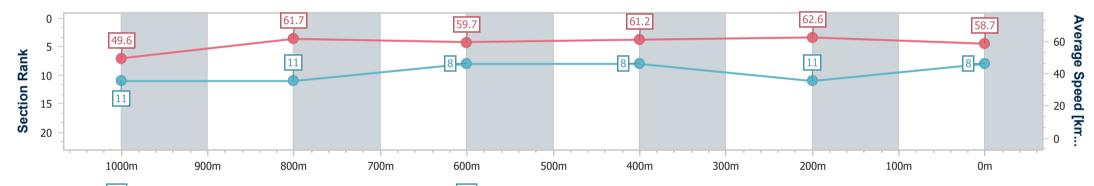
Race 8: CARNEY'S FEEDSTORES GYMPIE & MURGON Colts, Geldings and Entires BENCHMARK 58 Handicap - 1200m 15 June 2025 - 16:46

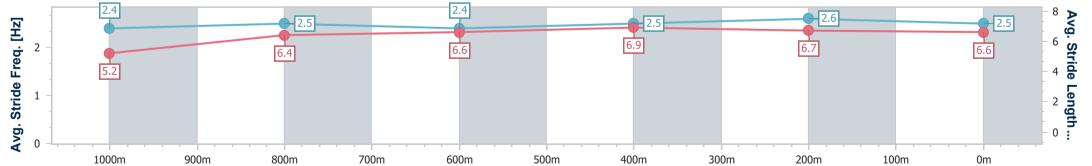


Track Rating: Good 4, Weather: Fine, Rail Position: +7m Entire

Section	Overall	1000m	800m	600m	400m	200m				
Section Times	1:13.10 [8] (0:14.58)	0:58.52 [11] (0:11.55)	0:46.97 [11] (0:11.76)	0:35.21 [8] (0:11.47)	0:23.74 [8] (0:11.48)	0:12.26 [11] (0:12.26)				
Average Speed [km/h]	49.6	61.7	59.7	61.2	62.6	58.7				
Top Speed [km/h]	61.9	63.1	62.2	62.6	64.0	60.5				
Avg. Dist. to Rail [m]	2.1	1.3	4.4	4.5	0.7	3.2				
Avg. Stride Freq. [Hz]	2.4	2.5	2.4	2.5	2.6	2.5				
Avg. Stride Length [m]	5.2	6.4	6.6	6.9	6.7	6.6				

RACING





Report Created: Sun 15 June 2025 17:25 GMT+10

[] Ranking at each section and finish

No data available at this section (-1) =

No data available NA



Page 10/16

7

Horse/Jockey Name	Whiskey And Beer
Final Rank	9
Fastest Section Time (Section)	0:11.51 (600m)
Top Speed [km/h] (Section)	64.4 (400m)
Race State	Finished

Sunshine CoastProfessional

Race 8: CARNEY'S FEEDSTORES GYMPIE & MURGON Colts, Geldings and Entires BENCHMARK 58 Handicap - 1200m 15 June 2025 - 16:46



Page 11/16

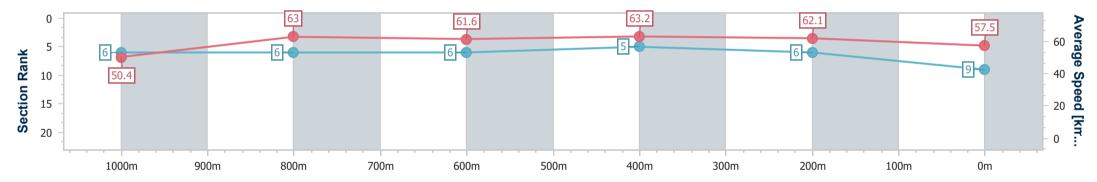
TRIPLESDATA

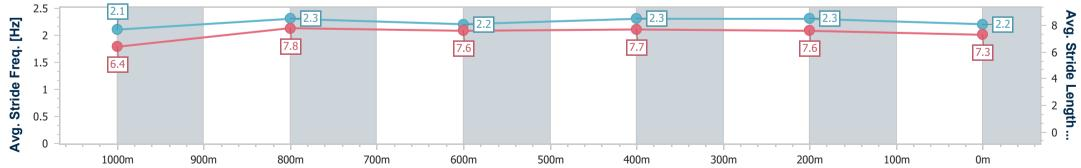
Track Rating: Good 4, Weather: Fine, Rail Position: +7m Entire

data processed by

Section	Overall	1000m	800m	600m	400m	200m				
Section Times	1:13.15 [9] (0:14.28)	0:58.87 [6] (0:11.54)	0:47.33 [6] (0:11.73)	0:35.60 [6] (0:11.51)	0:24.09 [5] (0:11.55)	0:12.54 [6] (0:12.54)				
Average Speed [km/h]	50.4	63.0	61.6	63.2	62.1	57.5				
Top Speed [km/h]	62.9	64.0	62.6	63.9	64.4	60.2				
Avg. Dist. to Rail [m]	6.2	3.4	0.9	1.1	4.4	4.6				
Avg. Stride Freq. [Hz]	2.1	2.3	2.2	2.3	2.3	2.2				
Avg. Stride Length [m]	6.4	7.8	7.6	7.7	7.6	7.3				

RACING





Report Created: Sun 15 June 2025 17:25 GMT+10

[] Ranking at each section and finish

No data available at this section (-1) =

7

Horse/Jockey Name	Encouraged
Final Rank	10
Fastest Section Time (Section)	0:11.61 (400m)
Top Speed [km/h] (Section)	63.9 (800m)
Race State	Finished

Sunshine CoastProfessional

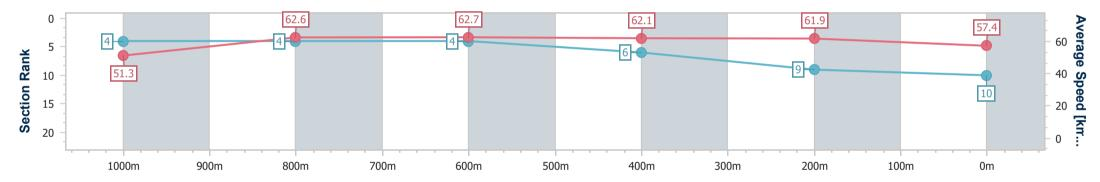
Race 8: CARNEY'S FEEDSTORES GYMPIE & MURGON Colts, Geldings and Entires BENCHMARK 58 Handicap - 1200m 15 June 2025 - 16:46

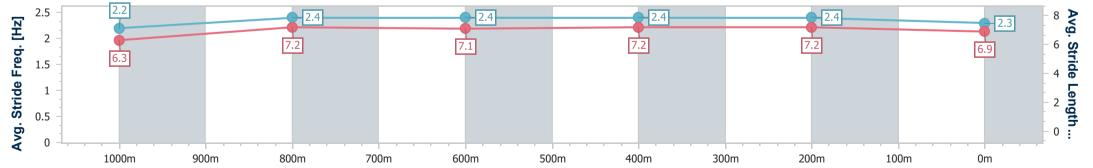


Track Rating: Good 4, Weather: Fine, Rail Position: +7m Entire

Section	Overall	1000m	800m	600m	400m	200m				
Section Times	1:13.33 [10] (0:14.08)	0:59.25 [4] (0:11.62)	0:47.63 [4] (0:11.73)	0:35.90 [4] (0:11.71)	0:24.19 [6] (0:11.61)	0:12.58 [9] (0:12.58)				
Average Speed [km/h]	51.3	62.6	62.7	62.1	61.9	57.4				
Top Speed [km/h]	63.6	63.7	63.9	62.7	62.8	60.9				
Avg. Dist. to Rail [m]	9.7	5.1	3.5	2.0	6.4	8.5				
Avg. Stride Freq. [Hz]	2.2	2.4	2.4	2.4	2.4	2.3				
Avg. Stride Length [m]	6.3	7.2	7.1	7.2	7.2	6.9				

RACING





Report Created: Sun 15 June 2025 17:25 GMT+10

[] Ranking at each section and finish

No data available at this section (-1) =

No data available NA



Page 12/16

1	

Horse/Jockey Name	Integrity Lane
Final Rank	11
Fastest Section Time (Section)	0:11.57 (1000m)
Гор Speed [km/h] (Section)	65.1 (Overall)
Race State	Finished



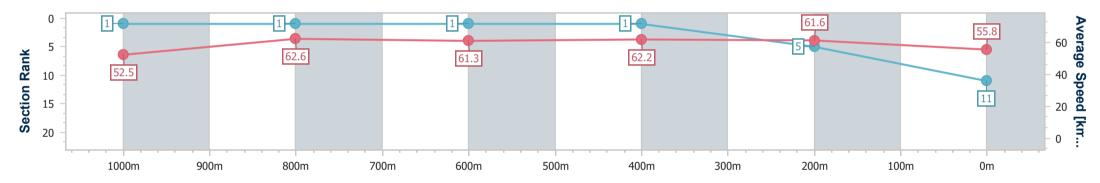
Race 8: CARNEY'S FEEDSTORES GYMPIE & MURGON Colts, Geldings and Entires BENCHMARK 58 Handicap - 1200m 15 June 2025 - 16:46

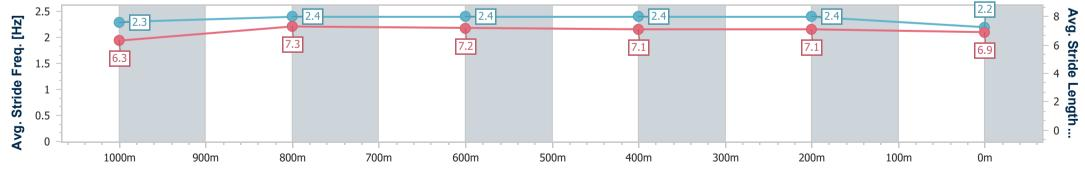


Track Rating: Good 4, Weather: Fine, Rail Position: +7m Entire

Section	Overall	1000m	800m	600m	400m	200m				
Section Times	1:13.39 [11] (0:13.73)	0:59.66 [1] (0:11.57)	0:48.09 [1] (0:11.89)	0:36.20 [1] (0:11.62)	0:24.58 [1] (0:11.67)	0:12.91 [5] (0:12.91)				
Average Speed [km/h]	52.5	62.6	61.3	62.2	61.6	55.8				
Top Speed [km/h]	65.1	64.6	62.3	63.8	63.1	59.7				
Avg. Dist. to Rail [m]	8.8	2.9	2.0	0.6	0.1	0.2				
Avg. Stride Freq. [Hz]	2.3	2.4	2.4	2.4	2.4	2.2				
Avg. Stride Length [m]	6.3	7.3	7.2	7.1	7.1	6.9				

RACING





Report Created: Sun 15 June 2025 17:25 GMT+10

[] Ranking at each section and finish

No data available at this section (-1) =

No data available NA



Page 13/16

Horse/Jockey Name	Noble Intent
Final Rank	12
Fastest Section Time (Section)	0:11.15 (400m)
Top Speed [km/h] (Section)	65.4 (400m)
Race State	Finished



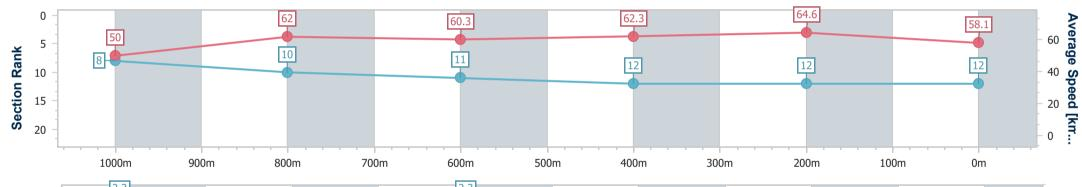
Race 8: CARNEY'S FEEDSTORES GYMPIE & MURGON Colts, Geldings and Entires BENCHMARK 58 Handicap - 1200m 15 June 2025 - 16:46

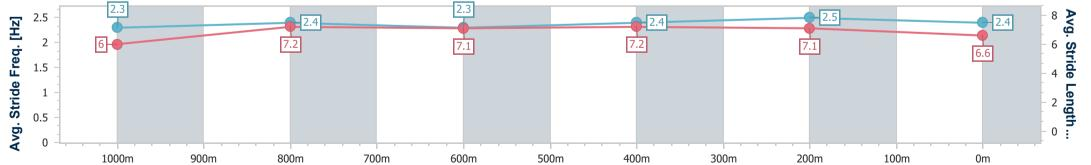


Track Rating: Good 4, Weather: Fine, Rail Position: +7m Entire

Section	Overall	1000m	800m	600m	400m	200m			
Section Times	1:13.44 [12] (0:14.39)	0:59.05 [8] (0:11.74)	0:47.31 [10] (0:12.12)	0:35.19 [11] (0:11.67)	0:23.52 [12] (0:11.15)	0:12.37 [12] (0:12.37)			
Average Speed [km/h]	50.0	62.0	60.3	62.3	64.6	58.1			
Top Speed [km/h]	62.2	63.1	61.4	65.4	65.4	62.5			
Avg. Dist. to Rail [m]	6.0	3.5	2.6	1.9	5.6	8.4			
Avg. Stride Freq. [Hz]	2.3	2.4	2.3	2.4	2.5	2.4			
Avg. Stride Length [m]	6.0	7.2	7.1	7.2	7.1	6.6			

RACING





Report Created: Sun 15 June 2025 17:25 GMT+10

[] Ranking at each section and finish

No data available at this section -0----

No data available NA



Page 14/16

Horse/Jockey Name	Set Ablaze
Final Rank	13
Fastest Section Time (Section)	0:11.30 (400m)
Top Speed [km/h] (Section)	64.9 (1000m)
Race State	Finished



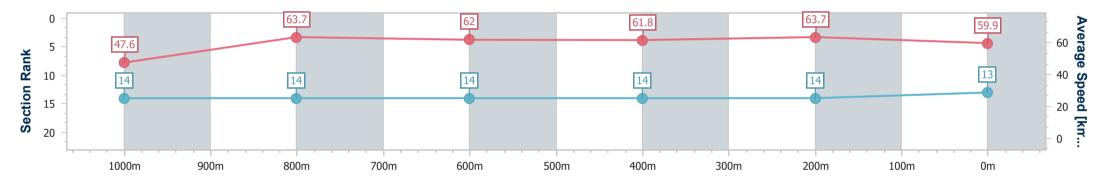
Race 8: CARNEY'S FEEDSTORES GYMPIE & MURGON Colts, Geldings and Entires BENCHMARK 58 Handicap - 1200m 15 June 2025 - 16:46

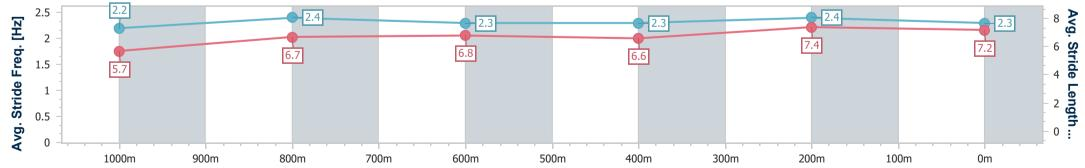


Track Rating: Good 4, Weather: Fine, Rail Position: +7m Entire

Section	Overall	1000m	800m	600m	400m	200m				
Section Times	1:13.76 [13] (0:15.15)	0:58.61 [14] (0:11.46)	0:47.15 [14] (0:11.92)	0:35.23 [14] (0:11.86)	0:23.37 [14] (0:11.30)	0:12.07 [14] (0:12.07)				
Average Speed [km/h]	47.6	63.7	62.0	61.8	63.7	59.9				
Top Speed [km/h]	62.6	64.9	63.7	62.7	64.3	63.0				
Avg. Dist. to Rail [m]	6.0	4.0	4.8	3.4	4.4	5.0				
Avg. Stride Freq. [Hz]	2.2	2.4	2.3	2.3	2.4	2.3				
Avg. Stride Length [m]	5.7	6.7	6.8	6.6	7.4	7.2				

RACING





Report Created: Sun 15 June 2025 17:25 GMT+10

[] Ranking at each section and finish

No data available at this section -0----

No data available NA



Page 15/16

|--|

Horse/Jockey Name	Worthy Essgee							
Final Rank	14							
Fastest Section Time (Section)	0:11.27 (400m)							
Top Speed [km/h] (Section)	65.3 (400m)							
Race State	Finished							

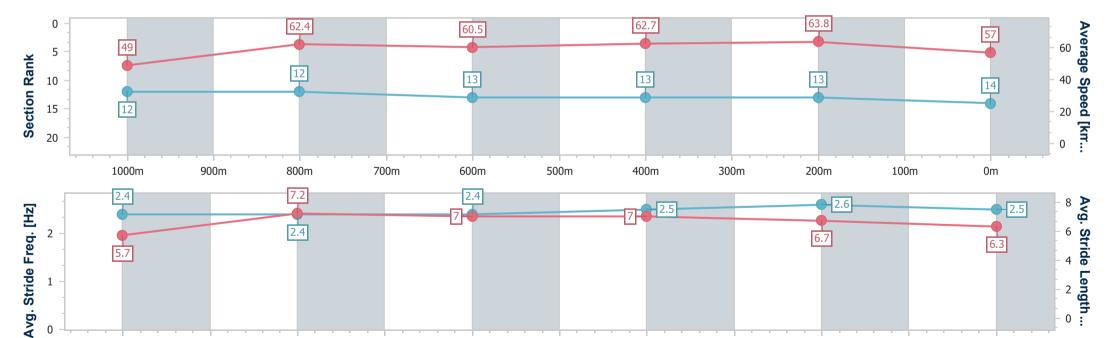
Race 8: CARNEY'S FEEDSTORES GYMPIE & MURGON Colts, Geldings and Entires BENCHMARK 58 Handicap - 1200m 15 June 2025 - 16:46



Track Rating: Good 4, Weather: Fine, Rail Position: +7m Entire

Section	Overall	1000m	800m	600m	400m	200m				
Section Times	1:13.95 [14] (0:14.73)	0:59.22 [12] (0:11.60)	0:47.62 [12] (0:12.06)	0:35.56 [13] (0:11.64)	0:23.92 [13] (0:11.27)	0:12.65 [13] (0:12.65)				
Average Speed [km/h]	49.0	62.4	60.5	62.7	63.8	57.0				
Top Speed [km/h]	63.4	63.6	62.1	65.0	65.3	60.9				
Avg. Dist. to Rail [m]	10.7	2.6	2.7	2.4	6.8	7.0				
Avg. Stride Freq. [Hz]	2.4	2.4	2.4	2.5	2.6	2.5				
Avg. Stride Length [m]	5.7	7.2	7.0	7.0	6.7	6.3				

RACING



500m

400m

300m

200m

Report Created: Sun 15 June 2025 17:25 GMT+10

700m

600m

800m

[] Ranking at each section and finish

900m

1000m

No data available at this section -0----

No data available NA

0



0m

Page 16/16

100m