

Race 1: PERRY'S SUNSHINE COAST EVENT HIRE Maiden Handicap - 1600m



22 June 2025 - 12:15

Track Rating: Soft 7, Weather: Overcast, Rail Position: +12m Entire

Section Field		5				Overall 1:40.61 (0:13.91)	1400m 1:26.70 (0:11.16)	1200m 1:15.54 (0:11.69)	1000m 1:03.85 (0:12.74)	800m 0:51.11 (0:13.48)	600m 0:37.63 (0:13.26)	400m 0:24.37 (0:12.21)	Last 600m 0:37.63	
Rank	TAB	B Horse/Jockey	Barrier	Top Speed [km/h]	Fastest Section									Distance Travelled [m]
1	2	DURBAN HARBOUR	2	65.3	0:11.31	1:40.61 [1]	1:26.68 [2]	1:15.37 [3]	1:03.42 [3]	0:50.72 [3]	0:37.33 [3]	0:24.16 [4]	0:37.33	
		Robbie Dolan		1400m	1400m	(0:13.93)	(0:11.31)	(0:11.95)	(0:12.70)	(0:13.39)	(0:13.17)	(0:12.00)		
2	6	SLUGWORTH	3	64.6	0:11.38	1:41.15 [2]	1:27.02 [4]	1:15.64 [4]	1:03.81 [4]	0:51.22 [4]	0:37.86 [4]	0:24.76 [2]	0:37.86	+4
		Karl Zechner		1400m	1400m	(0:14.13)	(0:11.38)	(0:11.83)	(0:12.59)	(0:13.36)	(0:13.10)	(0:12.16)		
3	7	CASTERLY ROCK	6	64.2	0:11.38	1:41.29 [3]	1:26.89 [5]	1:15.51 [5]	1:03.77 [5]	0:51.15 [6]	0:37.80 [6]	0:24.64 [5]	0:37.80	+3
		Damien Thornton		1400m	1400m	(0:14.40)	(0:11.38)	(0:11.74)	(0:12.62)	(0:13.35)	(0:13.16)	(0:11.90)		
4	1	TOREADOR	1	65.2	0:11.16	1:41.91 [4]	1:28.00 [1]	1:16.84 [1]	1:05.15 [1]	0:52.41 [1]	0:38.93 [1]	0:25.67 [1]	0:38.93	-1
		Taylor Marshall		1400m	1400m	(0:13.91)	(0:11.16)	(0:11.69)	(0:12.74)	(0:13.48)	(0:13.26)	(0:12.48)		
5	10	ELROY	4	64.4	0:11.47	1:42.16 [5]	1:27.62 [6]	1:16.15 [6]	1:04.59 [6]	0:52.14 [5]	0:38.68 [5]	0:25.47 [6]	0:38.68	+2
		Mark Du Plessis		1200m	1400m	(0:14.54)	(0:11.47)	(0:11.56)	(0:12.45)	(0:13.46)	(0:13.21)	(0:12.29)		
6	5	GRAND TORINO	7	66.7	0:11.04	1:44.29 [6]	1:30.26 [3]	1:19.22 [2]	1:07.47 [2]	0:54.75 [2]	0:41.24 [2]	0:27.89 [3]	0:41.24	+6
		Corey Sutherland		1400m	1400m	(0:14.03)	(0:11.04)	(0:11.75)	(0:12.72)	(0:13.51)	(0:13.35)	(0:12.70)		

Scratched: French Empire (#3), Holy Steps (#4), Argerich (#8), Evade The Game (#9)



[] Ranking at each section and finish:---- No data available at this sectionNo data available

SCN Saddle cloth number
DNF Did not finish
DNT Did not track





Race 1: PERRY'S SUNSHINE COAST EVENT HIRE Maiden Handicap - 1600m



22 June 2025 - 12:15

Track Rating: Soft 7, Weather: Overcast, Rail Position: +12m Entire

Secti Field	on Times	s				200m 0:12.16 (0:12.16)			Last 600m 0:37.63	
Rank	TAE	3 Horse/Jockey	Barrier	Top Speed [km/h]	Fastest Section		Margin			Distance Travelled [m]
1	2	DURBAN HARBOUR	2	65.3	0:11.31	0:12.16 [1]	1:40.61		0:37.33	
		Robbie Dolan		1400m	1400m	(0:12.16)				
2	6	SLUGWORTH	3	64.6	0:11.38	0:12.60 [2]	3L		0:37.86	+4
		Karl Zechner		1400m	1400m	(0:12.60)				
3	7	CASTERLY ROCK	6	64.2	0:11.38	0:12.74 [3]	3.8L		0:37.80	+3
		Damien Thornton		1400m	1400m	(0:12.74)				
4	1	TOREADOR	1	65.2	0:11.16	0:13.19 [4]	7.3L		0:38.93	-1
		Taylor Marshall		1400m	1400m	(0:13.19)				
5	10	ELROY	4	64.4	0:11.47	0:13.18 [5]	8.6L		0:38.68	+2
		Mark Du Plessis		1200m	1400m	(0:13.18)				
6	5	GRAND TORINO	7	66.7	0:11.04	0:15.19 [6]	20.9L		0:41.24	+6
		Corey Sutherland		1400m	1400m	(0:15.19)				

Scratched: French Empire (#3), Holy Steps (#4), Argerich (#8), Evade The Game (#9)









Sunshine CoastProfessional

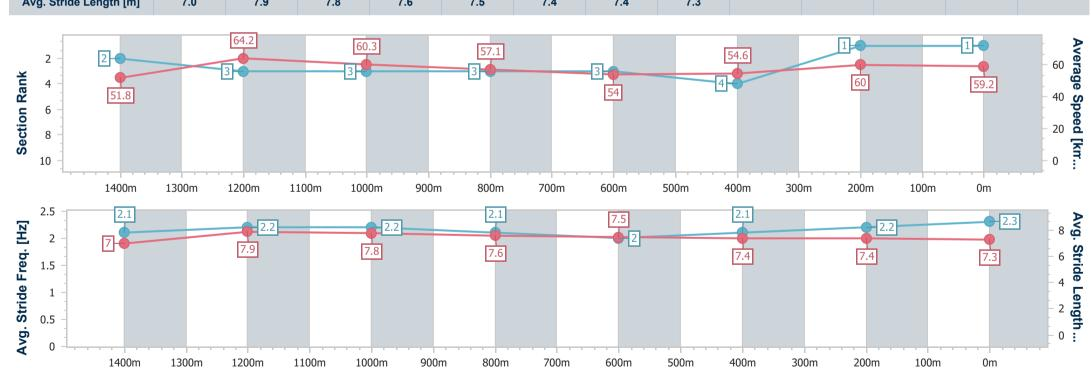
Race 1: PERRY'S SUNSHINE COAST EVENT HIRE Maiden Handicap - 1600m



22 June 2025 - 12:15

Track Rating: Soft 7, Weather: Overcast, Rail Position: +12m Entire

Section	Overall	1400m	1200m	1000m	800m	600m	400m	200m	
Section Times	1:40.61 [1] (0:13.93)	1:26.68 [2] (0:11.31)	1:15.37 [3] (0:11.95)	1:03.42 [3] (0:12.70)	0:50.72 [3] (0:13.39)	0:37.33 [3] (0:13.17)	0:24.16 [4] (0:12.00)	0:12.16 [1] (0:12.16)	
Average Speed [km/h]	51.8	64.2	60.3	57.1	54.0	54.6	60.0	59.2	
Top Speed [km/h]	64.3	65.3	63.5	58.8	54.6	56.2	61.1	61.1	
Avg. Dist. to Rail [m]	3.2	3.1	3.1	2.0	0.6	0.1	0.9	0.9	
Avg. Stride Freq. [Hz]	2.1	2.2	2.2	2.1	2.0	2.1	2.2	2.3	
Avg. Stride Length [m]	7.0	7.9	7.8	7.6	7.5	7.4	7.4	7.3	



Report Created: Sun 22 June 2025 12:35 GMT+10

[] Ranking at each section and finish

-:--- No data available at this section





Horse/Jockey Name Final Rank 2 Fastest Section Time (Section) Top Speed [km/h] (Section) Race State Slugworth 2 0:11.38 (1400m) 64.6 (1400m) Finished



Sunshine CoastProfessional

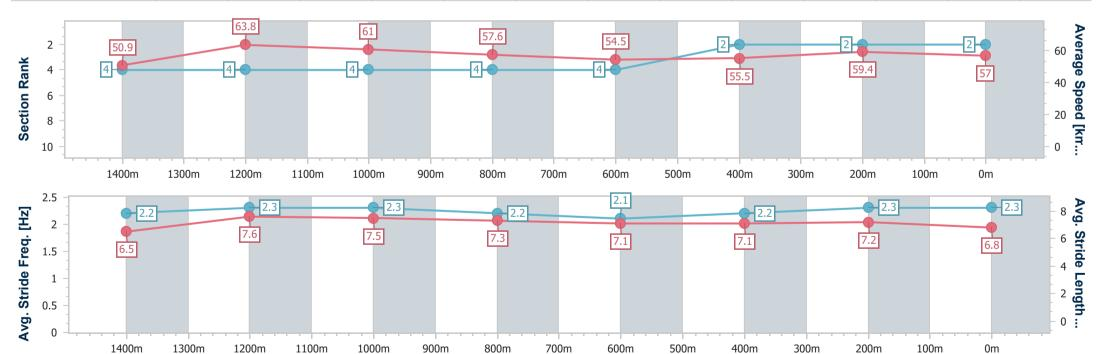
Race 1: PERRY'S SUNSHINE COAST EVENT HIRE Maiden Handicap - 1600m



22 June 2025 - 12:15

Track Rating: Soft 7, Weather: Overcast, Rail Position: +12m Entire

Section	Overall	1400m	1200m	1000m	800m	600m	400m	200m	
Section Times	1:41.15 [2] (0:14.13)	1:27.02 [4] (0:11.38)	1:15.64 [4] (0:11.83)	1:03.81 [4] (0:12.59)	0:51.22 [4] (0:13.36)	0:37.86 [4] (0:13.10)	0:24.76 [2] (0:12.16)	0:12.60 [2] (0:12.60)	
Average Speed [km/h]	50.9	63.8	61.0	57.6	54.5	55.5	59.4	57.0	
Top Speed [km/h]	63.6	64.6	63.5	58.6	56.2	57.1	60.7	59.8	
Avg. Dist. to Rail [m]	4.1	2.1	2.4	2.8	2.4	1.9	3.3	4.0	
Avg. Stride Freq. [Hz]	2.2	2.3	2.3	2.2	2.1	2.2	2.3	2.3	
Avg. Stride Length [m]	6.5	7.6	7.5	7.3	7.1	7.1	7.2	6.8	



Report Created: Sun 22 June 2025 12:35 GMT+10

[] Ranking at each section and finish

-:--- No data available at this section





Horse/Jockey Name Casterly Rock **Final Rank** 3 0:11.38 (1400m) **Fastest Section Time (Section)** Top Speed [km/h] (Section) 64.2 (1400m) Race State Finished



Sunshine CoastProfessional

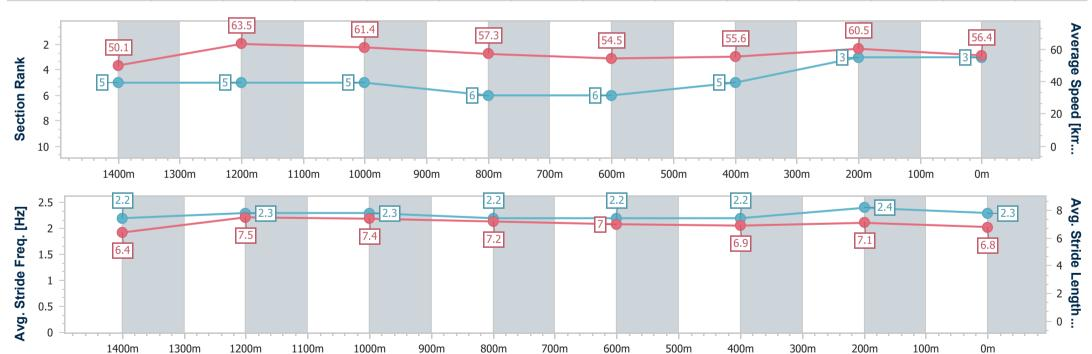
Race 1: PERRY'S SUNSHINE COAST EVENT HIRE Maiden Handicap - 1600m



22 June 2025 - 12:15

Track Rating: Soft 7, Weather: Overcast, Rail Position: +12m Entire

Section	Overall	1400m	1200m	1000m	800m	600m	400m	200m			
Section Times	1:41.29 [3] (0:14.40)	1:26.89 [5] (0:11.38)	1:15.51 [5] (0:11.74)	1:03.77 [5] (0:12.62)	0:51.15 [6] (0:13.35)	0:37.80 [6] (0:13.16)	0:24.64 [5] (0:11.90)	0:12.74 [3] (0:12.74)			
Average Speed [km/h]	50.1	63.5	61.4	57.3	54.5	55.6	60.5	56.4			
Top Speed [km/h]	64.1	64.2	63.4	58.4	56.0	58.8	61.3	59.9			
Avg. Dist. to Rail [m]	4.3	1.4	1.7	2.1	2.3	2.5	4.9	6.3			
Avg. Stride Freq. [Hz]	2.2	2.3	2.3	2.2	2.2	2.2	2.4	2.3			
Avg. Stride Length [m]	6.4	7.5	7.4	7.2	7.0	6.9	7.1	6.8			



700m

600m

500m

400m

300m

Report Created: Sun 22 June 2025 12:35 GMT+10

1300m

1200m

1100m

1000m

900m

800m

[] Ranking at each section and finish

No data available at this section -0----

1400m

NA No data available



100m

0m

Page 5/8



Horse/Jockey Name Final Rank Fastest Section Time (Section) Top Speed [km/h] (Section) Race State Toreador 4 6:11.16 (1400m) 6:5.2 (1400m) Finished



Sunshine CoastProfessional

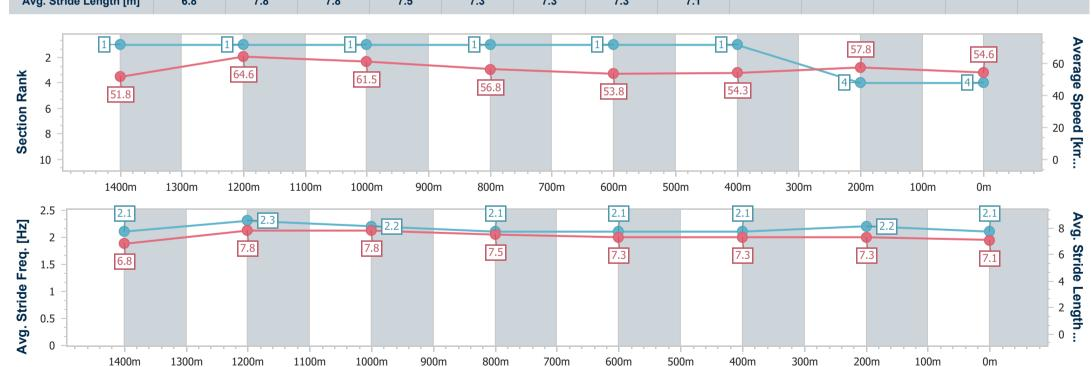
Race 1: PERRY'S SUNSHINE COAST EVENT HIRE Maiden Handicap - 1600m



22 June 2025 - 12:15

Track Rating: Soft 7, Weather: Overcast, Rail Position: +12m Entire

Section	Overall	1400m	1200m	1000m	800m	600m	400m	200m	
Section Times	1:41.91 [4] (0:13.91)	1:28.00 [1] (0:11.16)	1:16.84 [1] (0:11.69)	1:05.15 [1] (0:12.74)	0:52.41 [1] (0:13.48)	0:38.93 [1] (0:13.26)	0:25.67 [1] (0:12.48)	0:13.19 [4] (0:13.19)	
Average Speed [km/h]	51.8	64.6	61.5	56.8	53.8	54.3	57.8	54.6	
Top Speed [km/h]	64.1	65.2	63.9	59.5	54.6	55.9	58.6	57.9	
Avg. Dist. to Rail [m]	1.1	0.7	1.3	1.8	1.1	0.2	0.1	0.8	
Avg. Stride Freq. [Hz]	2.1	2.3	2.2	2.1	2.1	2.1	2.2	2.1	
Avg. Stride Length [m]	6.8	7.8	7.8	7.5	7.3	7.3	7.3	7.1	



Report Created: Sun 22 June 2025 12:35 GMT+10

[] Ranking at each section and finish

-:--- No data available at this section

NA No data available



Page 6/8



Horse/Jockey Name Elroy Final Rank 5 Fastest Section Time (Section) 0:11.47 (1400m) Top Speed [km/h] (Section) 64.4 (1200m) Race State Finished



Sunshine CoastProfessional

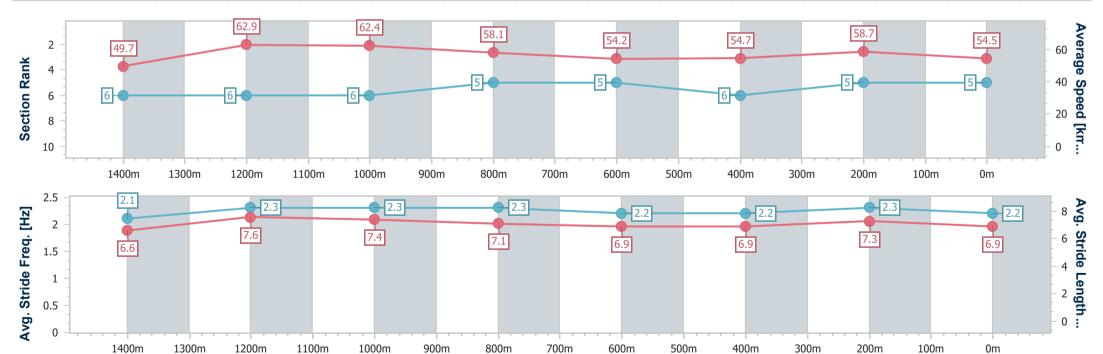
Race 1: PERRY'S SUNSHINE COAST EVENT HIRE Maiden Handicap - 1600m



22 June 2025 - 12:15

Track Rating: Soft 7, Weather: Overcast, Rail Position: +12m Entire

Section	Overall	1400m	1200m	1000m	800m	600m	400m	200m	
Section Times	1:42.16 [5] (0:14.54)	1:27.62 [6] (0:11.47)	1:16.15 [6] (0:11.56)	1:04.59 [6] (0:12.45)	0:52.14 [5] (0:13.46)	0:38.68 [5] (0:13.21)	0:25.47 [6] (0:12.29)	0:13.18 [5] (0:13.18)	
Average Speed [km/h]	49.7	62.9	62.4	58.1	54.2	54.7	58.7	54.5	
Top Speed [km/h]	62.9	63.4	64.4	59.6	55.9	56.6	59.5	58.4	
Avg. Dist. to Rail [m]	3.8	1.6	2.2	2.1	2.1	1.1	3.8	4.1	
Avg. Stride Freq. [Hz]	2.1	2.3	2.3	2.3	2.2	2.2	2.3	2.2	
Avg. Stride Length [m]	6.6	7.6	7.4	7.1	6.9	6.9	7.3	6.9	



Report Created: Sun 22 June 2025 12:35 GMT+10

[] Ranking at each section and finish

-:--- No data available at this section

NA No data available



Page 7/8



Horse/Jockey Name Grand Torino Final Rank 6 Fastest Section Time (Section) 0:11.04 (1400m) Top Speed [km/h] (Section) 66.7 (1400m) Race State Finished



Sunshine CoastProfessional

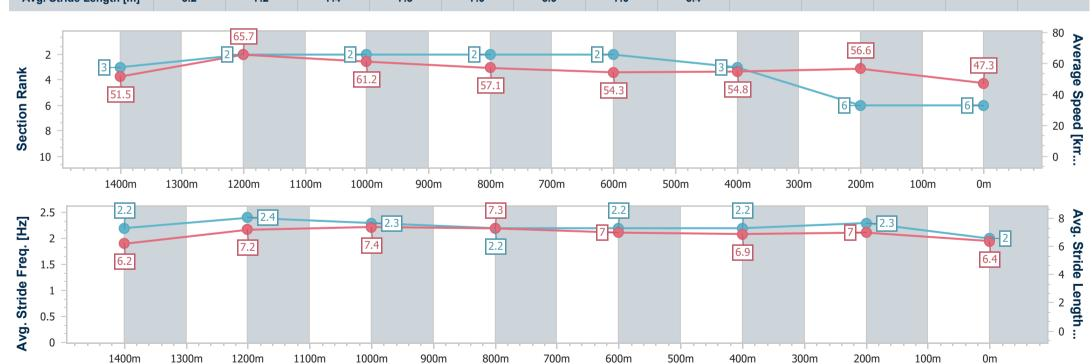
Race 1: PERRY'S SUNSHINE COAST EVENT HIRE Maiden Handicap - 1600m



22 June 2025 - 12:15

Track Rating: Soft 7, Weather: Overcast, Rail Position: +12m Entire

Section	Overall	1400m	1200m	1000m	800m	600m	400m	200m			
Section Times	1:44.29 [6] (0:14.03)	1:30.26 [3] (0:11.04)	1:19.22 [2] (0:11.75)	1:07.47 [2] (0:12.72)	0:54.75 [2] (0:13.51)	0:41.24 [2] (0:13.35)	0:27.89 [3] (0:12.70)	0:15.19 [6] (0:15.19)			
Average Speed [km/h]	51.5	65.7	61.2	57.1	54.3	54.8	56.6	47.3			
Top Speed [km/h]	66.3	66.7	64.5	58.8	55.0	56.4	57.6	54.7			
Avg. Dist. to Rail [m]	7.3	3.7	3.3	2.8	3.2	2.2	2.1	2.9			
Avg. Stride Freq. [Hz]	2.2	2.4	2.3	2.2	2.2	2.2	2.3	2.0			
Avg. Stride Length [m]	6.2	7.2	7.4	7.3	7.0	6.9	7.0	6.4			



Report Created: Sun 22 June 2025 12:35 GMT+10

[] Ranking at each section and finish

-:--.- No data available at this section

NA No data available



Page 8/8



Race 2: MCGARRY EQUINE VETERINARY SERVICES Maiden Handicap - 1200m



22 June 2025 - 12:49

Track Rating: Soft 7, Weather: Overcast, Rail Position: +12m Entire

Sectio Field 1						Overall 1:14.78 (0:13.90)	1000m 1:00.88 (0:11.58)	800m 0:49.30 (0:12.24)	600m 0:37.06 (0:12.21)	400m 0:24.85 (0:12.07)	200m 0:12.78 (0:12.78)		Last 600m 0:37.06	
Rank	TAB	Horse/Jockey	Barrier	Top Speed [km/h]	Fastest Section							Margin		Distance Travelled [m]
1	3	LUCIFER'S WAY	1	64.9	0:11.58	1:14.78 [1]	1:00.88 [1]	0:49.30 [1]	0:37.06 [1]	0:24.85 [1]	0:12.78 [1]	1:14.78	0:37.06	
		Jag Guthmann-Chester		Overall	1000m	(0:13.90)	(0:11.58)	(0:12.24)	(0:12.21)	(0:12.07)	(0:12.78)			
2	10	ATOMIC GOZEN	2	63.7	0:11.61	1:14.83 [2]	1:00.69 [4]	0:49.08 [3]	0:36.82 [3]	0:24.61 [3]	0:12.63 [3]	0.2L	0:36.82	+0
		Mark Du Plessis		Overall	1000m	(0:14.14)	(0:11.61)	(0:12.26)	(0:12.21)	(0:11.98)	(0:12.63)			
3	6	RAGING	8	64.4	0:11.63	1:14.84 [3]	1:00.85 [2]	0:49.22 [2]	0:37.00 [2]	0:24.63 [2]	0:12.70 [2]	0.3L	0:37.00	+2
		Jade Metcalfe		Overall	1000m	(0:13.99)	(0:11.63)	(0:12.22)	(0:12.37)	(0:11.93)	(0:12.70)			
4	17	PRIVATE SHOWTIME	6	64.3	0:11.64	1:15.31 [4]	1:00.99 [7]	0:49.35 [5]	0:36.96 [7]	0:24.80 [6]	0:12.91 [5]	2.8L	0:36.96	+4
		Angela Jones		1000m	1000m	(0:14.32)	(0:11.64)	(0:12.39)	(0:12.16)	(0:11.89)	(0:12.91)			
5	11	VIDEO VIXEN	3	62.6	0:11.74	1:15.56 [5]	1:01.47 [3]	0:49.73 [4]	0:37.46 [4]	0:25.23 [4]	0:13.25 [4]	4.1L	0:37.46	+5
		Emily Lang		Overall	1000m	(0:14.09)	(0:11.74)	(0:12.27)	(0:12.23)	(0:11.98)	(0:13.25)			
6	12	PHYLISS	5	64.5	0:11.73	1:15.63 [6]	1:01.37 [6]	0:49.64 [6]	0:37.36 [6]	0:25.11 [7]	0:13.16 [6]	4.4L	0:37.36	+5
		Tiffani Brooker		Overall	1000m	(0:14.26)	(0:11.73)	(0:12.28)	(0:12.25)	(0:11.95)	(0:13.16)			
7	16	KANANASKIS	7	62.7	0:11.85	1:18.06 [7]	1:03.89 [5]	0:52.04 [7]	0:39.85 [5]	0:27.58 [5]	0:14.86 [7]	18.7L	0:39.85	+9
		Dan McGillivray		1000m	1000m	(0:14.17)	(0:11.85)	(0:12.19)	(0:12.27)	(0:12.72)	(0:14.86)			

Scratched: Sans Egal (#13), Want To Be Proud (#5), She's Got Lyrics (#9), Rip Up Ruby (#15), Star Sailor (#4), Southern Draw (#7), In No Doubt (#8), Skorpios Isle (#14), Enhance (#1), Pharoah's Prophecy (#

Report Created: Sun 22 June 2025 13:04 GMT+10 (Note: Timing is based on position data)

[] Ranking at each section and finish :--.- No data available at this section

No data available

NA

SCN Saddle cloth number
DNF Did not finish
DNT Did not track





Horse/Jockey Name	Lucifer's Way
Final Rank	1
Fastest Section Time (Section)	0:11.58 (1000m)
Top Speed [km/h] (Section)	64.9 (Overall)
Race State	Finished



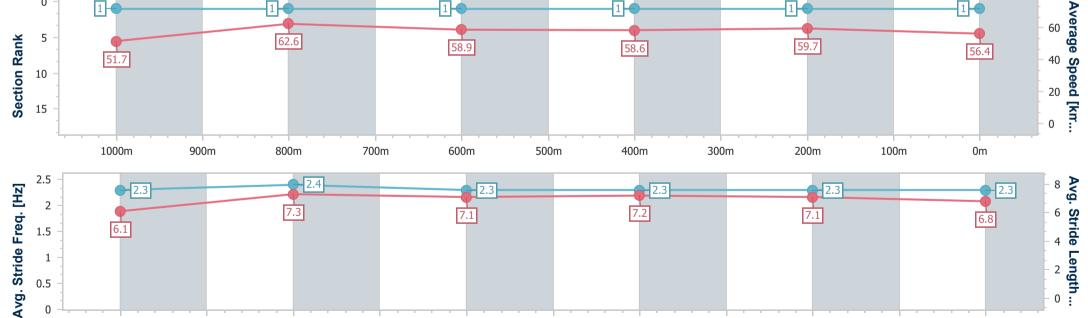
Race 2: MCGARRY EQUINE VETERINARY SERVICES Maiden Handicap - 1200m



22 June 2025 - 12:49

Track Rating: Soft 7, Weather: Overcast, Rail Position: +12m Entire

Section	Overall	1000m	800m	600m	400m	200m				
Section Times	1:14.78 [1] (0:13.90)	1:00.88 [1] (0:11.58)	0:49.30 [1] (0:12.24)	0:37.06 [1] (0:12.21)	0:24.85 [1] (0:12.07)	0:12.78 [1] (0:12.78)				
Average Speed [km/h]	51.7	62.6	58.9	58.6	59.7	56.4				
Top Speed [km/h]	64.9	64.8	60.3	59.4	60.8	59.5				
Avg. Dist. to Rail [m]	2.0	1.2	0.4	0.9	0.4	0.3				
Avg. Stride Freq. [Hz]	2.3	2.4	2.3	2.3	2.3	2.3				
Avg. Stride Length [m]	6.1	7.3	7.1	7.2	7.1	6.8				



500m

400m

300m

200m

Report Created: Sun 22 June 2025 13:04 GMT+10

900m

800m

700m

600m

[] Ranking at each section and finish

-:--- No data available at this section

1000m

NA No data available



0m

Page 2/8

100m



Horse/Jockey Name Atomic Gozen Final Rank 2 Fastest Section Time (Section) 0:11.61 (1000m) Top Speed [km/h] (Section) 63.7 (Overall) Race State Finished



Sunshine CoastProfessional

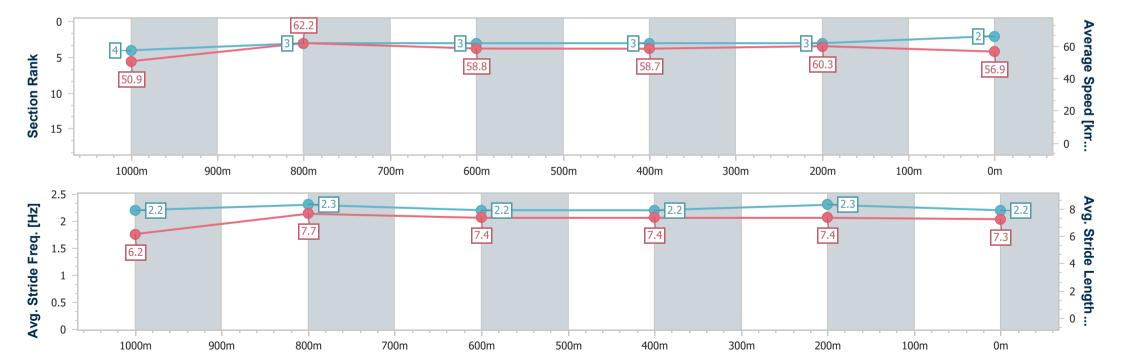
Race 2: MCGARRY EQUINE VETERINARY SERVICES Maiden Handicap - 1200m



22 June 2025 - 12:49

Track Rating: Soft 7, Weather: Overcast, Rail Position: +12m Entire

Section	Overall	1000m	800m	600m	400m	200m			
Section Times	1:14.83 [2] (0:14.14)	1:00.69 [4] (0:11.61)	0:49.08 [3] (0:12.26)	0:36.82 [3] (0:12.21)	0:24.61 [3] (0:11.98)	0:12.63 [3] (0:12.63)			
Average Speed [km/h]	50.9	62.2	58.8	58.7	60.3	56.9			
Top Speed [km/h]	63.7	63.7	60.8	59.9	60.8	59.6			
Avg. Dist. to Rail [m]	2.3	1.6	0.5	0.9	1.1	1.2			
Avg. Stride Freq. [Hz]	2.2	2.3	2.2	2.2	2.3	2.2			
Avg. Stride Length [m]	6.2	7.7	7.4	7.4	7.4	7.3			



Report Created: Sun 22 June 2025 13:04 GMT+10

[] Ranking at each section and finish

-:--- No data available at this section

NA No data available



Page 3/8



Horse/Jockey Name Raging Final Rank 3 Fastest Section Time (Section) 0:11.63 (1000m) Top Speed [km/h] (Section) 64.4 (Overall) Race State Finished



Sunshine CoastProfessional

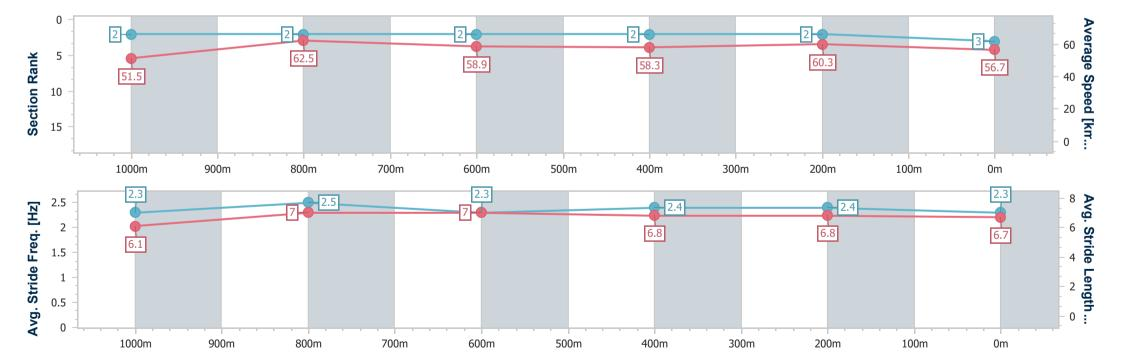
Race 2: MCGARRY EQUINE VETERINARY SERVICES Maiden Handicap - 1200m



22 June 2025 - 12:49

Track Rating: Soft 7, Weather: Overcast, Rail Position: +12m Entire

Section	Overall	1000m	800m	600m	400m	200m			
Section Times	1:14.84 [3] (0:13.99)	1:00.85 [2] (0:11.63)	0:49.22 [2] (0:12.22)	0:37.00 [2] (0:12.37)	0:24.63 [2] (0:11.93)	0:12.70 [2] (0:12.70)			
Average Speed [km/h]	51.5	62.5	58.9	58.3	60.3	56.7			
Top Speed [km/h]	64.4	64.4	60.1	59.4	61.3	59.1			
Avg. Dist. to Rail [m]	6.4	3.3	0.6	0.3	1.5	1.7			
Avg. Stride Freq. [Hz]	2.3	2.5	2.3	2.4	2.4	2.3			
Avg. Stride Length [m]	6.1	7.0	7.0	6.8	6.8	6.7			



Report Created: Sun 22 June 2025 13:04 GMT+10

[] Ranking at each section and finish

-:--- No data available at this section





Horse/Jockey Name Private Showtime Final Rank 4 Fastest Section Time (Section) 0:11.64 (1000m) Top Speed [km/h] (Section) 64.3 (1000m) Race State Finished



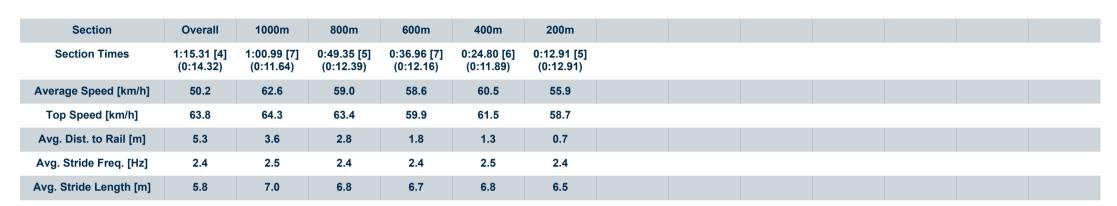
Sunshine CoastProfessional

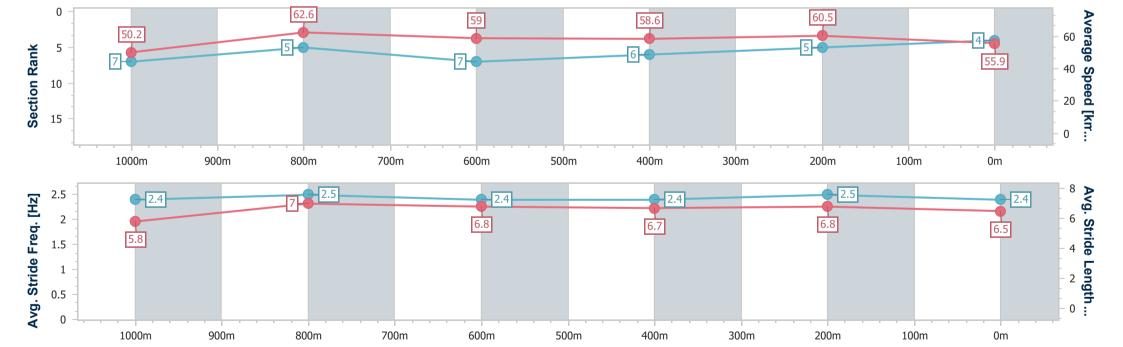
Race 2: MCGARRY EQUINE VETERINARY SERVICES Maiden Handicap - 1200m



22 June 2025 - 12:49

Track Rating: Soft 7, Weather: Overcast, Rail Position: +12m Entire





Report Created: Sun 22 June 2025 13:04 GMT+10

[] Ranking at each section and finish

-:--- No data available at this section





Horse/Jockey Name	Video Vixen
Final Rank	5
Fastest Section Time (Section)	0:11.74 (1000m)
Top Speed [km/h] (Section)	62.6 (Overall)
Race State	Finished

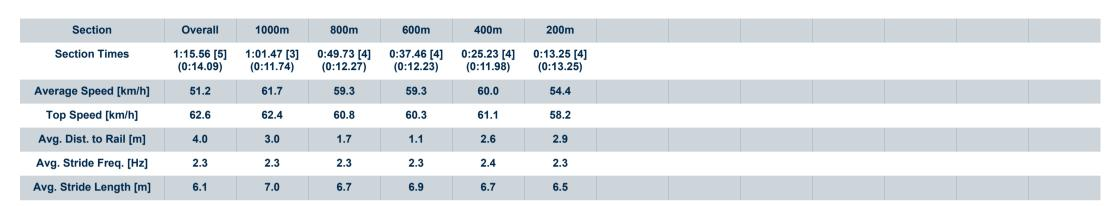


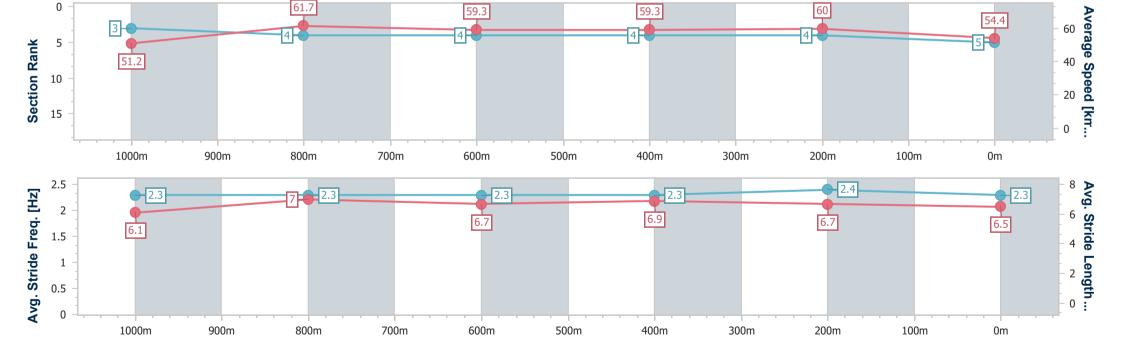
Race 2: MCGARRY EQUINE VETERINARY SERVICES Maiden Handicap - 1200m



22 June 2025 - 12:49

Track Rating: Soft 7, Weather: Overcast, Rail Position: +12m Entire





Report Created: Sun 22 June 2025 13:04 GMT+10

[] Ranking at each section and finish

-:--- No data available at this section

NA No data available



Page 6/8



Horse/Jockey Name Phyliss Final Rank 6 Fastest Section Time (Section) 0:11.73 (1000m) Top Speed [km/h] (Section) 64.5 (Overall) Race State Finished



Sunshine CoastProfessional

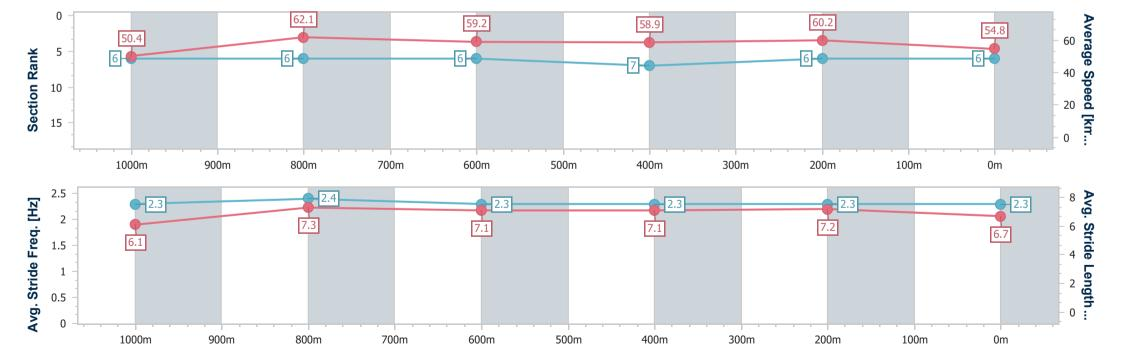
Race 2: MCGARRY EQUINE VETERINARY SERVICES Maiden Handicap - 1200m



22 June 2025 - 12:49

Track Rating: Soft 7, Weather: Overcast, Rail Position: +12m Entire

Section	Overall	1000m	800m	600m	400m	200m
Section Times	1:15.63 [6] (0:14.26)	1:01.37 [6] (0:11.73)	0:49.64 [6] (0:12.28)	0:37.36 [6] (0:12.25)	0:25.11 [7] (0:11.95)	0:13.16 [6] (0:13.16)
Average Speed [km/h]	50.4	62.1	59.2	58.9	60.2	54.8
Top Speed [km/h]	64.5	64.4	61.6	59.8	61.1	58.5
Avg. Dist. to Rail [m]	3.9	2.7	1.9	0.6	1.1	1.4
Avg. Stride Freq. [Hz]	2.3	2.4	2.3	2.3	2.3	2.3
Avg. Stride Length [m]	6.1	7.3	7.1	7.1	7.2	6.7



Report Created: Sun 22 June 2025 13:04 GMT+10

[] Ranking at each section and finish

-:--- No data available at this section

NA No data available



Page 7/8



Horse/Jockey Name	Kananaskis
Final Rank	7
Fastest Section Time (Section)	0:11.85 (1000m)
Top Speed [km/h] (Section)	62.7 (1000m)
Race State	Finished



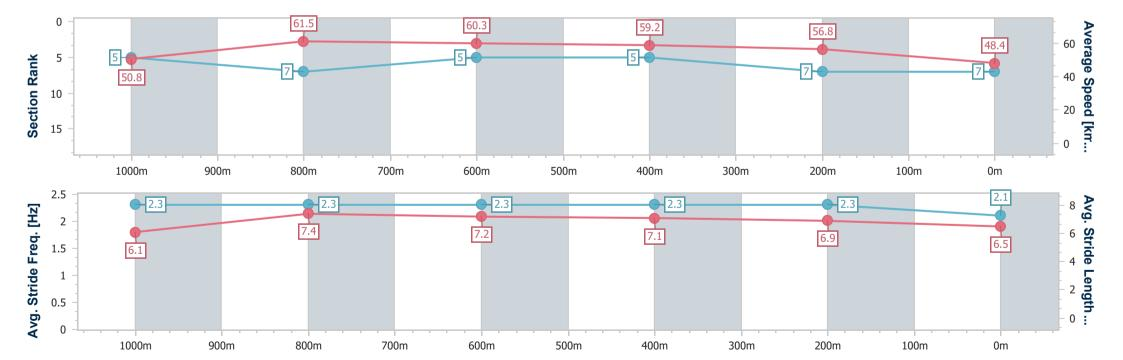
Race 2: MCGARRY EQUINE VETERINARY SERVICES Maiden Handicap - 1200m



22 June 2025 - 12:49

Track Rating: Soft 7, Weather: Overcast, Rail Position: +12m Entire

Section	Overall	1000m	800m	600m	400m	200m
Section Times	1:18.06 [7] (0:14.17)	1:03.89 [5] (0:11.85)	0:52.04 [7] (0:12.19)	0:39.85 [5] (0:12.27)	0:27.58 [5] (0:12.72)	0:14.86 [7] (0:14.86)
Average Speed [km/h	n] 50.8	61.5	60.3	59.2	56.8	48.4
Top Speed [km/h]	61.7	62.7	61.8	60.5	58.4	53.7
Avg. Dist. to Rail [m]	5.6	4.4	3.4	2.0	2.7	2.9
Avg. Stride Freq. [Hz	2.3	2.3	2.3	2.3	2.3	2.1
Avg. Stride Length [n	n] 6.1	7.4	7.2	7.1	6.9	6.5



Report Created: Sun 22 June 2025 13:04 GMT+10

[] Ranking at each section and finish

-:--- No data available at this section

NA No data available



Page 8/8



Race 3: CIVIL SCAPES QTIS Two-Years-Old Maiden Handicap - 1200m



22 June 2025 - 13:25

Track Rating: Soft 7, Weather: Overcast, Rail Position: +12m Entire

Section Field		5				Overall 1:14.30 (0:13.76)	1000m 1:00.54 (0:11.44)	800m 0:49.10 (0:12.58)	600m 0:36.52 (0:12.59)	400m 0:23.93 (0:11.63)	200m 0:12.30 (0:12.30)		Last 600m 0:36.52	
Rank	TAB	Horse/Jockey	Barrier	Top Speed [km/h]	Fastest Section							Margin		Distance Travelled [m]
1	11	SUMMATION	1	65.1	0:11.51	1:14.30 [1]	1:00.28 [4]	0:48.77 [3]	0:36.20 [3]	0:23.57 [4]	0:12.04 [3]	1:14.30	0:36.20	
		Justin Huxtable		1000m	1000m	(0:14.02)	(0:11.51)	(0:12.57)	(0:12.63)	(0:11.53)	(0:12.04)			
2	1	ENFORCEABLE	8	66.6	0:11.44	1:14.34 [2]	1:00.58 [1]	0:49.14 [1]	0:36.56 [1]	0:23.97 [1]	0:12.34 [1]	0.2L	0:36.56	+2
		Kyle Wilson-Taylor		1000m	1000m	(0:13.76)	(0:11.44)	(0:12.58)	(0:12.59)	(0:11.63)	(0:12.34)			
3	10	LA POTENZA	6	66.5	0:11.46	1:14.39 [3]	1:00.58 [2]	0:49.12 [2]	0:36.48 [2]	0:23.96 [2]	0:12.31 [2]	0.4L	0:36.48	+2
		Cobi Vitler		1000m	1000m	(0:13.81)	(0:11.46)	(0:12.64)	(0:12.52)	(0:11.65)	(0:12.31)			
4	8	ALPHA SOFIE	7	64.1	0:11.48	1:14.81 [4]	1:00.27 [8]	0:48.79 [8]	0:36.27 [7]	0:23.71 [8]	0:12.16 [6]	2.7L	0:36.27	-1
		Robbie Dolan		1000m	1000m	(0:14.54)	(0:11.48)	(0:12.52)	(0:12.56)	(0:11.55)	(0:12.16)			
5	5	WANNABE BRUTAL	4	64.6	0:11.52	1:14.96 [5]	1:00.69 [6]	0:49.17 [6]	0:36.59 [5]	0:24.04 [6]	0:12.51 [4]	3.5L	0:36.59	+1
		Damien Thornton		1000m	1000m	(0:14.27)	(0:11.52)	(0:12.58)	(0:12.55)	(0:11.53)	(0:12.51)			
6	17	MINI POWER	2	64.3	0:11.61	1:15.26 [6]	1:01.17 [5]	0:49.56 [5]	0:36.88 [6]	0:24.42 [5]	0:12.75 [5]	5.3L	0:36.88	+3
		Georgina Cartwright		1000m	1000m	(0:14.09)	(0:11.61)	(0:12.68)	(0:12.46)	(0:11.67)	(0:12.75)			
7	2	WEEKEND SPIRIT	5	64.0	0:11.63	1:15.44 [7]	1:01.15 [7]	0:49.52 [7]	0:36.88 [8]	0:24.51 [7]	0:12.69 [7]	6.3L	0:36.88	+2
		Jake Bayliss		1000m	1000m	(0:14.29)	(0:11.63)	(0:12.64)	(0:12.37)	(0:11.82)	(0:12.69)			
8	6	CALL TO COURAGE	3	64.9	0:11.70	1:17.32 [8]	1:03.41 [3]	0:51.71 [4]	0:39.08 [4]	0:26.62 [3]	0:14.34 [8]	17.3L	0:39.08	+2
		Angela Jones		Overall	1000m	(0:13.91)	(0:11.70)	(0:12.63)	(0:12.46)	(0:12.28)	(0:14.34)			

Scratched: Sudden Strike (#16), Atlantic Coast (#14), Turbo Torque (#13), Cool Moon (#3), Nordic Invader (#4), Toi Toi (#7), Elusive Domina (#9), Gozo (#12), Hit The Switch (#15)

Report Created: Sun 22 June 2025 13:49 GMT+10 (Note: Timing is based on position data)

[] Ranking at each section and finish .:-..- No data available at this section

NA

No data available at this section.

No data available

SCN Saddle cloth number
DNF Did not finish
DNT Did not track





Horse/Jockey Name	Summation
Final Rank	1
Fastest Section Time (Section)	0:11.51 (1000m)
Top Speed [km/h] (Section)	65.1 (1000m)
Race State	Finished



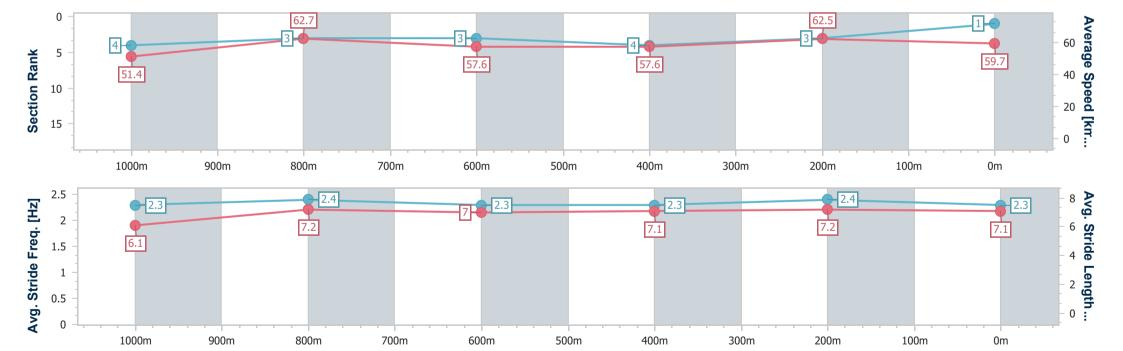
Race 3: CIVIL SCAPES QTIS Two-Years-Old Maiden Handicap - 1200m



22 June 2025 - 13:25

Track Rating: Soft 7, Weather: Overcast, Rail Position: +12m Entire

Section	Overall	1000m	800m	600m	400m	200m			
Section Times	1:14.30 [1] (0:14.02)	1:00.28 [4] (0:11.51)	0:48.77 [3] (0:12.57)	0:36.20 [3] (0:12.63)	0:23.57 [4] (0:11.53)	0:12.04 [3] (0:12.04)			
Average Speed [km/h]	51.4	62.7	57.6	57.6	62.5	59.7			
Top Speed [km/h]	64.5	65.1	58.7	60.8	63.0	62.2			
Avg. Dist. to Rail [m]	2.1	1.8	1.1	1.4	1.4	2.1			
Avg. Stride Freq. [Hz]	2.3	2.4	2.3	2.3	2.4	2.3			
Avg. Stride Length [m]	6.1	7.2	7.0	7.1	7.2	7.1			



Report Created: Sun 22 June 2025 13:49 GMT+10

[] Ranking at each section and finish

-:--- No data available at this section





Horse/Jockey Name Enforceable Final Rank 2 Fastest Section Time (Section) 0:11.44 (1000m) Top Speed [km/h] (Section) 66.6 (1000m) Race State Finished



Sunshine CoastProfessional

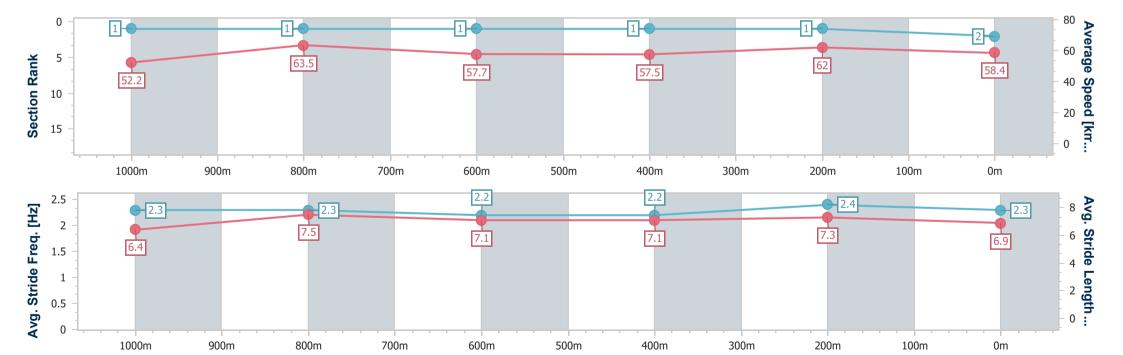
Race 3: CIVIL SCAPES QTIS Two-Years-Old Maiden Handicap - 1200m



22 June 2025 - 13:25

Track Rating: Soft 7, Weather: Overcast, Rail Position: +12m Entire

Section	Overall	1000m	800m	600m	400m	200m
Section Times	1:14.34 [2] (0:13.76)	1:00.58 [1] (0:11.44)	0:49.14 [1] (0:12.58)	0:36.56 [1] (0:12.59)	0:23.97 [1] (0:11.63)	0:12.34 [1] (0:12.34)
Average Speed [km/h]	52.2	63.5	57.7	57.5	62.0	58.4
Top Speed [km/h]	65.5	66.6	59.1	60.6	62.2	62.2
Avg. Dist. to Rail [m]	4.8	1.9	1.7	1.2	0.5	0.3
Avg. Stride Freq. [Hz]	2.3	2.3	2.2	2.2	2.4	2.3
Avg. Stride Length [m]	6.4	7.5	7.1	7.1	7.3	6.9



Report Created: Sun 22 June 2025 13:49 GMT+10

[] Ranking at each section and finish

-:--- No data available at this section





Horse/Jockey Name La Potenza Final Rank 3 Fastest Section Time (Section) Top Speed [km/h] (Section) Race State La Potenza 0:11.46 (1000m) Finished



Sunshine CoastProfessional

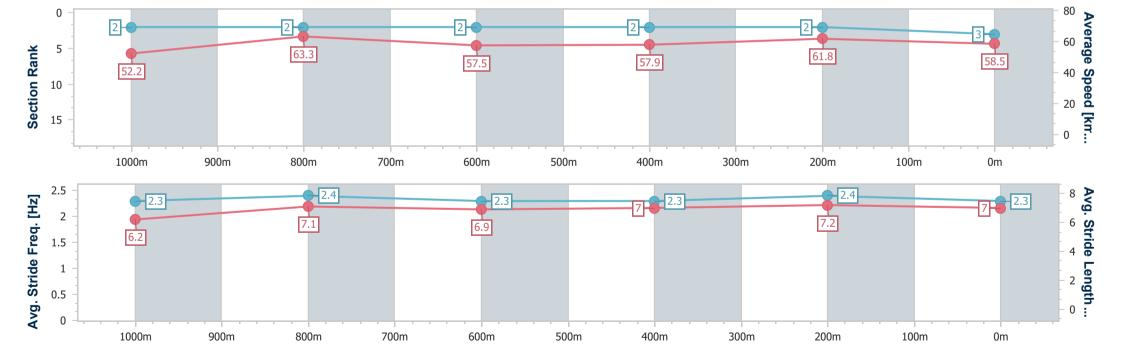
Race 3: CIVIL SCAPES QTIS Two-Years-Old Maiden Handicap - 1200m



22 June 2025 - 13:25

Track Rating: Soft 7, Weather: Overcast, Rail Position: +12m Entire

Section	Overall	1000m	800m	600m	400m	200m
Section Times	1:14.39 [3] (0:13.81)	1:00.58 [2] (0:11.46)	0:49.12 [2] (0:12.64)	0:36.48 [2] (0:12.52)	0:23.96 [2] (0:11.65)	0:12.31 [2] (0:12.31)
Average Speed [km/h]	52.2	63.3	57.5	57.9	61.8	58.5
Top Speed [km/h]	65.8	66.5	59.0	60.7	62.6	61.3
Avg. Dist. to Rail [m]	5.8	3.0	1.9	1.4	1.4	2.1
Avg. Stride Freq. [Hz]	2.3	2.4	2.3	2.3	2.4	2.3
Avg. Stride Length [m]	6.2	7.1	6.9	7.0	7.2	7.0



Report Created: Sun 22 June 2025 13:49 GMT+10

[] Ranking at each section and finish

-:--- No data available at this section





Horse/Jockey Name	Alpha Sofie
Final Rank	4
Fastest Section Time (Section)	0:11.48 (1000m)
Top Speed [km/h] (Section)	64.1 (1000m)
Race State	Finished



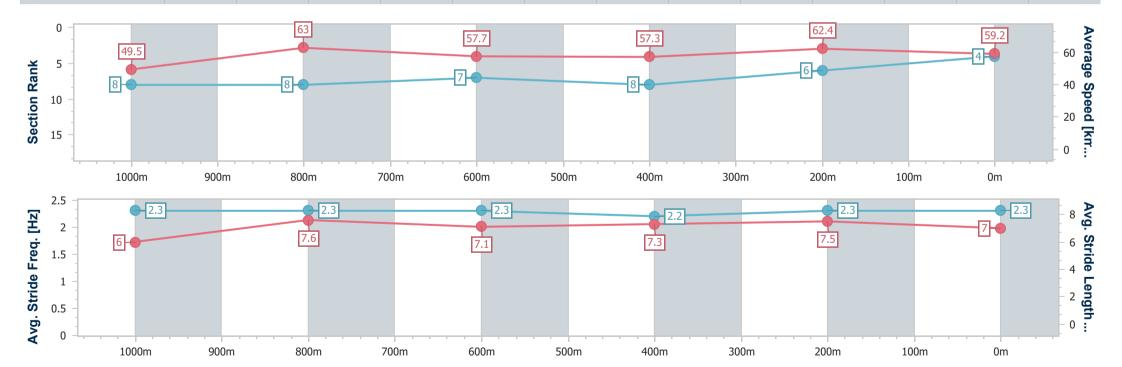
Race 3: CIVIL SCAPES QTIS Two-Years-Old Maiden Handicap - 1200m



22 June 2025 - 13:25

Track Rating: Soft 7, Weather: Overcast, Rail Position: +12m Entire

Section	Overall	1000m	800m	600m	400m	200m
Section Times	1:14.81 [4] (0:14.54)	1:00.27 [8] (0:11.48)	0:48.79 [8] (0:12.52)	0:36.27 [7] (0:12.56)	0:23.71 [8] (0:11.55)	0:12.16 [6] (0:12.16)
Average Speed [km/h]	49.5	63.0	57.7	57.3	62.4	59.2
Top Speed [km/h]	63.2	64.1	59.9	60.5	63.4	61.4
Avg. Dist. to Rail [m]	6.7	1.7	0.5	0.5	2.5	4.0
Avg. Stride Freq. [Hz]	2.3	2.3	2.3	2.2	2.3	2.3
Avg. Stride Length [m]	6.0	7.6	7.1	7.3	7.5	7.0



Report Created: Sun 22 June 2025 13:49 GMT+10

[] Ranking at each section and finish

-:--- No data available at this section

NA No data available



Page 5/9



Horse/Jockey Name Final Rank 5 Fastest Section Time (Section) Top Speed [km/h] (Section) Race State Wannabe Brutal 5 64.6 (1000m) Finished



Sunshine CoastProfessional

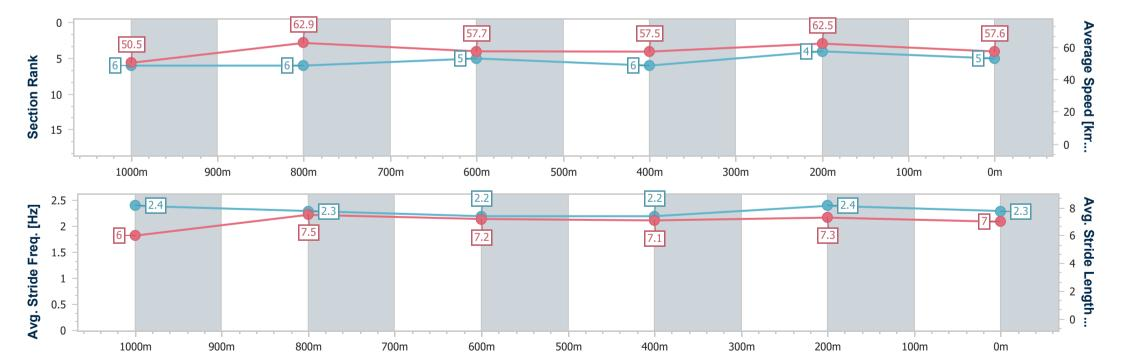
Race 3: CIVIL SCAPES QTIS Two-Years-Old Maiden Handicap - 1200m



22 June 2025 - 13:25

Track Rating: Soft 7, Weather: Overcast, Rail Position: +12m Entire

Section	Overall	1000m	800m	600m	400m	200m				
Section Times	1:14.96 [5] (0:14.27)	1:00.69 [6] (0:11.52)	0:49.17 [6] (0:12.58)	0:36.59 [5] (0:12.55)	0:24.04 [6] (0:11.53)	0:12.51 [4] (0:12.51)				
Average Speed [km/h]	50.5	62.9	57.7	57.5	62.5	57.6				
Top Speed [km/h]	63.2	64.6	59.3	60.4	63.8	60.6				
Avg. Dist. to Rail [m]	4.7	2.0	1.4	0.6	1.2	1.3				
Avg. Stride Freq. [Hz]	2.4	2.3	2.2	2.2	2.4	2.3				
Avg. Stride Length [m]	6.0	7.5	7.2	7.1	7.3	7.0				



Report Created: Sun 22 June 2025 13:49 GMT+10

[] Ranking at each section and finish

-:--- No data available at this section

NA No data available



Page 6/9



Horse/Jockey Name	Mini Power
Final Rank	6
Fastest Section Time (Section)	0:11.61 (1000m)
Top Speed [km/h] (Section)	64.3 (1000m)
Race State	Finished



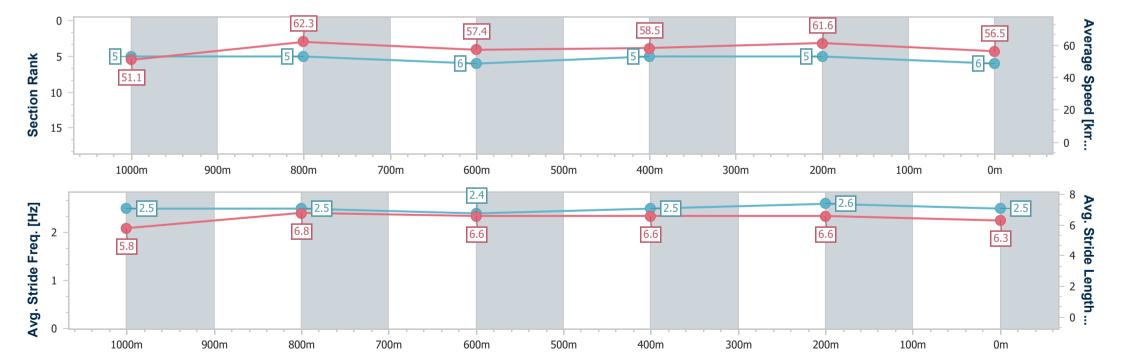
Race 3: CIVIL SCAPES QTIS Two-Years-Old Maiden Handicap - 1200m



22 June 2025 - 13:25

Track Rating: Soft 7, Weather: Overcast, Rail Position: +12m Entire

Section	Overall	1000m	800m	600m	400m	200m
Section Times	1:15.26 [6] (0:14.09)	1:01.17 [5] (0:11.61)	0:49.56 [5] (0:12.68)	0:36.88 [6] (0:12.46)	0:24.42 [5] (0:11.67)	0:12.75 [5] (0:12.75)
Average Speed [km.	/h] 51.1	62.3	57.4	58.5	61.6	56.5
Top Speed [km/h]	64.1	64.3	58.4	61.6	63.5	59.9
Avg. Dist. to Rail [n	n] 3.0	2.4	2.0	1.8	2.9	3.1
Avg. Stride Freq. [H	[z] 2.5	2.5	2.4	2.5	2.6	2.5
Avg. Stride Length [[m] 5.8	6.8	6.6	6.6	6.6	6.3



Report Created: Sun 22 June 2025 13:49 GMT+10

[] Ranking at each section and finish

-:--- No data available at this section

NA No data available



Page 7/9



Horse/Jockey Name	Weekend Spirit
Final Rank	7
Fastest Section Time (Section)	0:11.63 (1000m)
Top Speed [km/h] (Section)	64.0 (1000m)
Race State	Finished



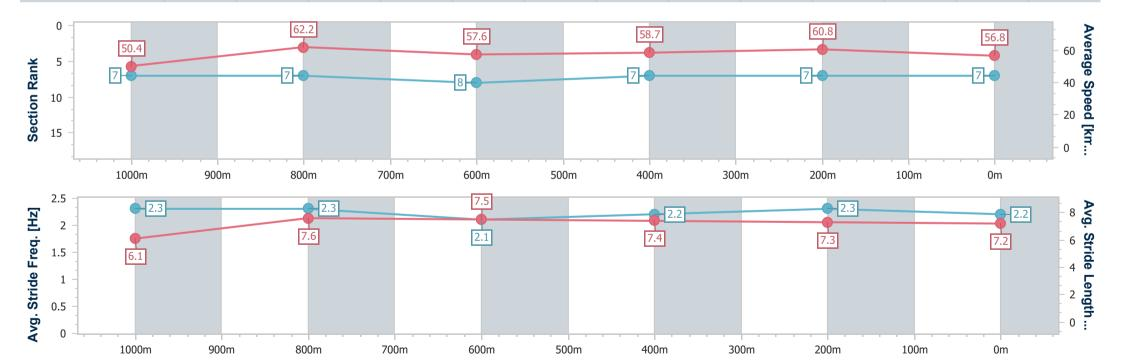
Race 3: CIVIL SCAPES QTIS Two-Years-Old Maiden Handicap - 1200m



22 June 2025 - 13:25

Track Rating: Soft 7, Weather: Overcast, Rail Position: +12m Entire

Section	Overall	1000m	800m	600m	400m	200m
Section Times	1:15.44 [7] (0:14.29)	1:01.15 [7] (0:11.63)	0:49.52 [7] (0:12.64)	0:36.88 [8] (0:12.37)	0:24.51 [7] (0:11.82)	0:12.69 [7] (0:12.69)
Average Speed [km/h]	50.4	62.2	57.6	58.7	60.8	56.8
Top Speed [km/h]	63.4	64.0	58.2	59.8	61.6	59.7
Avg. Dist. to Rail [m]	5.1	2.8	1.4	1.6	3.0	3.9
Avg. Stride Freq. [Hz]	2.3	2.3	2.1	2.2	2.3	2.2
Avg. Stride Length [m]	6.1	7.6	7.5	7.4	7.3	7.2



Report Created: Sun 22 June 2025 13:49 GMT+10

[] Ranking at each section and finish

-:--- No data available at this section





Horse/Jockey Name	Call To Courage
Final Rank	8
Fastest Section Time (Section)	0:11.70 (1000m)
Top Speed [km/h] (Section)	64.9 (Overall)
Race State	Finished



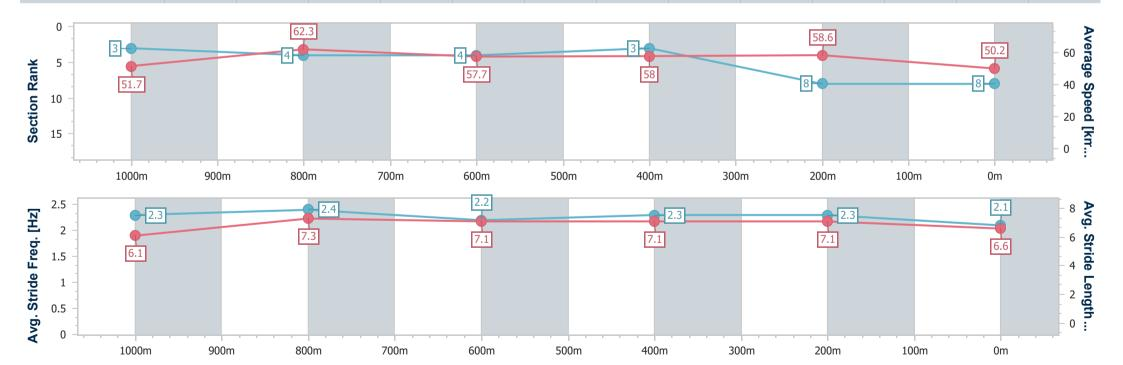
Race 3: CIVIL SCAPES QTIS Two-Years-Old Maiden Handicap - 1200m



22 June 2025 - 13:25

Track Rating: Soft 7, Weather: Overcast, Rail Position: +12m Entire

Section	Overall	1000m	800m	600m	400m	200m
Section Times	1:17.32 [8] (0:13.91)	1:03.41 [3] (0:11.70)	0:51.71 [4] (0:12.63)	0:39.08 [4] (0:12.46)	0:26.62 [3] (0:12.28)	0:14.34 [8] (0:14.34)
Average Speed [km/h]	51.7	62.3	57.7	58.0	58.6	50.2
Top Speed [km/h]	64.9	64.7	58.9	59.6	60.4	55.2
Avg. Dist. to Rail [m]	4.6	4.1	1.6	0.8	2.0	1.2
Avg. Stride Freq. [Hz]	2.3	2.4	2.2	2.3	2.3	2.1
Avg. Stride Length [m]	6.1	7.3	7.1	7.1	7.1	6.6



Report Created: Sun 22 June 2025 13:49 GMT+10

[] Ranking at each section and finish

-:--- No data available at this section

NA No data available



Page 9/9



Race 4: RUMBA BEACH RESORT BM65 Handicap - 1000m



22 June 2025 - 14:00

Track Rating: Soft 7, Weather: Overcast, Rail Position: +12m Entire

Section Field		5				Overall 0:59.81 (0:13.30)	800m 0:46.51 (0:11.06)	600m 0:35.45 (0:11.45)	400m 0:24.00 (0:11.69)	200m 0:12.31 (0:12.31)		Last 600m 0:35.45	
Rank	TAB	B Horse/Jockey	Barrier	Top Speed [km/h]	Fastest Section						Margin		Distance Travelled [m]
1	2	BONDED AFFAIR	8	67.9	0:11.07	0:59.81 [1]	0:45.90 [9]	0:34.83 [8]	0:23.49 [8]	0:12.19 [3]	0:59.81	0:34.83	
		Jag Guthmann-Chester		800m	800m	(0:13.91)	(0:11.07)	(0:11.34)	(0:11.30)	(0:12.19)			
2	10	FLYING SHELLY	6	67.3	0:11.07	1:00.29 [2]	0:46.34 [10]	0:35.27 [10]	0:23.94 [9]	0:12.35 [8]	2.8L	0:35.27	-3
		Mark Du Plessis		800m	800m	(0:13.95)	(0:11.07)	(0:11.33)	(0:11.59)	(0:12.35)			
3	12	KERNEL BOOM	5	67.3	0:11.19	1:00.60 [3]	0:46.99 [3]	0:35.80 [5]	0:24.44 [5]	0:12.93 [4]	4.6L	0:35.80	-3
		Emily Lang		Overall	800m	(0:13.61)	(0:11.19)	(0:11.36)	(0:11.51)	(0:12.93)			
4	5	AIR WE GO	4	68.9	0:11.06	1:00.64 [4]	0:47.34 [1]	0:36.28 [1]	0:24.83 [1]	0:13.14 [1]	4.8L	0:36.28	-5
		Kyle Wilson-Taylor		Overall	800m	(0:13.30)	(0:11.06)	(0:11.45)	(0:11.69)	(0:13.14)			
5	3	BOARD MEMBER	1	68.3	0:11.18	1:00.73 [5]	0:47.31 [2]	0:36.13 [2]	0:24.83 [2]	0:13.16 [2]	5.2L	0:36.13	-3
		Damien Thornton		Overall	800m	(0:13.42)	(0:11.18)	(0:11.30)	(0:11.67)	(0:13.16)			
6	6	BELISTIC MAN	2	67.6	0:11.04	1:00.88 [6]	0:47.18 [5]	0:36.14 [3]	0:24.79 [3]	0:13.16 [5]	6L	0:36.14	-5
		Tiffani Brooker		800m	800m	(0:13.70)	(0:11.04)	(0:11.35)	(0:11.63)	(0:13.16)			
7	13	LOKEN	3	67.7	0:11.12	1:00.90 [7]	0:47.10 [7]	0:35.98 [7]	0:24.76 [4]	0:13.15 [6]	6.1L	0:35.98	-4
		Robbie Dolan		800m	800m	(0:13.80)	(0:11.12)	(0:11.22)	(0:11.61)	(0:13.15)			
8	11	ABSINTHE CAT	10	67.0	0:11.09	1:01.01 [8]	0:47.20 [8]	0:36.11 [6]	0:24.84 [6]	0:13.09 [7]	6.6L	0:36.11	-1
		Corey Sutherland		800m	800m	(0:13.81)	(0:11.09)	(0:11.27)	(0:11.75)	(0:13.09)			
9	7	CITY CHICK	9	66.6	0:11.25	1:01.25 [9]	0:47.50 [6]	0:36.25 [9]	0:24.79 [10]	0:13.08 [10]	7.9L	0:36.25	+0
		Montana Philpot		Overall	800m	(0:13.75)	(0:11.25)	(0:11.46)	(0:11.71)	(0:13.08)			
10	4	RUBY CHICKS	7	68.1	0:11.10	1:01.29 [10]	0:47.64 [4]	0:36.54 [4]	0:25.07 [7]	0:13.31 [9]	8.1L	0:36.54	+1
		Justin Huxtable		800m	800m	(0:13.65)	(0:11.10)	(0:11.47)	(0:11.76)	(0:13.31)			

Scratched: Apollo Ten (#8), Perfect Mission (#1), Joy A Plenty (#9)

Report Created: Sun 22 June 2025 14:38 GMT+10 (Note: Timing is based on position data)

[] Ranking at each section and finish .:-..- No data available at this section

No data available

NA

SCN Saddle cloth number

DNF Did not finishDNT Did not track





Horse/Jockey Name Final Rank Fastest Section Time (Section) Top Speed [km/h] (Section) Race State Bonded Affair 1 67.9 (800m) Finished



Sunshine CoastProfessional

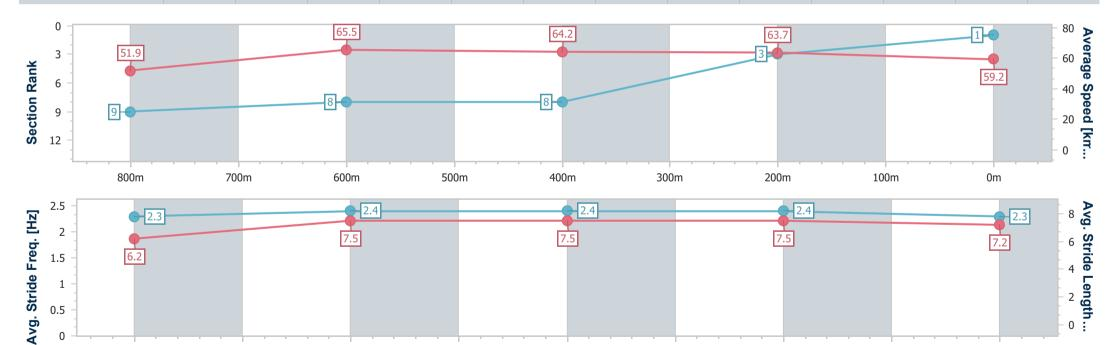
Race 4: RUMBA BEACH RESORT BM65 Handicap - 1000m



22 June 2025 - 14:00

Track Rating: Soft 7, Weather: Overcast, Rail Position: +12m Entire

Section	Overall	800m	600m	400m	200n
Section Times	0:59.81 [1] (0:13.91)	0:45.90 [9] (0:11.07)	0:34.83 [8] (0:11.34)	0:23.49 [8] (0:11.30)	0:12.19 [3] (0:12.19)
Average Speed [km/h]	51.9	65.5	64.2	63.7	59.2
Top Speed [km/h]	65.3	67.9	65.2	64.5	61.4
Avg. Dist. to Rail [m]	7.0	2.5	1.6	2.0	1.9
Avg. Stride Freq. [Hz]	2.3	2.4	2.4	2.4	2.3
Avg. Stride Length [m]	6.2	7.5	7.5	7.5	7.2



400m

300m

200m

Report Created: Sun 22 June 2025 14:38 GMT+10

700m

600m

500m

[] Ranking at each section and finish

-:--- No data available at this section

800m

NA No data available



0m

Page 2/11

100m



Horse/Jockey Name Flying Shelly Final Rank 2 Fastest Section Time (Section) 0:11.07 (800m) Top Speed [km/h] (Section) 67.3 (800m) Race State Finished



Sunshine CoastProfessional

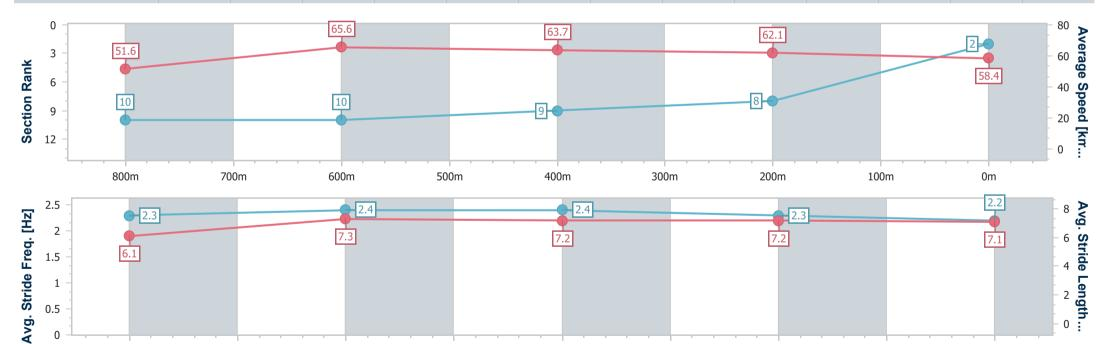
Race 4: RUMBA BEACH RESORT BM65 Handicap - 1000m



22 June 2025 - 14:00

Track Rating: Soft 7, Weather: Overcast, Rail Position: +12m Entire

Section	Overall	800m	600m	400m	200m
Section Times	1:00.29 [2] (0:13.95)	0:46.34 [10] (0:11.07)	0:35.27 [10] (0:11.33)	0:23.94 [9] (0:11.59)	0:12.35 [8] (0:12.35)
Average Speed [km/h]	51.6	65.6	63.7	62.1	58.4
Top Speed [km/h]	66.7	67.3	64.4	63.6	60.6
Avg. Dist. to Rail [m]	4.9	1.8	0.6	0.9	1.9
Avg. Stride Freq. [Hz]	2.3	2.4	2.4	2.3	2.2
Avg. Stride Length [m]	6.1	7.3	7.2	7.2	7.1



400m

300m

200m

Report Created: Sun 22 June 2025 14:38 GMT+10

700m

600m

500m

[] Ranking at each section and finish

-:--- No data available at this section

800m

NA No data available



0m

Page 3/11

100m



Horse/Jockey Name Final Rank Fastest Section Time (Section) Top Speed [km/h] (Section) Race State Kernel Boom 0:11.19 (800m) 67.3 (Overall) Finished



Sunshine CoastProfessional

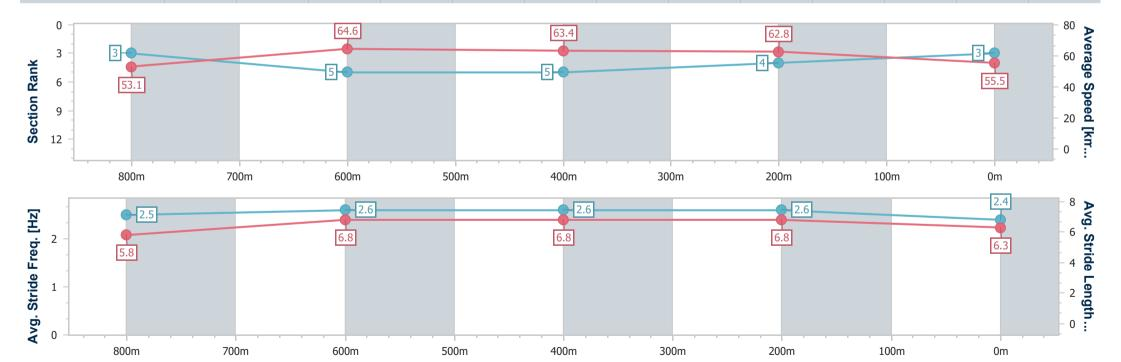
Race 4: RUMBA BEACH RESORT BM65 Handicap - 1000m



22 June 2025 - 14:00

Track Rating: Soft 7, Weather: Overcast, Rail Position: +12m Entire

Section	Overall	800m	600m	400m	200m
Section Times	1:00.60 [3] (0:13.61)	0:46.99 [3] (0:11.19)	0:35.80 [5] (0:11.36)	0:24.44 [5] (0:11.51)	0:12.93 [4] (0:12.93)
Average Speed [km/h]	53.1	64.6	63.4	62.8	55.5
Top Speed [km/h]	67.3	67.2	64.5	65.1	60.0
Avg. Dist. to Rail [m]	4.5	1.7	0.4	2.8	4.0
Avg. Stride Freq. [Hz]	2.5	2.6	2.6	2.6	2.4
Avg. Stride Length [m]	5.8	6.8	6.8	6.8	6.3



Report Created: Sun 22 June 2025 14:38 GMT+10

[] Ranking at each section and finish

-:--.- No data available at this section

NA

No data available



Page 4/11



Horse/Jockey Name Air We Go Final Rank 4 Fastest Section Time (Section) 0:11.06 (800m) Top Speed [km/h] (Section) 68.9 (Overall) Race State Finished



Sunshine CoastProfessional

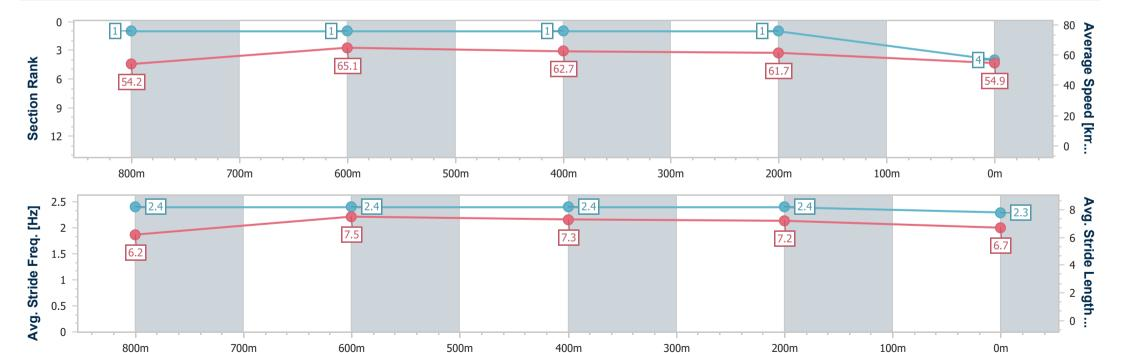
Race 4: RUMBA BEACH RESORT BM65 Handicap - 1000m



22 June 2025 - 14:00

Track Rating: Soft 7, Weather: Overcast, Rail Position: +12m Entire

Section	Overall	800m	600m	400m	200m
Section Times	1:00.64 [4] (0:13.30)	0:47.34 [1] (0:11.06)	0:36.28 [1] (0:11.45)	0:24.83 [1] (0:11.69)	0:13.14 [1] (0:13.14)
Average Speed [km/h]	54.2	65.1	62.7	61.7	54.9
Top Speed [km/h]	68.9	68.4	63.9	63.2	59.4
Avg. Dist. to Rail [m]	3.5	0.6	0.2	0.6	0.6
Avg. Stride Freq. [Hz]	2.4	2.4	2.4	2.4	2.3
Avg. Stride Length [m]	6.2	7.5	7.3	7.2	6.7



Report Created: Sun 22 June 2025 14:38 GMT+10

[] Ranking at each section and finish

-:--- No data available at this section

NA No data available



Page 5/11



Horse/Jockey Name Final Rank 5 Fastest Section Time (Section) Top Speed [km/h] (Section) Race State Board Member 5 68.3 (Overall) Finished



Sunshine CoastProfessional

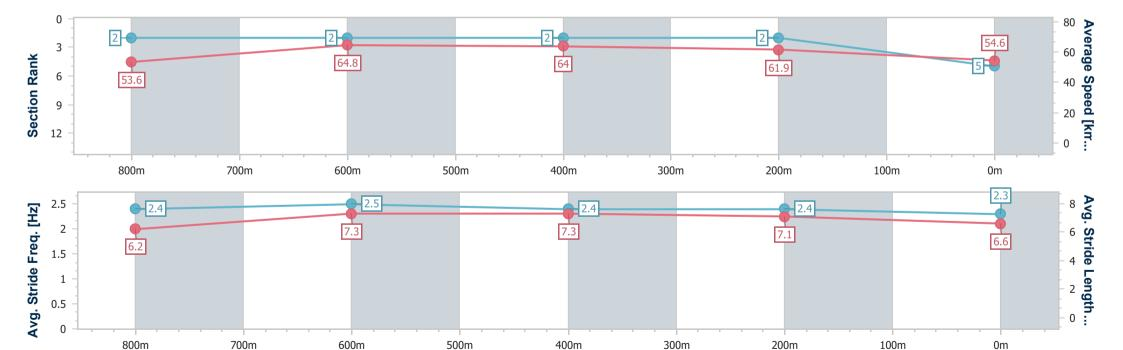
Race 4: RUMBA BEACH RESORT BM65 Handicap - 1000m



22 June 2025 - 14:00

Track Rating: Soft 7, Weather: Overcast, Rail Position: +12m Entire

Section	Overall	800m	600m	400m	200m
Section Times	1:00.73 [5] (0:13.42)	0:47.31 [2] (0:11.18)	0:36.13 [2] (0:11.30)	0:24.83 [2] (0:11.67)	0:13.16 [2] (0:13.16)
Average Speed [km/h]	53.6	64.8	64.0	61.9	54.6
Top Speed [km/h]	68.3	67.9	65.8	62.6	59.7
Avg. Dist. to Rail [m]	1.3	1.7	0.7	1.0	2.1
Avg. Stride Freq. [Hz]	2.4	2.5	2.4	2.4	2.3
Avg. Stride Length [m]	6.2	7.3	7.3	7.1	6.6



Report Created: Sun 22 June 2025 14:38 GMT+10

[] Ranking at each section and finish

-:--- No data available at this section

NA No data available



Page 6/11



Horse/Jockey Name	Belistic Man
Final Rank	6
Fastest Section Time (Section)	0:11.04 (800m)
Top Speed [km/h] (Section)	67.6 (800m)
Race State	Finished



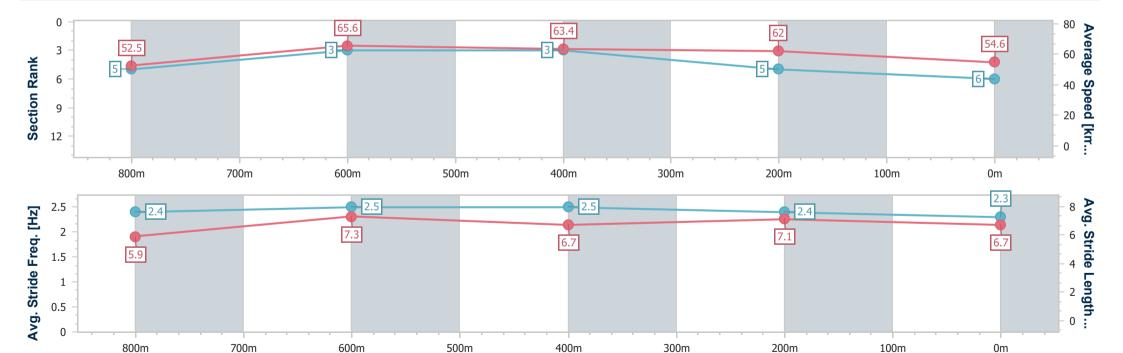
Race 4: RUMBA BEACH RESORT BM65 Handicap - 1000m



22 June 2025 - 14:00

Track Rating: Soft 7, Weather: Overcast, Rail Position: +12m Entire

Section	Overall	800m	600m	400m	200m
Section Times	1:00.88 [6] (0:13.70)	0:47.18 [5] (0:11.04)	0:36.14 [3] (0:11.35)	0:24.79 [3] (0:11.63)	0:13.16 [5] (0:13.16)
Average Speed [km/h]	52.5	65.6	63.4	62.0	54.6
Top Speed [km/h]	67.5	67.6	64.7	63.1	58.7
Avg. Dist. to Rail [m]	2.3	0.7	0.2	0.3	0.3
Avg. Stride Freq. [Hz]	2.4	2.5	2.5	2.4	2.3
Avg. Stride Length [m]	5.9	7.3	6.7	7.1	6.7



Report Created: Sun 22 June 2025 14:38 GMT+10

[] Ranking at each section and finish

-:--- No data available at this section

NA No data available



Page 7/11



Horse/Jockey Name Final Rank 7 Fastest Section Time (Section) Top Speed [km/h] (Section) Race State Loken 7 67.7 (800m) Finished



Sunshine CoastProfessional

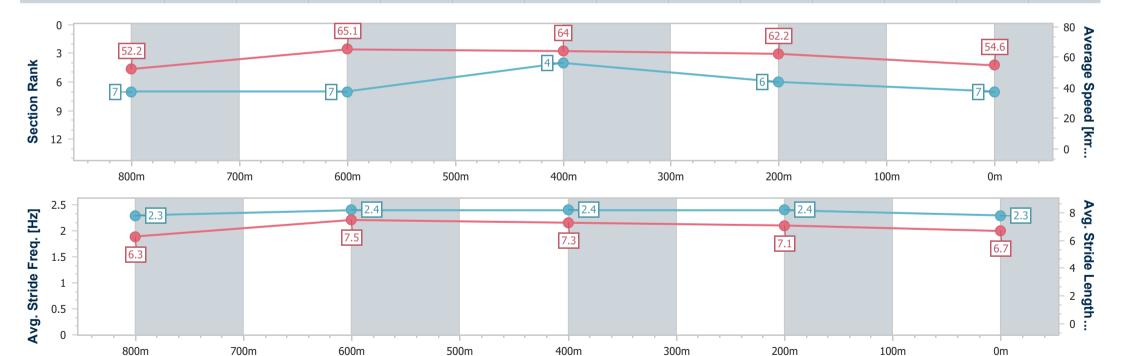
Race 4: RUMBA BEACH RESORT BM65 Handicap - 1000m



22 June 2025 - 14:00

Track Rating: Soft 7, Weather: Overcast, Rail Position: +12m Entire

Section	Overall	800m	600m	400m	200m
Section Times	1:00.90 [7] (0:13.80)	0:47.10 [7] (0:11.12)	0:35.98 [7] (0:11.22)	0:24.76 [4] (0:11.61)	0:13.15 [6] (0:13.15)
Average Speed [km/h]	52.2	65.1	64.0	62.2	54.6
Top Speed [km/h]	67.5	67.7	65.8	64.2	59.4
Avg. Dist. to Rail [m]	3.9	2.0	0.6	1.0	2.2
Avg. Stride Freq. [Hz]	2.3	2.4	2.4	2.4	2.3
Avg. Stride Length [m]	6.3	7.5	7.3	7.1	6.7



Report Created: Sun 22 June 2025 14:38 GMT+10

[] Ranking at each section and finish

-:--- No data available at this section

NA No data available



Page 8/11



Horse/Jockey Name	Absinthe Cat
Final Rank	8
Fastest Section Time (Section)	0:11.09 (800m)
Top Speed [km/h] (Section)	67.0 (800m)
Pace State	Finished



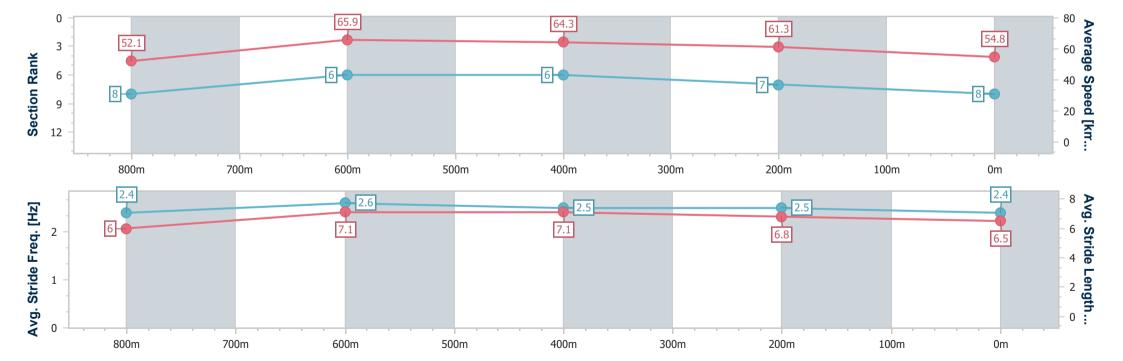
Race 4: RUMBA BEACH RESORT BM65 Handicap - 1000m



22 June 2025 - 14:00

Track Rating: Soft 7, Weather: Overcast, Rail Position: +12m Entire

Section	Overall	800m	600m	400m	200m
Section Times	1:01.01 [8] (0:13.81)	0:47.20 [8] (0:11.09)	0:36.11 [6] (0:11.27)	0:24.84 [6] (0:11.75)	0:13.09 [7] (0:13.09)
Average Speed [km/h]	52.1	65.9	64.3	61.3	54.8
Top Speed [km/h]	66.5	67.0	66.2	64.8	60.0
Avg. Dist. to Rail [m]	7.9	3.4	1.0	4.9	4.3
Avg. Stride Freq. [Hz]	2.4	2.6	2.5	2.5	2.4
Avg. Stride Length [m]	6.0	7.1	7.1	6.8	6.5



Report Created: Sun 22 June 2025 14:38 GMT+10

[] Ranking at each section and finish

-:--- No data available at this section

NA No data available



Page 9/11





Sunshine CoastProfessional

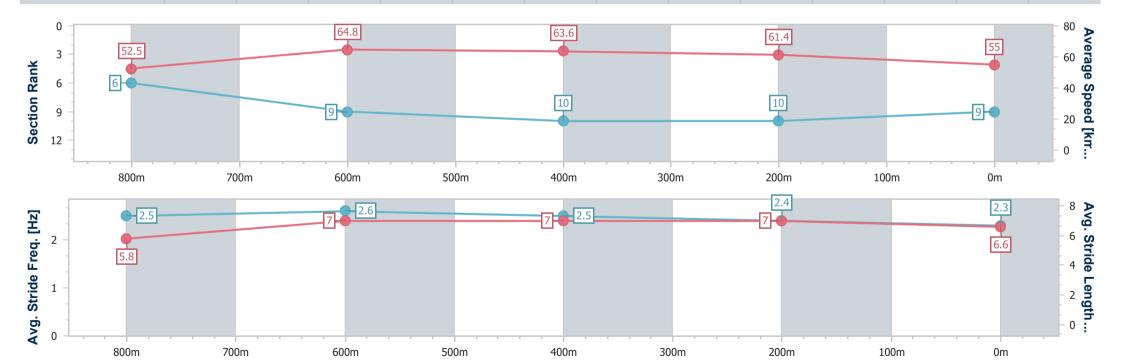
Race 4: RUMBA BEACH RESORT BM65 Handicap - 1000m



22 June 2025 - 14:00

Track Rating: Soft 7, Weather: Overcast, Rail Position: +12m Entire

Section	Overall	800m	600m	400m	200m
Section Times	1:01.25 [9] (0:13.75)	0:47.50 [6] (0:11.25)	0:36.25 [9] (0:11.46)	0:24.79 [10] (0:11.71)	0:13.08 [10] (0:13.08)
Average Speed [km/h]	52.5	64.8	63.6	61.4	55.0
Top Speed [km/h]	66.6	66.4	64.1	63.2	58.9
Avg. Dist. to Rail [m]	8.0	3.1	2.3	3.7	1.8
Avg. Stride Freq. [Hz]	2.5	2.6	2.5	2.4	2.3
Avg. Stride Length [m]	5.8	7.0	7.0	7.0	6.6



Report Created: Sun 22 June 2025 14:38 GMT+10

[] Ranking at each section and finish

-:--- No data available at this section

NA No data available



Page 10/11



Horse/Jockey Name Ruby Chicks Final Rank 10 Fastest Section Time (Section) Top Speed [km/h] (Section) Race State Ruby Chicks 68.1 (800m) Finished



Sunshine CoastProfessional

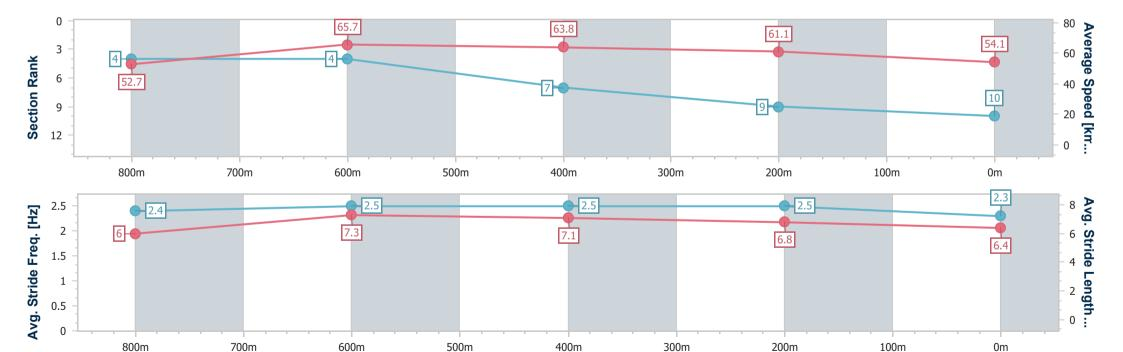
Race 4: RUMBA BEACH RESORT BM65 Handicap - 1000m



22 June 2025 - 14:00

Track Rating: Soft 7, Weather: Overcast, Rail Position: +12m Entire

Section	Overall	800m	600m	400m	200m
Section Times	1:01.29 [10] (0:13.65)	0:47.64 [4] (0:11.10)	0:36.54 [4] (0:11.47)	0:25.07 [7] (0:11.76)	0:13.31 [9] (0:13.31)
Average Speed [km/h]	52.7	65.7	63.8	61.1	54.1
Top Speed [km/h]	67.9	68.1	64.7	63.4	58.5
Avg. Dist. to Rail [m]	5.9	2.8	2.4	3.6	3.5
Avg. Stride Freq. [Hz]	2.4	2.5	2.5	2.5	2.3
Avg. Stride Length [m]	6.0	7.3	7.1	6.8	6.4



Report Created: Sun 22 June 2025 14:38 GMT+10

[] Ranking at each section and finish

-:--- No data available at this section

NA No data available



Page 11/11



Race 5: WADE CLARK PLASTERING QTIS Three-Years-Old BM65 Handicap - 1600m

22 June 2025 - 14:35



Track Rating: Soft 7, Weather: Overcast, Rail Position: +12m Entire

Section Field		;				Overall 1:39.41 (0:13.05)	1400m 1:26.36 (0:11.06)	1200m 1:15.30 (0:11.57)	1000m 1:03.73 (0:12.33)	800m 0:51.40 (0:12.72)	600m 0:38.68 (0:12.95)	400m 0:25.73 (0:12.67)	Last 600m 0:38.68	
Rank	TAB	Horse/Jockey	Barrier	Top Speed [km/h]	Fastest Section									Distance Travelled [m]
1	3	LA COMETA	3	66.1	0:11.19	1:39.41 [1]	1:25.60 [7]	1:14.41 [6]	1:02.74 [7]	0:50.53 [6]	0:37.86 [8]	0:25.23 [7]	0:37.86	
		Mark Du Plessis		1400m	1400m	(0:13.81)	(0:11.19)	(0:11.67)	(0:12.21)	(0:12.67)	(0:12.63)	(0:12.33)		
2	4	CELESTIAL BLAZE	4	66.5	0:11.28	1:39.46 [2]	1:26.03 [4]	1:14.75 [5]	1:03.15 [4]	0:50.90 [4]	0:38.35 [4]	0:25.68 [3]	0:38.35	-2
		Angela Jones		Overall	1400m	(0:13.43)	(0:11.28)	(0:11.60)	(0:12.25)	(0:12.55)	(0:12.67)	(0:12.57)		
3	8	CARRAVILLA	1	66.6	0:11.19	1:39.88 [3]	1:26.42 [5]	1:15.23 [4]	1:03.44 [5]	0:51.17 [5]	0:38.64 [5]	0:25.86 [5]	0:38.64	-4
		Tahlia Fenlon		Overall	1400m	(0:13.46)	(0:11.19)	(0:11.79)	(0:12.27)	(0:12.53)	(0:12.78)	(0:12.53)		
4	1	MR O'REILLY	8	67.4	0:11.35	1:40.26 [4]	1:27.10 [3]	1:15.75 [3]	1:04.04 [3]	0:51.76 [3]	0:39.16 [3]	0:26.41 [4]	0:39.16	-5
		Kyle Wilson-Taylor		Overall	1400m	(0:13.16)	(0:11.35)	(0:11.71)	(0:12.28)	(0:12.60)	(0:12.75)	(0:12.73)		
5	6	DATA SCRAMBLE	10	64.7	0:11.45	1:40.29 [5]	1:26.12 [9]	1:14.67 [9]	1:03.09 [10]	0:50.84 [10]	0:38.47 [10]	0:25.97 [9]	0:38.47	+0
		Taylor Marshall		1400m	1400m	(0:14.17)	(0:11.45)	(0:11.58)	(0:12.25)	(0:12.37)	(0:12.50)	(0:12.46)		
6	5	DOUBLE WHAMMY	5	64.7	0:11.44	1:40.43 [6]	1:26.20 [10]	1:14.76 [10]	1:03.24 [9]	0:50.99 [9]	0:38.72 [9]	0:26.10 [10]	0:38.72	-7
		Jag Guthmann-Chester		1400m	1400m	(0:14.23)	(0:11.44)	(0:11.52)	(0:12.25)	(0:12.27)	(0:12.62)	(0:12.58)		
7	11	LOU VEGA	6	64.8	0:11.36	1:40.61 [7]	1:26.57 [8]	1:15.21 [8]	1:03.65 [8]	0:51.50 [8]	0:39.10 [7]	0:26.41 [8]	0:39.10	-1
		Robbie Dolan		1400m	1400m	(0:14.04)	(0:11.36)	(0:11.56)	(0:12.15)	(0:12.40)	(0:12.69)	(0:12.62)		
8	2	DARK GLEAM	7	65.6	0:11.38	1:40.65 [8]	1:27.00 [6]	1:15.62 [7]	1:04.03 [6]	0:51.75 [7]	0:39.26 [6]	0:26.54 [6]	0:39.26	+1
		Damien Thornton		Overall	1400m	(0:13.65)	(0:11.38)	(0:11.59)	(0:12.28)	(0:12.49)	(0:12.72)	(0:12.58)		
9	12	FAMILY OF LEAGUE	9	67.7	0:11.05	1:40.84 [9]	1:27.72 [2]	1:16.67 [2]	1:05.10 [2]	0:52.60 [2]	0:39.86 [2]	0:27.13 [2]	0:39.86	+3
		Georgina Cartwright		1400m	1400m	(0:13.12)	(0:11.05)	(0:11.57)	(0:12.50)	(0:12.74)	(0:12.73)	(0:12.96)		
10	7	ARATIRI	2	70.9	0:11.06	1:41.49 [10]	1:28.44 [1]	1:17.38 [1]	1:05.81 [1]	0:53.48 [1]	0:40.76 [1]	0:27.81 [1]	0:40.76	-4
		Cobi Vitler		Overall	1400m	(0:13.05)	(0:11.06)	(0:11.57)	(0:12.33)	(0:12.72)	(0:12.95)	(0:13.18)		

Scratched: Bold Blaze (#14), Hurricane Rosie (#10), Pee Bee Noir (#13), Giselle Abeel (#9)

Report Created: Sun 22 June 2025 15:02 GMT+10 (Note: Timing is based on position data)

[] Ranking at each section and finish .:-..- No data available at this section

NA No data available

SCN Saddle cloth number

DNF Did not finish
DNT Did not track



Page 1/12



Race 5: WADE CLARK PLASTERING QTIS Three-Years-Old BM65 Handicap - 1600m

. 22 June 2025 - 14:35



Track Rating: Soft 7, Weather: Overcast, Rail Position: +12m Entire

 Section
 200m
 Last 600m

 Field Times
 0:13.06 (0:13.06)
 0:38.68

						(0.10.00)				
Rank	TAB	Horse/Jockey	Barrier	Top Speed [km/h]	Fastest Section		Margin			Distance Travelled [m]
1	3	LA COMETA	3	66.1	0:11.19	0:12.90 [2]	1:39.41		0:37.86	
		Mark Du Plessis		1400m	1400m	(0:12.90)				
2	4	CELESTIAL BLAZE	4	66.5	0:11.28	0:13.11 [1]	0.2L		0:38.35	-2
		Angela Jones		Overall	1400m	(0:13.11)				
3	8	CARRAVILLA	1	66.6	0:11.19	0:13.33 [3]	2.5L		0:38.64	-4
		Tahlia Fenlon		Overall	1400m	(0:13.33)				
4	1	MR O'REILLY	8	67.4	0:11.35	0:13.68 [4]	4.5L		0:39.16	-5
		Kyle Wilson-Taylor		Overall	1400m	(0:13.68)				
5	6	DATA SCRAMBLE	10	64.7	0:11.45	0:13.51 [7]	4.6L		0:38.47	+0
		Taylor Marshall		1400m	1400m	(0:13.51)				
6	5	DOUBLE WHAMMY	5	64.7	0:11.44	0:13.52 [10]	5.4L		0:38.72	-7
		Jag Guthmann-Chester		1400m	1400m	(0:13.52)				
7	11	LOU VEGA	6	64.8	0:11.36	0:13.79 [8]	6.4L		0:39.10	-1
		Robbie Dolan		1400m	1400m	(0:13.79)				
8	2	DARK GLEAM	7	65.6	0:11.38	0:13.96 [6]	6.6L		0:39.26	+1
		Damien Thornton		Overall	1400m	(0:13.96)				
9	12	FAMILY OF LEAGUE	9	67.7	0:11.05	0:14.17 [5]	7.6L		0:39.86	+3
		Georgina Cartwright		1400m	1400m	(0:14.17)				
10	7	ARATIRI	2	70.9	0:11.06	0:14.63 [9]	11.4L		0:40.76	-4
		Cobi Vitler		Overall	1400m	(0:14.63)				

Scratched: Bold Blaze (#14), Hurricane Rosie (#10), Pee Bee Noir (#13), Giselle Abeel (#9)

Report Created: Sun 22 June 2025 15:02 GMT+10 (Note: Timing is based on position data)

[] Ranking at each section and finish .:-..- No data available at this section

NA No data available

SCN Saddle cloth number
DNF Did not finish
DNT Did not track



Page 2/12



Horse/Jockey Name La Cometa Final Rank 1 Fastest Section Time (Section) Top Speed [km/h] (Section) Race State La Cometa 6.1 (1400m) Finished



Sunshine CoastProfessional

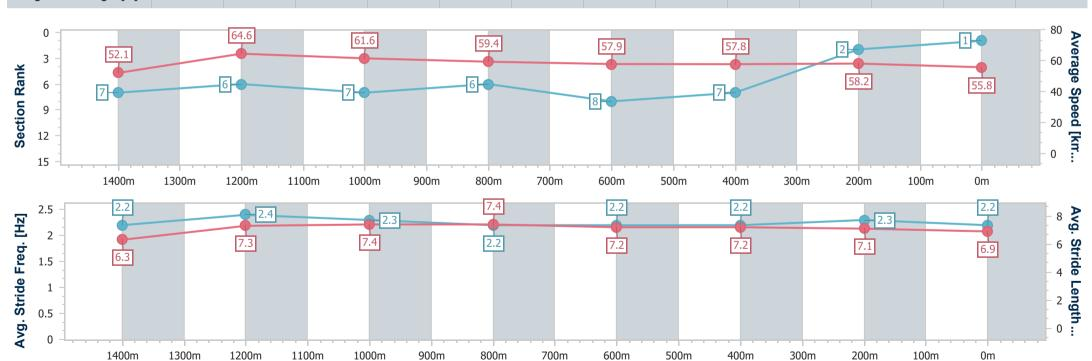
Race 5: WADE CLARK PLASTERING QTIS Three-Years-Old BM65 Handicap - 1600m



22 June 2025 - 14:35

Track Rating: Soft 7, Weather: Overcast, Rail Position: +12m Entire

Section	Overall	1400m	1200m	1000m	800m	600m	400m	200m		
Section Times	1:39.41 [1] (0:13.81)	1:25.60 [7] (0:11.19)	1:14.41 [6] (0:11.67)	1:02.74 [7] (0:12.21)	0:50.53 [6] (0:12.67)	0:37.86 [8] (0:12.63)	0:25.23 [7] (0:12.33)	0:12.90 [2] (0:12.90)		
Average Speed [km/h]	52.1	64.6	61.6	59.4	57.9	57.8	58.2	55.8		
Top Speed [km/h]	65.2	66.1	64.3	59.7	59.3	59.7	59.8	57.6		
Avg. Dist. to Rail [m]	2.8	1.0	1.8	2.2	3.2	2.1	3.2	2.6		
Avg. Stride Freq. [Hz]	2.2	2.4	2.3	2.2	2.2	2.2	2.3	2.2		
Avg. Stride Length [m]	6.3	7.3	7.4	7.4	7.2	7.2	7.1	6.9		



Report Created: Sun 22 June 2025 15:02 GMT+10

[] Ranking at each section and finish

-:--- No data available at this section

NA No data available



Page 3/12



Horse/Jockey Name	Celestial Blaze
Final Rank	2
Fastest Section Time (Section)	0:11.28 (1400m)
Top Speed [km/h] (Section)	66.5 (Overall)
Race State	Finished



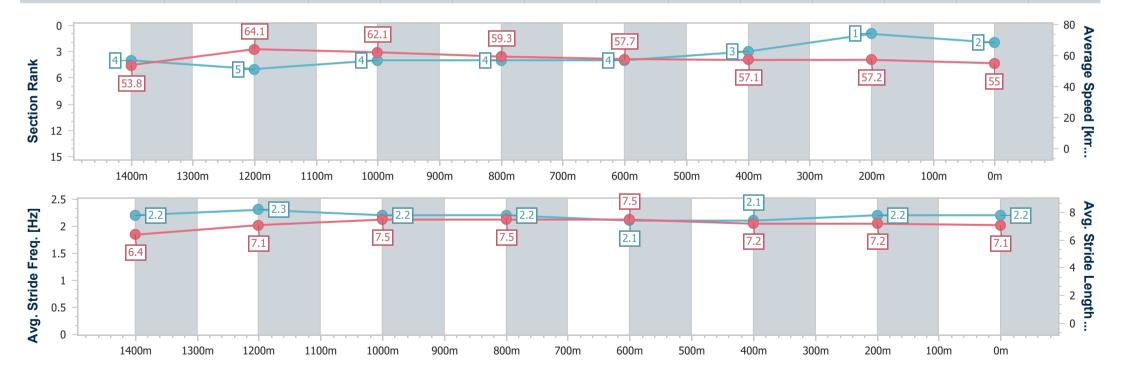
Race 5: WADE CLARK PLASTERING QTIS Three-Years-Old BM65 Handicap - 1600m



22 June 2025 - 14:35

Track Rating: Soft 7, Weather: Overcast, Rail Position: +12m Entire

Section	Overall	1400m	1200m	1000m	800m	600m	400m	200m	
Section Times	1:39.46 [2] (0:13.43)	1:26.03 [4] (0:11.28)	1:14.75 [5] (0:11.60)	1:03.15 [4] (0:12.25)	0:50.90 [4] (0:12.55)	0:38.35 [4] (0:12.67)	0:25.68 [3] (0:12.57)	0:13.11 [1] (0:13.11)	
Average Speed [km/h]	53.8	64.1	62.1	59.3	57.7	57.1	57.2	55.0	
Top Speed [km/h]	66.5	66.2	63.8	60.3	58.4	58.3	58.2	56.0	
Avg. Dist. to Rail [m]	4.1	2.6	2.8	2.5	1.3	0.7	1.6	0.8	
Avg. Stride Freq. [Hz]	2.2	2.3	2.2	2.2	2.1	2.1	2.2	2.2	
Avg. Stride Length [m]	6.4	7.1	7.5	7.5	7.5	7.2	7.2	7.1	



Report Created: Sun 22 June 2025 15:02 GMT+10

[] Ranking at each section and finish

-:--- No data available at this section

NA No data available



Page 4/12



Horse/Jockey Name Carravilla Final Rank 3 Fastest Section Time (Section) Top Speed [km/h] (Section) Race State Carravilla 6:11.19 (1400m) 6:6.6 (Overall) Finished



Sunshine CoastProfessional

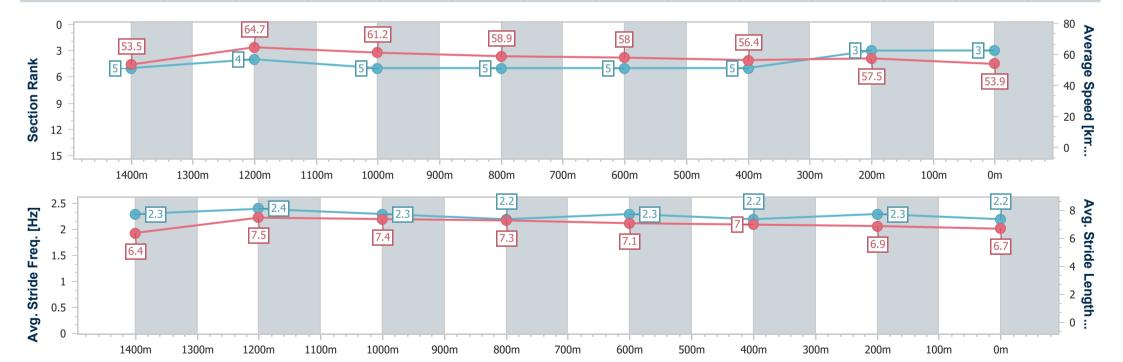
Race 5: WADE CLARK PLASTERING QTIS Three-Years-Old BM65 Handicap - 1600m



22 June 2025 - 14:35

Track Rating: Soft 7, Weather: Overcast, Rail Position: +12m Entire

Section	Overall	1400m	1200m	1000m	800m	600m	400m	200m		
Section Times	1:39.88 [3] (0:13.46)	1:26.42 [5] (0:11.19)	1:15.23 [4] (0:11.79)	1:03.44 [5] (0:12.27)	0:51.17 [5] (0:12.53)	0:38.64 [5] (0:12.78)	0:25.86 [5] (0:12.53)	0:13.33 [3] (0:13.33)		
Average Speed [km/h]	53.5	64.7	61.2	58.9	58.0	56.4	57.5	53.9		
Top Speed [km/h]	66.6	66.5	63.4	60.6	58.7	57.7	58.0	55.9		
Avg. Dist. to Rail [m]	2.1	2.0	1.9	1.9	1.2	0.5	2.0	2.4		
Avg. Stride Freq. [Hz]	2.3	2.4	2.3	2.2	2.3	2.2	2.3	2.2		
Avg. Stride Length [m]	6.4	7.5	7.4	7.3	7.1	7.0	6.9	6.7		



Report Created: Sun 22 June 2025 15:02 GMT+10

[] Ranking at each section and finish

-:--- No data available at this section

NA No data available



Page 5/12



Horse/Jockey Name Mr O'reilly Final Rank 4 Fastest Section Time (Section) 0:11.35 (1400m) Top Speed [km/h] (Section) 67.4 (Overall) Race State Finished



Sunshine CoastProfessional

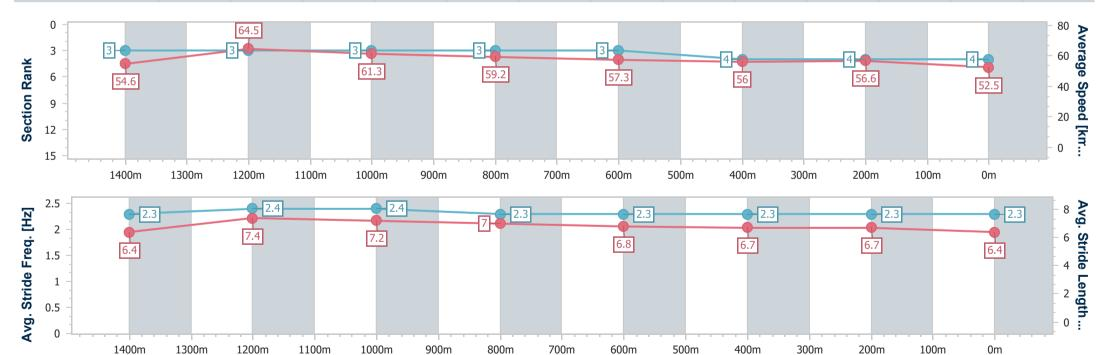
Race 5: WADE CLARK PLASTERING QTIS Three-Years-Old BM65 Handicap - 1600m



22 June 2025 - 14:35

Track Rating: Soft 7, Weather: Overcast, Rail Position: +12m Entire

Section	Overall	1400m	1200m	1000m	800m	600m	400m	200m			
Section Times	1:40.26 [4] (0:13.16)	1:27.10 [3] (0:11.35)	1:15.75 [3] (0:11.71)	1:04.04 [3] (0:12.28)	0:51.76 [3] (0:12.60)	0:39.16 [3] (0:12.75)	0:26.41 [4] (0:12.73)	0:13.68 [4] (0:13.68)			
Average Speed [km/h]	54.6	64.5	61.3	59.2	57.3	56.0	56.6	52.5			
Top Speed [km/h]	67.4	66.8	63.9	61.2	59.0	57.2	57.5	56.1			
Avg. Dist. to Rail [m]	7.9	4.5	3.5	2.5	0.9	1.3	0.2	0.5			
Avg. Stride Freq. [Hz]	2.3	2.4	2.4	2.3	2.3	2.3	2.3	2.3			
Avg. Stride Length [m]	6.4	7.4	7.2	7.0	6.8	6.7	6.7	6.4			



Report Created: Sun 22 June 2025 15:02 GMT+10

[] Ranking at each section and finish

-:--- No data available at this section

NA No data available



Page 6/12



Horse/Jockey Name **Data Scramble** 5 **Final Rank** 0:11.45 (1400m) **Fastest Section Time (Section)** Top Speed [km/h] (Section) 64.7 (1400m) Race State Finished



Sunshine CoastProfessional

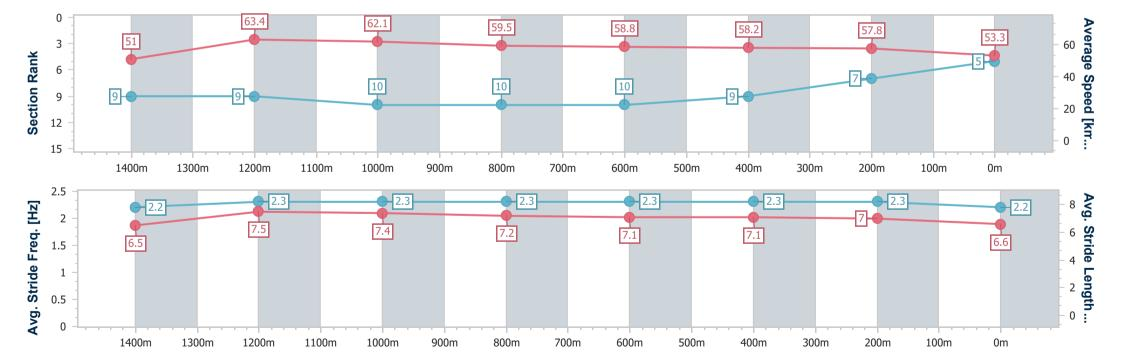
Race 5: WADE CLARK PLASTERING QTIS Three-Years-Old BM65 Handicap - 1600m



22 June 2025 - 14:35

Track Rating: Soft 7, Weather: Overcast, Rail Position: +12m Entire

Section	Overall	1400m	1200m	1000m	800m	600m	400m	200m			
Section Times	1:40.29 [5] (0:14.17)	1:26.12 [9] (0:11.45)	1:14.67 [9] (0:11.58)	1:03.09 [10] (0:12.25)	0:50.84 [10] (0:12.37)	0:38.47 [10] (0:12.50)	0:25.97 [9] (0:12.46)	0:13.51 [7] (0:13.51)			
Average Speed [km/h]	51.0	63.4	62.1	59.5	58.8	58.2	57.8	53.3			
Top Speed [km/h]	64.0	64.7	64.3	59.8	60.0	58.8	59.2	54.7			
Avg. Dist. to Rail [m]	7.1	2.7	2.4	2.6	2.1	1.9	3.6	4.7			
Avg. Stride Freq. [Hz]	2.2	2.3	2.3	2.3	2.3	2.3	2.3	2.2			
Avg. Stride Length [m]	6.5	7.5	7.4	7.2	7.1	7.1	7.0	6.6			



Report Created: Sun 22 June 2025 15:02 GMT+10

[] Ranking at each section and finish No data available at this section

NA No data available

-:----



Page 7/12



Horse/Jockey Name **Double Whammy** 6 **Final Rank** 0:11.44 (1400m) **Fastest Section Time (Section)** Top Speed [km/h] (Section) 64.7 (1400m) Race State Finished



Sunshine CoastProfessional

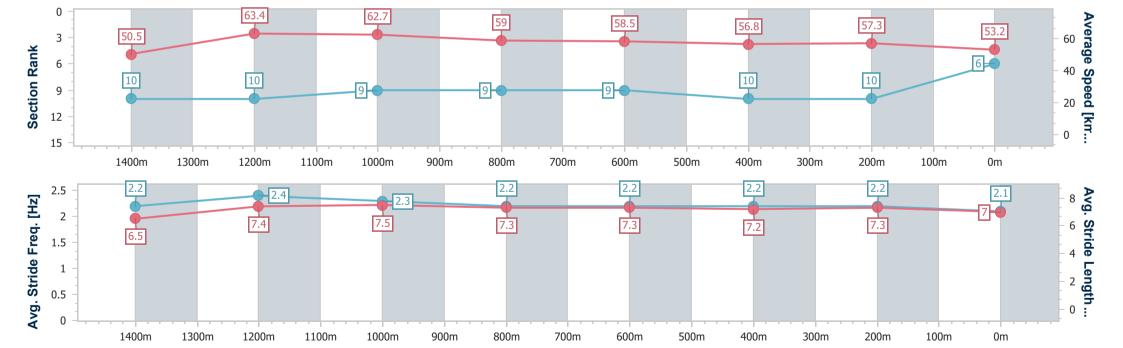
Race 5: WADE CLARK PLASTERING QTIS Three-Years-Old BM65 Handicap - 1600m



22 June 2025 - 14:35

Track Rating: Soft 7, Weather: Overcast, Rail Position: +12m Entire

Section	Overall	1400m	1200m	1000m	800m	600m	400m	200m	
Section Times	1:40.43 [6] (0:14.23)	1:26.20 [10] (0:11.44)	1:14.76 [10] (0:11.52)	1:03.24 [9] (0:12.25)	0:50.99 [9] (0:12.27)	0:38.72 [9] (0:12.62)	0:26.10 [10] (0:12.58)	0:13.52 [10] (0:13.52)	
Average Speed [km/h]	50.5	63.4	62.7	59.0	58.5	56.8	57.3	53.2	
Top Speed [km/h]	63.9	64.7	64.3	59.7	60.2	58.6	58.5	54.5	
Avg. Dist. to Rail [m]	3.8	2.1	1.5	1.4	0.2	0.6	0.8	2.2	
Avg. Stride Freq. [Hz]	2.2	2.4	2.3	2.2	2.2	2.2	2.2	2.1	
Avg. Stride Length [m]	6.5	7.4	7.5	7.3	7.3	7.2	7.3	7.0	



Report Created: Sun 22 June 2025 15:02 GMT+10

[] Ranking at each section and finish No data available at this section

NA No data available

-0----





Horse/Jockey Name Lou Vega 7 **Final Rank Fastest Section Time (Section)** 0:11.36 (1400m) Top Speed [km/h] (Section) 64.8 (1400m) Race State Finished



Sunshine CoastProfessional

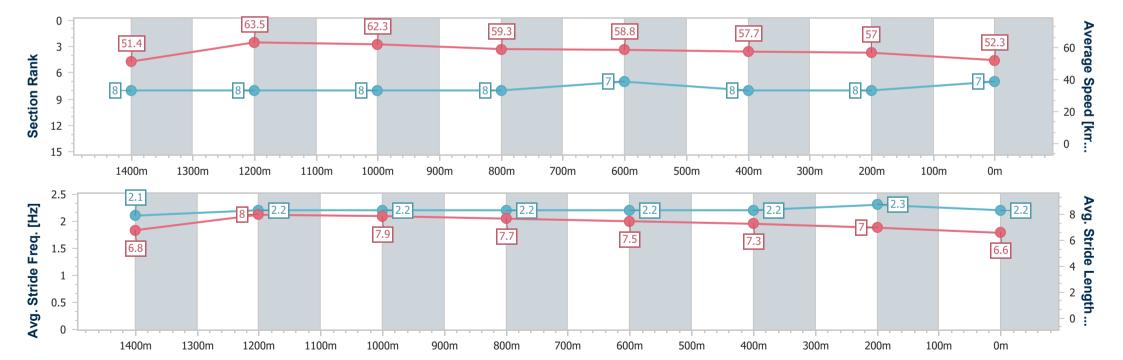
Race 5: WADE CLARK PLASTERING QTIS Three-Years-Old BM65 Handicap - 1600m



22 June 2025 - 14:35

Track Rating: Soft 7, Weather: Overcast, Rail Position: +12m Entire

Section	Overall	1400m	1200m	1000m	800m	600m	400m	200m	
Section Times	1:40.61 [7] (0:14.04)	1:26.57 [8] (0:11.36)	1:15.21 [8] (0:11.56)	1:03.65 [8] (0:12.15)	0:51.50 [8] (0:12.40)	0:39.10 [7] (0:12.69)	0:26.41 [8] (0:12.62)	0:13.79 [8] (0:13.79)	
Average Speed [km/h]	51.4	63.5	62.3	59.3	58.8	57.7	57.0	52.3	
Top Speed [km/h]	64.0	64.8	64.0	60.2	59.9	58.7	58.7	54.4	
Avg. Dist. to Rail [m]	3.3	0.8	1.3	1.4	1.9	3.1	6.3	6.5	
Avg. Stride Freq. [Hz]	2.1	2.2	2.2	2.2	2.2	2.2	2.3	2.2	
Avg. Stride Length [m]	6.8	8.0	7.9	7.7	7.5	7.3	7.0	6.6	



Report Created: Sun 22 June 2025 15:02 GMT+10

[] Ranking at each section and finish No data available at this section

NA No data available

-:----



Page 9/12



Horse/Jockey Name Pinal Rank Fastest Section Time (Section) Top Speed [km/h] (Section) Race State Dark Gleam 0:11.38 (1400m) Finished



Sunshine CoastProfessional

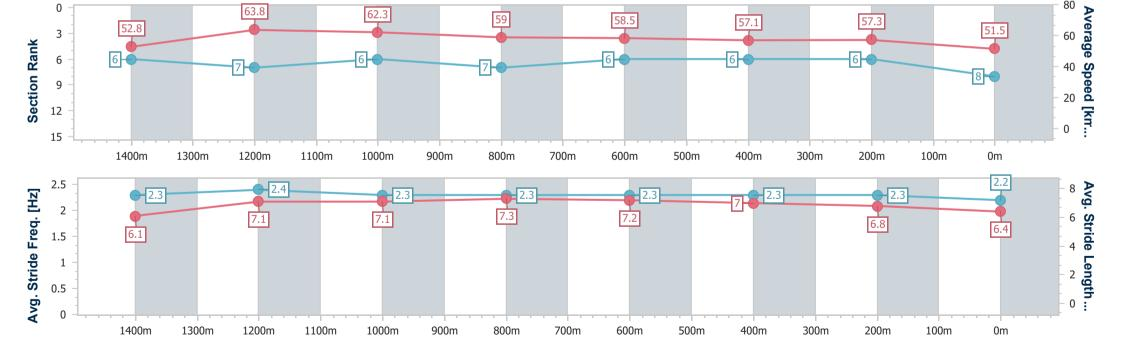
Race 5: WADE CLARK PLASTERING QTIS Three-Years-Old BM65 Handicap - 1600m



22 June 2025 - 14:35

Track Rating: Soft 7, Weather: Overcast, Rail Position: +12m Entire

Section	Overall	1400m	1200m	1000m	800m	600m	400m	200m			
Section Times	1:40.65 [8] (0:13.65)	1:27.00 [6] (0:11.38)	1:15.62 [7] (0:11.59)	1:04.03 [6] (0:12.28)	0:51.75 [7] (0:12.49)	0:39.26 [6] (0:12.72)	0:26.54 [6] (0:12.58)	0:13.96 [6] (0:13.96)			
Average Speed [km/h]	52.8	63.8	62.3	59.0	58.5	57.1	57.3	51.5			
Top Speed [km/h]	65.6	65.5	64.2	60.4	59.4	58.1	58.7	55.1			
Avg. Dist. to Rail [m]	6.9	3.0	3.3	3.0	2.3	1.8	3.9	4.4			
Avg. Stride Freq. [Hz]	2.3	2.4	2.3	2.3	2.3	2.3	2.3	2.2			
Avg. Stride Length [m]	6.1	7.1	7.1	7.3	7.2	7.0	6.8	6.4			



Report Created: Sun 22 June 2025 15:02 GMT+10

[] Ranking at each section and finish

-:--- No data available at this section

NA No data available



Page 10/12



Horse/Jockey Name Family Of League Final Rank 9 Fastest Section Time (Section) 0:11.05 (1400m) Top Speed [km/h] (Section) 67.7 (1400m) Race State Finished



Sunshine CoastProfessional

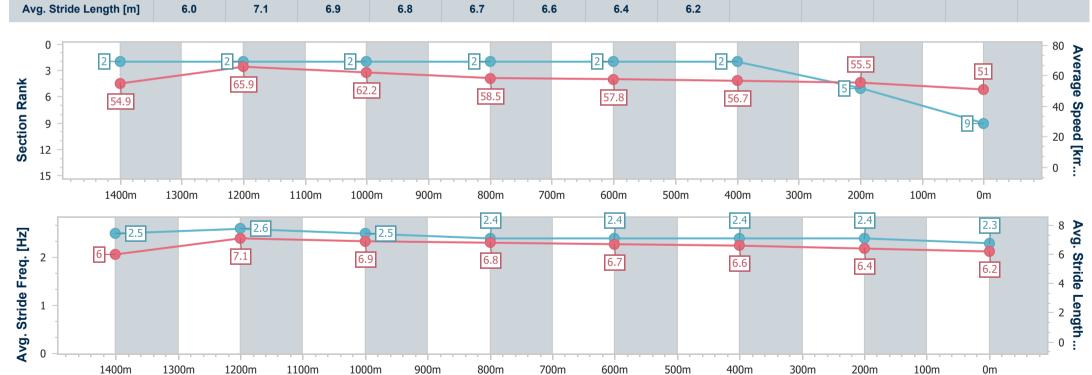
Race 5: WADE CLARK PLASTERING QTIS Three-Years-Old BM65 Handicap - 1600m



22 June 2025 - 14:35

Track Rating: Soft 7, Weather: Overcast, Rail Position: +12m Entire

Section	Overall	1400m	1200m	1000m	800m	600m	400m	200m			
Section Times	1:40.84 [9] (0:13.12)	1:27.72 [2] (0:11.05)	1:16.67 [2] (0:11.57)	1:05.10 [2] (0:12.50)	0:52.60 [2] (0:12.74)	0:39.86 [2] (0:12.73)	0:27.13 [2] (0:12.96)	0:14.17 [5] (0:14.17)			
Average Speed [km/h]	54.9	65.9	62.2	58.5	57.8	56.7	55.5	51.0			
Top Speed [km/h]	67.4	67.7	64.9	59.3	58.5	57.9	57.2	53.4			
Avg. Dist. to Rail [m]	8.8	3.8	4.5	5.0	3.7	0.9	1.2	0.9			
Avg. Stride Freq. [Hz]	2.5	2.6	2.5	2.4	2.4	2.4	2.4	2.3			
Avg. Stride Length [m]	6.0	7.1	6.9	6.8	6.7	6.6	6.4	6.2			



Report Created: Sun 22 June 2025 15:02 GMT+10

[] Ranking at each section and finish

-:--- No data available at this section

NA No data available



Page 11/12



Horse/Jockey Name Final Rank 10 Fastest Section Time (Section) Top Speed [km/h] (Section) Race State Aratiri 10 0:11.06 (1400m) 70.9 (Overall) Finished



Sunshine CoastProfessional

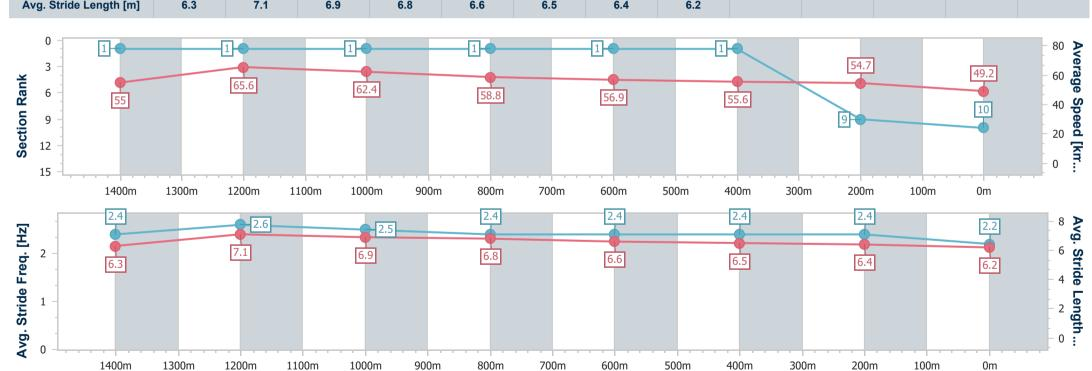
Race 5: WADE CLARK PLASTERING QTIS Three-Years-Old BM65 Handicap - 1600m



22 June 2025 - 14:35

Track Rating: Soft 7, Weather: Overcast, Rail Position: +12m Entire

Section	Overall	1400m	1200m	1000m	800m	600m	400m	200m			
Section Times	1:41.49 [10] (0:13.05)	1:28.44 [1] (0:11.06)	1:17.38 [1] (0:11.57)	1:05.81 [1] (0:12.33)	0:53.48 [1] (0:12.72)	0:40.76 [1] (0:12.95)	0:27.81 [1] (0:13.18)	0:14.63 [9] (0:14.63)			
Average Speed [km/h]	55.0	65.6	62.4	58.8	56.9	55.6	54.7	49.2			
Top Speed [km/h]	70.9	69.6	63.8	59.9	58.1	57.5	56.2	50.0			
Avg. Dist. to Rail [m]	2.5	2.4	2.5	2.0	1.2	0.2	0.2	0.4			
Avg. Stride Freq. [Hz]	2.4	2.6	2.5	2.4	2.4	2.4	2.4	2.2			
Avg. Stride Length [m]	6.3	7.1	6.9	6.8	6.6	6.5	6.4	6.2			



Report Created: Sun 22 June 2025 15:02 GMT+10

[] Ranking at each section and finish

-:--- No data available at this section

NA No data available



Page 12/12



Race 6: NICK & GERRY CLATWORTHY BM68 Handicap - 1600m



22 June 2025 - 15:15

Track Rating: Soft 7, Weather: Overcast, Rail Position: +12m Entire

Section Field						Overall 1:39.29 (0:13.33)	1400m 1:25.96 (0:11.36)	1200m 1:14.60 (0:12.31)	1000m 1:02.29 (0:12.69)	800m 0:49.60 (0:12.40)	600m 0:37.20 (0:12.17)	400m 0:25.03 (0:12.23)	Last 600m 0:37.20	
Rank	TAB	Horse/Jockey	Barrier	Top Speed [km/h]	Fastest Section									Distance Travelled [m]
1	5	BECAMO	10	62.9	0:11.66	1:39.29 [1]	1:24.80 [10]	1:13.14 [10]	1:01.03 [10]	0:48.30 [10]	0:35.98 [10]	0:23.88 [10]	0:35.98	
		Tiffani Brooker		1400m	1400m	(0:14.49)	(0:11.66)	(0:12.11)	(0:12.73)	(0:12.32)	(0:12.10)	(0:11.70)		
2	1	MERCHANT FLYER	8	63.3	0:11.64	1:39.33 [2]	1:25.16 [7]	1:13.52 [7]	1:01.36 [7]	0:48.68 [7]	0:36.27 [7]	0:24.16 [7]	0:36.27	+2
		Dan McGillivray		1400m	1400m	(0:14.17)	(0:11.64)	(0:12.16)	(0:12.68)	(0:12.41)	(0:12.11)	(0:11.74)		
3	3	ALL'S FAIR	2	65.3	0:11.59	1:39.37 [3]	1:25.74 [3]	1:14.15 [4]	1:01.98 [3]	0:49.26 [4]	0:36.78 [4]	0:24.77 [3]	0:36.78	-2
		Justin Huxtable		1400m	1400m	(0:13.63)	(0:11.59)	(0:12.17)	(0:12.72)	(0:12.48)	(0:12.01)	(0:11.96)		
4	9	ENTERPRISE LASSIE	6	65.6	0:11.36	1:39.63 [4]	1:26.30 [1]	1:14.94 [1]	1:02.63 [1]	0:49.94 [1]	0:37.54 [1]	0:25.37 [1]	0:37.54	-3
		Corey Sutherland		1400m	1400m	(0:13.33)	(0:11.36)	(0:12.31)	(0:12.69)	(0:12.40)	(0:12.17)	(0:12.23)		
5	10	WANDA'S OUTLAW	1	63.6	0:11.54	1:39.68 [5]	1:25.73 [6]	1:14.19 [6]	1:02.01 [5]	0:49.29 [5]	0:36.83 [5]	0:24.62 [6]	0:36.83	-2
		Damien Thornton		1400m	1400m	(0:13.95)	(0:11.54)	(0:12.18)	(0:12.72)	(0:12.46)	(0:12.21)	(0:11.88)		
6	7	ULTIMATE OUTCOME	3	63.6	0:11.57	1:39.94 [6]	1:26.04 [5]	1:14.47 [5]	1:02.23 [6]	0:49.53 [6]	0:37.09 [6]	0:24.89 [5]	0:37.09	+1
		Jag Guthmann-Chester		1400m	1400m	(0:13.90)	(0:11.57)	(0:12.24)	(0:12.70)	(0:12.44)	(0:12.20)	(0:11.92)		
7	6	HALLSIDE MARTINI	7	63.0	0:11.62	1:40.73 [7]	1:26.45 [8]	1:14.83 [8]	1:02.68 [8]	0:50.04 [8]	0:37.65 [8]	0:25.53 [8]	0:37.65	-4
		Taylor Marshall		1400m	1400m	(0:14.28)	(0:11.62)	(0:12.15)	(0:12.64)	(0:12.39)	(0:12.12)	(0:12.09)		
8	4	THE CULLINAN	9	63.4	0:11.75	1:41.34 [8]	1:27.03 [9]	1:15.28 [9]	1:03.19 [9]	0:50.50 [9]	0:38.12 [9]	0:25.93 [9]	0:38.12	+3
		Cobi Vitler		1400m	1400m	(0:14.31)	(0:11.75)	(0:12.09)	(0:12.69)	(0:12.38)	(0:12.19)	(0:12.50)		
9	13	KOVANOS	4	64.9	0:11.53	1:41.38 [9]	1:27.71 [4]	1:16.18 [3]	1:03.93 [4]	0:51.29 [3]	0:38.80 [3]	0:26.37 [4]	0:38.80	+1
		Angela Jones		1400m	1400m	(0:13.67)	(0:11.53)	(0:12.25)	(0:12.64)	(0:12.49)	(0:12.43)	(0:12.64)		
10	2	PASIMA	5	65.5	0:11.62	1:41.50 [10]	1:28.13 [2]	1:16.51 [2]	1:04.25 [2]	0:51.62 [2]	0:39.15 [2]	0:26.91 [2]	0:39.15	-2
		Emily Lang		1400m	1400m	(0:13.37)	(0:11.62)	(0:12.26)	(0:12.63)	(0:12.47)	(0:12.24)	(0:12.64)		

Scratched: Ambassadors (#14), Out Of Aces (#16), Teesandcees Apply (#15), Yellowhammer (#17), Aolani (#11), Zaher (#8), Takunai (#12)

Report Created: Sun 22 June 2025 15:34 GMT+10 (Note: Timing is based on position data)

[] Ranking at each section and finish .:-..- No data available at this section

NA No data available

SCN Saddle cloth number
DNF Did not finish
DNT Did not track





Race 6: NICK & GERRY CLATWORTHY BM68 Handicap - 1600m



22 June 2025 - 15:15

Track Rating: Soft 7, Weather: Overcast, Rail Position: +12m Entire

Section Field		5				200m 0:12.80 (0:12.80)			Last 600m 0:37.20	
Rank	TAB	B Horse/Jockey	Barrier	Top Speed [km/h]	Fastest Section		Margin			Distance Travelled [m]
1	5	BECAMO	10	62.9	0:11.66	0:12.18 [6]	1:39.29		0:35.98	
		Tiffani Brooker		1400m	1400m	(0:12.18)				
2	1	MERCHANT FLYER	8	63.3	0:11.64	0:12.42 [3]	0.2L		0:36.27	+2
		Dan McGillivray		1400m	1400m	(0:12.42)				
3	3	ALL'S FAIR	2	65.3	0:11.59	0:12.81 [2]	0.4L		0:36.78	-2
		Justin Huxtable		1400m	1400m	(0:12.81)				
4	9	ENTERPRISE LASSIE	6	65.6	0:11.36	0:13.14 [1]	1.9L		0:37.54	-3
		Corey Sutherland		1400m	1400m	(0:13.14)				
5	10	WANDA'S OUTLAW	1	63.6	0:11.54	0:12.74 [4]	2.1L		0:36.83	-2
		Damien Thornton		1400m	1400m	(0:12.74)				
6	7	ULTIMATE OUTCOME	3	63.6	0:11.57	0:12.97 [5]	3.6L		0:37.09	+1
		Jag Guthmann-Chester		1400m	1400m	(0:12.97)				
7	6	HALLSIDE MARTINI	7	63.0	0:11.62	0:13.44 [8]	8.1L		0:37.65	-4
		Taylor Marshall		1400m	1400m	(0:13.44)				
8	4	THE CULLINAN	9	63.4	0:11.75	0:13.43 [10]	11.6L		0:38.12	+3
		Cobi Vitler		1400m	1400m	(0:13.43)				
9	13	KOVANOS	4	64.9	0:11.53	0:13.73 [9]	11.8L		0:38.80	+1
		Angela Jones		1400m	1400m	(0:13.73)				
10	2	PASIMA	5	65.5	0:11.62	0:14.27 [7]	12.3L		0:39.15	-2

Scratched: Ambassadors (#14), Out Of Aces (#16), Teesandcees Apply (#15), Yellowhammer (#17), Aolani (#11), Zaher (#8), Takunai (#12)

1400m

1400m

Report Created: Sun 22 June 2025 15:34 GMT+10 (Note: Timing is based on position data)

[] Ranking at each section and finish .:-..- No data available at this section

NA No data available

Emily Lang

SCN Saddle cloth number
DNF Did not finish
DNT Did not track

(0:14.27)





Horse/Jockey Name Final Rank 1 Fastest Section Time (Section) Top Speed [km/h] (Section) Race State Becamo 0:11.66 (1400m) 62.9 (1400m) Finished



Sunshine CoastProfessional

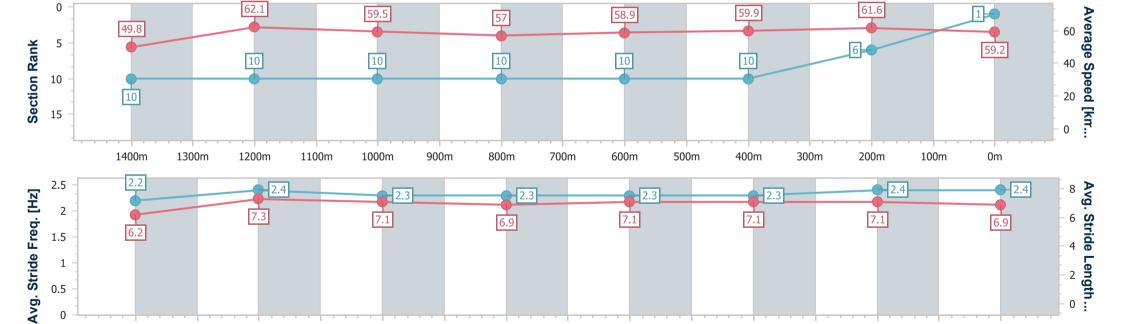
Race 6: NICK & GERRY CLATWORTHY BM68 Handicap - 1600m



22 June 2025 - 15:15

Track Rating: Soft 7, Weather: Overcast, Rail Position: +12m Entire

Section	Overall	1400m	1200m	1000m	800m	600m	400m	200m			
Section Times	1:39.29 [1] (0:14.49)	1:24.80 [10] (0:11.66)	1:13.14 [10] (0:12.11)	1:01.03 [10] (0:12.73)	0:48.30 [10] (0:12.32)	0:35.98 [10] (0:12.10)	0:23.88 [10] (0:11.70)	0:12.18 [6] (0:12.18)			
Average Speed [km/h]	49.8	62.1	59.5	57.0	58.9	59.9	61.6	59.2			
Top Speed [km/h]	61.7	62.9	61.0	57.4	60.6	60.4	62.3	61.1			
Avg. Dist. to Rail [m]	7.7	2.1	2.2	2.1	1.5	1.2	2.8	3.9			
Avg. Stride Freq. [Hz]	2.2	2.4	2.3	2.3	2.3	2.3	2.4	2.4			
Avg. Stride Length [m]	6.2	7.3	7.1	6.9	7.1	7.1	7.1	6.9			



700m

600m

500m

400m

300m

200m

Report Created: Sun 22 June 2025 15:34 GMT+10

1300m

1200m

1100m

1000m

900m

800m

[] Ranking at each section and finish

-:--- No data available at this section

1400m

NA No data available



100m

0m

Page 3/12



Horse/Jockey Name Merchant Flyer Final Rank 2 Fastest Section Time (Section) 0:11.64 (1400m) Top Speed [km/h] (Section) 63.3 (1400m) Race State Finished



Sunshine CoastProfessional

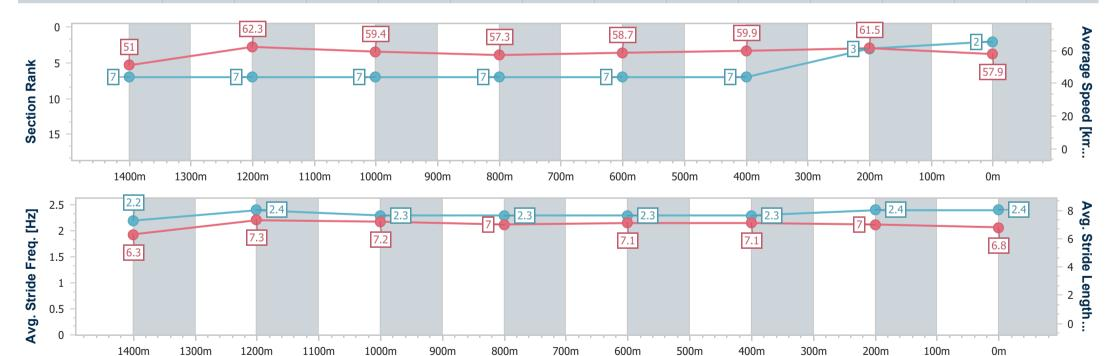
Race 6: NICK & GERRY CLATWORTHY BM68 Handicap - 1600m



22 June 2025 - 15:15

Track Rating: Soft 7, Weather: Overcast, Rail Position: +12m Entire

Section	Overall	1400m	1200m	1000m	800m	600m	400m	200m			
Section Times	1:39.33 [2] (0:14.17)	1:25.16 [7] (0:11.64)	1:13.52 [7] (0:12.16)	1:01.36 [7] (0:12.68)	0:48.68 [7] (0:12.41)	0:36.27 [7] (0:12.11)	0:24.16 [7] (0:11.74)	0:12.42 [3] (0:12.42)			
Average Speed [km/h]	51.0	62.3	59.4	57.3	58.7	59.9	61.5	57.9			
Top Speed [km/h]	62.6	63.3	60.9	57.9	60.0	61.4	63.0	61.2			
Avg. Dist. to Rail [m]	5.8	2.8	3.4	3.3	2.3	1.4	3.7	2.1			
Avg. Stride Freq. [Hz]	2.2	2.4	2.3	2.3	2.3	2.3	2.4	2.4			
Avg. Stride Length [m]	6.3	7.3	7.2	7.0	7.1	7.1	7.0	6.8			



Report Created: Sun 22 June 2025 15:34 GMT+10

No data available at this section

[] Ranking at each section and finish

NA No data available

-:----



Page 4/12



Horse/Jockey Name All's Fair Final Rank 3 Fastest Section Time (Section) Top Speed [km/h] (Section) 65.3 (1400m) Race State Finished



Sunshine CoastProfessional

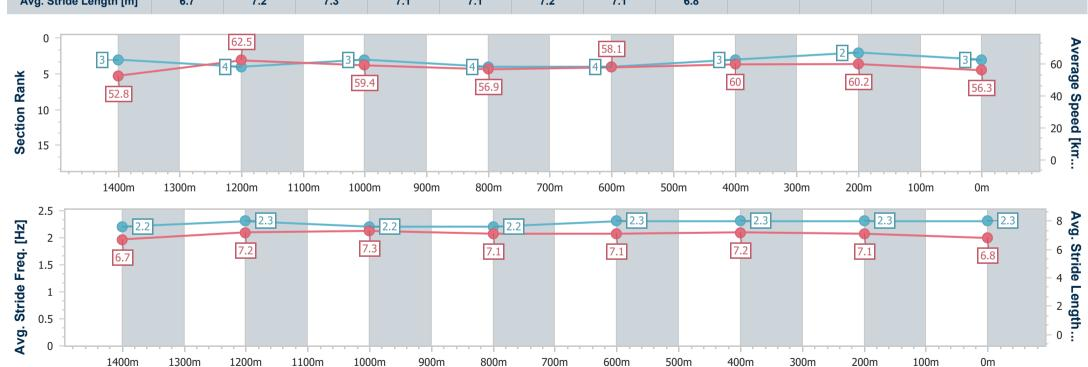
Race 6: NICK & GERRY CLATWORTHY BM68 Handicap - 1600m



22 June 2025 - 15:15

Track Rating: Soft 7, Weather: Overcast, Rail Position: +12m Entire

Section	Overall	1400m	1200m	1000m	800m	600m	400m	200m			
Section Times	1:39.37 [3] (0:13.63)	1:25.74 [3] (0:11.59)	1:14.15 [4] (0:12.17)	1:01.98 [3] (0:12.72)	0:49.26 [4] (0:12.48)	0:36.78 [4] (0:12.01)	0:24.77 [3] (0:11.96)	0:12.81 [2] (0:12.81)			
Average Speed [km/h]	52.8	62.5	59.4	56.9	58.1	60.0	60.2	56.3			
Top Speed [km/h]	64.0	65.3	61.0	58.0	59.1	60.8	61.5	59.3			
Avg. Dist. to Rail [m]	3.2	2.5	2.6	2.3	1.3	0.3	1.8	1.6			
Avg. Stride Freq. [Hz]	2.2	2.3	2.2	2.2	2.3	2.3	2.3	2.3			
Avg. Stride Length [m]	6.7	7.2	7.3	7.1	7.1	7.2	7.1	6.8			



Report Created: Sun 22 June 2025 15:34 GMT+10

No data available at this section

[] Ranking at each section and finish

NA No data available

-0----





Horse/Jockey Name Enterprise Lassie Final Rank 4 Fastest Section Time (Section) 0:11.36 (1400m) Top Speed [km/h] (Section) 65.6 (1400m) Race State Finished



Sunshine CoastProfessional

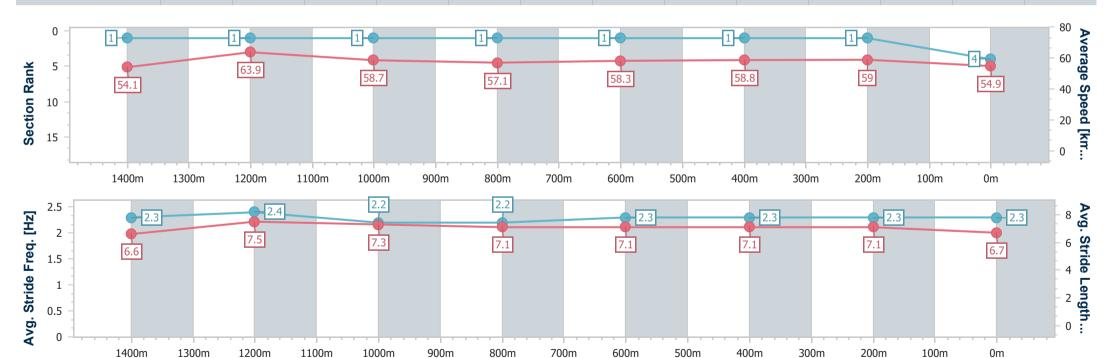
Race 6: NICK & GERRY CLATWORTHY BM68 Handicap - 1600m



22 June 2025 - 15:15

Track Rating: Soft 7, Weather: Overcast, Rail Position: +12m Entire

Section	Overall	1400m	1200m	1000m	800m	600m	400m	200m			
Section Times	1:39.63 [4] (0:13.33)	1:26.30 [1] (0:11.36)	1:14.94 [1] (0:12.31)	1:02.63 [1] (0:12.69)	0:49.94 [1] (0:12.40)	0:37.54 [1] (0:12.17)	0:25.37 [1] (0:12.23)	0:13.14 [1] (0:13.14)			
Average Speed [km/h]	54.1	63.9	58.7	57.1	58.3	58.8	59.0	54.9			
Top Speed [km/h]	64.9	65.6	61.5	57.9	58.9	60.5	60.2	57.3			
Avg. Dist. to Rail [m]	6.2	3.6	2.7	2.2	0.7	0.4	0.2	0.2			
Avg. Stride Freq. [Hz]	2.3	2.4	2.2	2.2	2.3	2.3	2.3	2.3			
Avg. Stride Length [m]	6.6	7.5	7.3	7.1	7.1	7.1	7.1	6.7			



Report Created: Sun 22 June 2025 15:34 GMT+10

[] Ranking at each section and finish

-:--- No data available at this section

NA No data available



Page 6/12



Horse/Jockey Name	Wanda's Outlaw
Final Rank	5
Fastest Section Time (Section)	0:11.54 (1400m)
Top Speed [km/h] (Section)	63.6 (1400m)
Race State	Finished



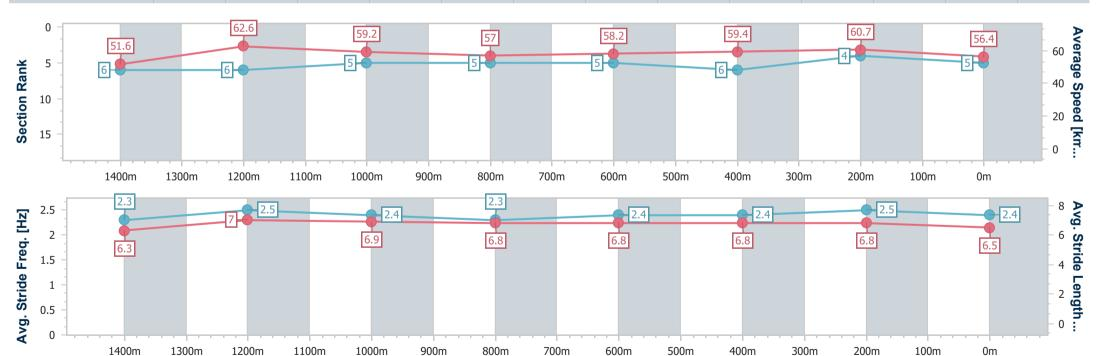
Race 6: NICK & GERRY CLATWORTHY BM68 Handicap - 1600m



22 June 2025 - 15:15

Track Rating: Soft 7, Weather: Overcast, Rail Position: +12m Entire

Section	Overall	1400m	1200m	1000m	800m	600m	400m	200m			
Section Times	1:39.68 [5] (0:13.95)	1:25.73 [6] (0:11.54)	1:14.19 [6] (0:12.18)	1:02.01 [5] (0:12.72)	0:49.29 [5] (0:12.46)	0:36.83 [5] (0:12.21)	0:24.62 [6] (0:11.88)	0:12.74 [4] (0:12.74)			
Average Speed [km/h]	51.6	62.6	59.2	57.0	58.2	59.4	60.7	56.4			
Top Speed [km/h]	62.6	63.6	60.7	57.6	59.2	60.5	61.5	60.0			
Avg. Dist. to Rail [m]	2.4	1.8	1.9	1.9	1.3	1.0	1.9	1.2			
Avg. Stride Freq. [Hz]	2.3	2.5	2.4	2.3	2.4	2.4	2.5	2.4			
Avg. Stride Length [m]	6.3	7.0	6.9	6.8	6.8	6.8	6.8	6.5			



Report Created: Sun 22 June 2025 15:34 GMT+10

[] Ranking at each section and finish

-:--- No data available at this section

NA No data available



Page 7/12



Horse/Jockey Name Final Rank Fastest Section Time (Section) Top Speed [km/h] (Section) Race State Ultimate Outcome 6 6 0:11.57 (1400m) Finished



Sunshine CoastProfessional

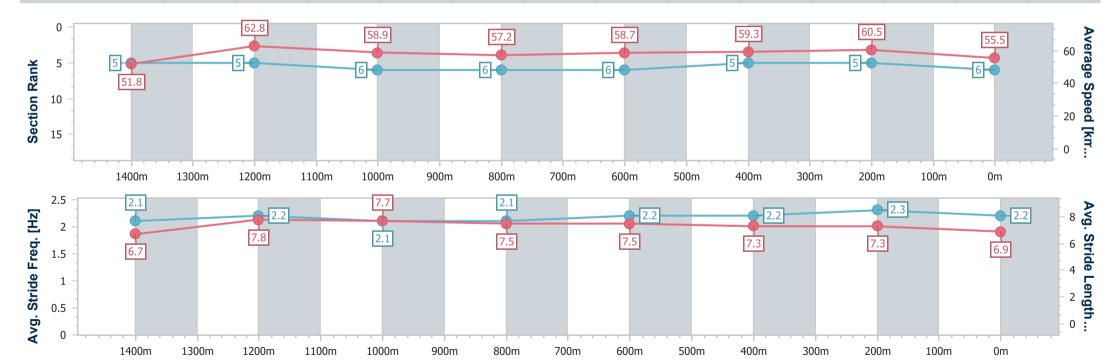
Race 6: NICK & GERRY CLATWORTHY BM68 Handicap - 1600m



22 June 2025 - 15:15

Track Rating: Soft 7, Weather: Overcast, Rail Position: +12m Entire

Section	Overall	1400m	1200m	1000m	800m	600m	400m	200m			
Section Times	1:39.94 [6] (0:13.90)	1:26.04 [5] (0:11.57)	1:14.47 [5] (0:12.24)	1:02.23 [6] (0:12.70)	0:49.53 [6] (0:12.44)	0:37.09 [6] (0:12.20)	0:24.89 [5] (0:11.92)	0:12.97 [5] (0:12.97)			
Average Speed [km/h]	51.8	62.8	58.9	57.2	58.7	59.3	60.5	55.5			
Top Speed [km/h]	63.4	63.6	60.9	57.7	59.6	60.3	61.7	59.0			
Avg. Dist. to Rail [m]	3.1	2.7	3.1	3.4	2.3	0.9	2.2	1.8			
Avg. Stride Freq. [Hz]	2.1	2.2	2.1	2.1	2.2	2.2	2.3	2.2			
Avg. Stride Length [m]	6.7	7.8	7.7	7.5	7.5	7.3	7.3	6.9			



Report Created: Sun 22 June 2025 15:34 GMT+10

[] Ranking at each section and finish

-:--- No data available at this section

NA No data available



Page 8/12



Horse/Jockey Name	Hallside Martini
Final Rank	7
Fastest Section Time (Section)	0:11.62 (1400m)
Top Speed [km/h] (Section)	63.0 (1400m)
Race State	Finished



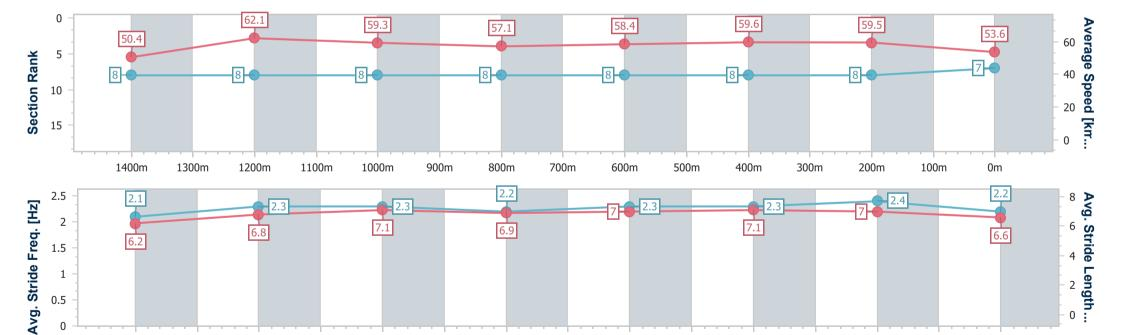
Race 6: NICK & GERRY CLATWORTHY BM68 Handicap - 1600m



22 June 2025 - 15:15

Track Rating: Soft 7, Weather: Overcast, Rail Position: +12m Entire

Section	Overall	1400m	1200m	1000m	800m	600m	400m	200m			
Section Times	1:40.73 [7] (0:14.28)	1:26.45 [8] (0:11.62)	1:14.83 [8] (0:12.15)	1:02.68 [8] (0:12.64)	0:50.04 [8] (0:12.39)	0:37.65 [8] (0:12.12)	0:25.53 [8] (0:12.09)	0:13.44 [8] (0:13.44)			
Average Speed [km/h]	50.4	62.1	59.3	57.1	58.4	59.6	59.5	53.6			
Top Speed [km/h]	62.6	63.0	60.6	57.5	59.3	60.5	60.8	57.2			
Avg. Dist. to Rail [m]	3.7	1.5	1.3	1.1	0.7	0.5	0.9	0.2			
Avg. Stride Freq. [Hz]	2.1	2.3	2.3	2.2	2.3	2.3	2.4	2.2			
Avg. Stride Length [m]	6.2	6.8	7.1	6.9	7.0	7.1	7.0	6.6			



700m

600m

500m

400m

300m

200m

Report Created: Sun 22 June 2025 15:34 GMT+10

1300m

1200m

1100m

1000m

900m

800m

[] Ranking at each section and finish

-:--- No data available at this section

1400m

NA No data available



100m

0m

Page 9/12



Horse/Jockey Name Final Rank Fastest Section Time (Section) Top Speed [km/h] (Section) Race State The Cullinan 8 0:11.75 (1400m) Finished



Sunshine CoastProfessional

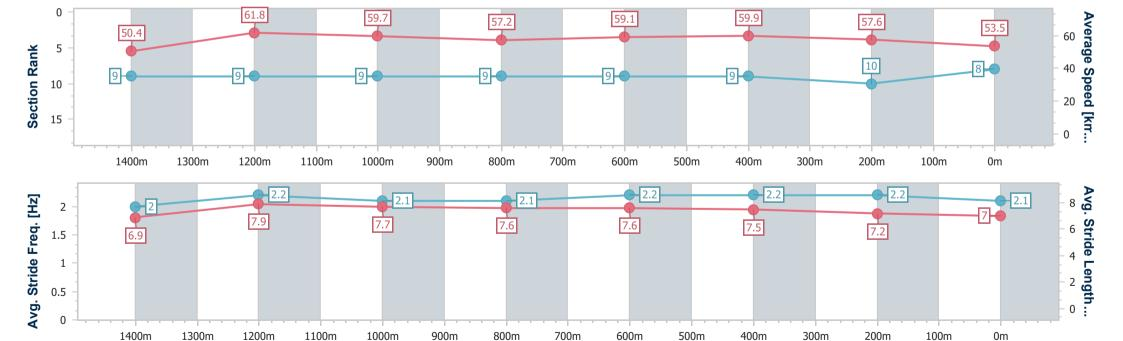
Race 6: NICK & GERRY CLATWORTHY BM68 Handicap - 1600m



22 June 2025 - 15:15

Track Rating: Soft 7, Weather: Overcast, Rail Position: +12m Entire

Section	Overall	1400m	1200m	1000m	800m	600m	400m	200m			
Section Times	1:41.34 [8] (0:14.31)	1:27.03 [9] (0:11.75)	1:15.28 [9] (0:12.09)	1:03.19 [9] (0:12.69)	0:50.50 [9] (0:12.38)	0:38.12 [9] (0:12.19)	0:25.93 [9] (0:12.50)	0:13.43 [10] (0:13.43)			
Average Speed [km/h]	50.4	61.8	59.7	57.2	59.1	59.9	57.6	53.5			
Top Speed [km/h]	61.3	63.4	60.8	57.7	60.9	60.9	59.2	55.8			
Avg. Dist. to Rail [m]	6.9	3.3	3.3	3.2	2.6	2.1	3.6	5.0			
Avg. Stride Freq. [Hz]	2.0	2.2	2.1	2.1	2.2	2.2	2.2	2.1			
Avg. Stride Length [m]	6.9	7.9	7.7	7.6	7.6	7.5	7.2	7.0			



Report Created: Sun 22 June 2025 15:34 GMT+10

[] Ranking at each section and finish

-:--- No data available at this section

NA No data available



Page 10/12



Horse/Jockey Name Final Rank 9 Fastest Section Time (Section) Top Speed [km/h] (Section) Race State Kovanos 9 64.9 (1400m) Finished



Sunshine CoastProfessional

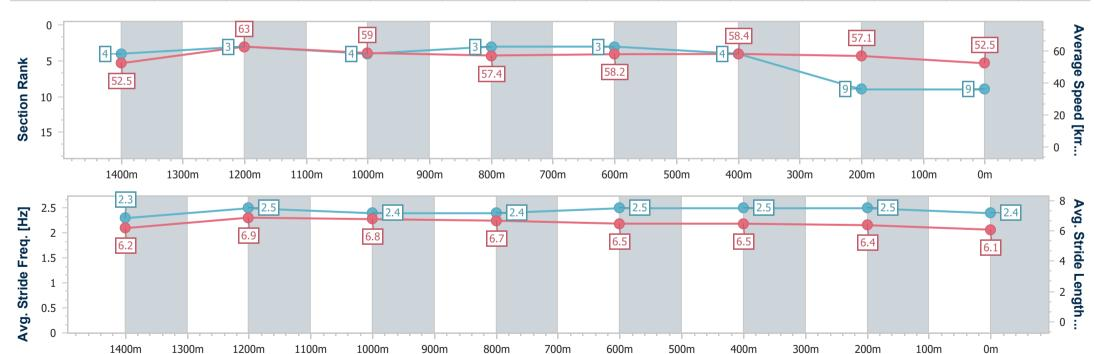
Race 6: NICK & GERRY CLATWORTHY BM68 Handicap - 1600m



22 June 2025 - 15:15

Track Rating: Soft 7, Weather: Overcast, Rail Position: +12m Entire

Section	Overall	1400m	1200m	1000m	800m	600m	400m	200m		
Section Times	1:41.38 [9] (0:13.67)	1:27.71 [4] (0:11.53)	1:16.18 [3] (0:12.25)	1:03.93 [4] (0:12.64)	0:51.29 [3] (0:12.49)	0:38.80 [3] (0:12.43)	0:26.37 [4] (0:12.64)	0:13.73 [9] (0:13.73)		
Average Speed [km/h]	52.5	63.0	59.0	57.4	58.2	58.4	57.1	52.5		
Top Speed [km/h]	64.9	64.9	61.1	58.4	59.2	58.9	58.5	54.8		
Avg. Dist. to Rail [m]	4.4	2.9	2.9	2.9	2.5	1.4	1.9	3.3		
Avg. Stride Freq. [Hz]	2.3	2.5	2.4	2.4	2.5	2.5	2.5	2.4		
Avg. Stride Length [m]	6.2	6.9	6.8	6.7	6.5	6.5	6.4	6.1		



Report Created: Sun 22 June 2025 15:34 GMT+10

[] Ranking at each section and finish

-:--.- No data available at this section

NA No data available



Page 11/12



Horse/Jockey Name	Pasima
Final Rank	10
Fastest Section Time (Section)	0:11.62 (1400m)
Top Speed [km/h] (Section)	65.5 (1400m)
Race State	Finished



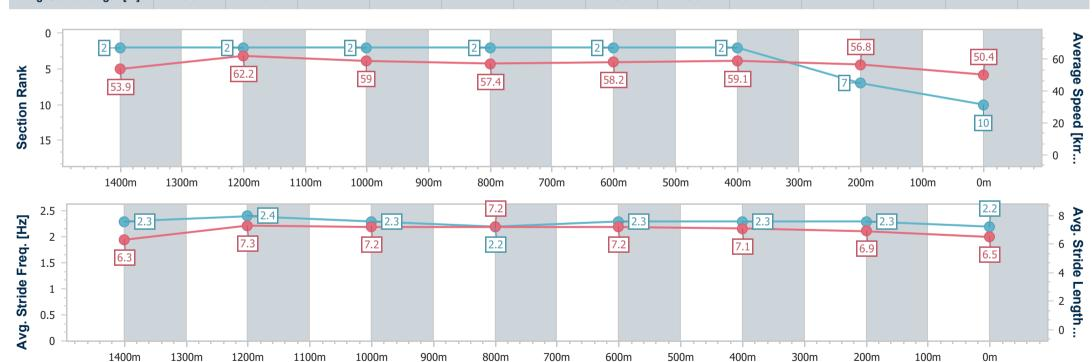
Race 6: NICK & GERRY CLATWORTHY BM68 Handicap - 1600m



22 June 2025 - 15:15

Track Rating: Soft 7, Weather: Overcast, Rail Position: +12m Entire

Section	Overall	1400m	1200m	1000m	800m	600m	400m	200m			
Section Times	1:41.50 [10] (0:13.37)	1:28.13 [2] (0:11.62)	1:16.51 [2] (0:12.26)	1:04.25 [2] (0:12.63)	0:51.62 [2] (0:12.47)	0:39.15 [2] (0:12.24)	0:26.91 [2] (0:12.64)	0:14.27 [7] (0:14.27)			
Average Speed [km/h]	53.9	62.2	59.0	57.4	58.2	59.1	56.8	50.4			
Top Speed [km/h]	64.9	65.5	61.1	57.9	59.1	59.4	58.9	54.5			
Avg. Dist. to Rail [m]	5.1	2.4	2.5	2.4	1.7	0.3	1.6	2.5			
Avg. Stride Freq. [Hz]	2.3	2.4	2.3	2.2	2.3	2.3	2.3	2.2			
Avg. Stride Length [m]	6.3	7.3	7.2	7.2	7.2	7.1	6.9	6.5			



Report Created: Sun 22 June 2025 15:34 GMT+10

[] Ranking at each section and finish

-:--- No data available at this section

NA No data available



Page 12/12



Race 7: STANLEY RIVER THOROUGHBREDS Class 1 Plate - 1200m



22 June 2025 - 15:58

Track Rating: Soft 7, Weather: Overcast, Rail Position: +12m Entire

Section Field		S				Overall 1:13.60 (0:13.72)	1000m 0:59.88 (0:11.41)	800m 0:48.47 (0:11.93)	600m 0:36.54 (0:12.04)	400m 0:24.50 (0:12.07)	200m 0:12.43 (0:12.43)		Last 600m 0:36.54	
Rank	TAB	B Horse/Jockey	Barrier	Top Speed [km/h]	Fastest Section							Margin		Distance Travelled [m]
1	6	KIWI SPIRIT	9	64.0	0:11.51	1:13.60 [1]	0:59.16 [8]	0:47.59 [8]	0:35.81 [7]	0:23.91 [7]	0:12.40 [2]	1:13.60	0:35.81	
		Jag Guthmann-Chester		Overall	400m	(0:14.44)	(0:11.57)	(0:11.78)	(0:11.90)	(0:11.51)	(0:12.40)			
2	10	RETAINER	10	65.7	0:11.49	1:13.85 [2]	0:59.46 [7]	0:47.97 [7]	0:36.05 [8]	0:24.15 [8]	0:12.31 [8]	1.3L	0:36.05	+3
		Kyle Wilson-Taylor		Overall	1000m	(0:14.39)	(0:11.49)	(0:11.92)	(0:11.90)	(0:11.84)	(0:12.31)			
3	2	RICKYTHESTEAMBOAT	3	64.8	0:11.59	1:14.04 [3]	0:59.78 [6]	0:48.19 [6]	0:36.41 [6]	0:24.54 [5]	0:12.65 [5]	2.3L	0:36.41	-4
		Ryan Wiggins		1000m	1000m	(0:14.26)	(0:11.59)	(0:11.78)	(0:11.87)	(0:11.89)	(0:12.65)			
4	8	KETTLEBELL	4	64.9	0:11.49	1:14.12 [4]	1:00.06 [4]	0:48.57 [4]	0:36.76 [4]	0:24.78 [3]	0:12.79 [4]	2.6L	0:36.76	+4
		Dale Smith		1000m	1000m	(0:14.06)	(0:11.49)	(0:11.81)	(0:11.98)	(0:11.99)	(0:12.79)			
5	7	GAGNANTE ENCHERE	7	64.2	0:11.54	1:14.57 [5]	1:00.38 [5]	0:48.84 [5]	0:37.01 [5]	0:25.04 [6]	0:13.17 [7]	5.1L	0:37.01	+5
		Tiffani Brooker		1000m	1000m	(0:14.19)	(0:11.54)	(0:11.83)	(0:11.97)	(0:11.87)	(0:13.17)			
6	9	RED FEATHER BOA	2	64.4	0:11.53	1:14.66 [6]	1:00.81 [3]	0:49.28 [3]	0:37.32 [3]	0:25.28 [4]	0:13.26 [6]	5.5L	0:37.32	+2
		Georgina Cartwright		1000m	1000m	(0:13.85)	(0:11.53)	(0:11.96)	(0:12.04)	(0:12.02)	(0:13.26)			
7	3	SPIRIT OF MAC	1	65.8	0:11.36	1:14.86 [7]	1:01.09 [2]	0:49.73 [1]	0:37.80 [1]	0:25.75 [2]	0:13.65 [3]	6.5L	0:37.80	+1
		Damien Thornton		1000m	1000m	(0:13.77)	(0:11.36)	(0:11.93)	(0:12.05)	(0:12.10)	(0:13.65)			
8	13	DRAVID	6	65.2	0:11.46	1:15.20 [8]	1:01.48 [1]	0:50.02 [2]	0:38.12 [2]	0:26.10 [1]	0:14.03 [1]	8.5L	0:38.12	+5
		Cobi Vitler		Overall	1000m	(0:13.72)	(0:11.46)	(0:11.90)	(0:12.02)	(0:12.07)	(0:14.03)			

Scratched: Lone Artist (#12), Dashing Basics (#4), Adranos (#1), Cherish The Day (#11), Ashilla (#17), Hazey Hill (#16), Materialist (#14), Hey Chardonnay (#15), Hoffman (#5)

Report Created: Sun 22 June 2025 16:38 GMT+10 (Note: Timing is based on position data)

[] Ranking at each section and finish .:-..- No data available at this section

NA

No data available at this section.

No data available

SCN Saddle cloth number
DNF Did not finish
DNT Did not track





Horse/Jockey Name Final Rank Fastest Section Time (Section) Top Speed [km/h] (Section) Race State Kiwi Spirit 1 64.0 (Overall) Finished



Sunshine CoastProfessional

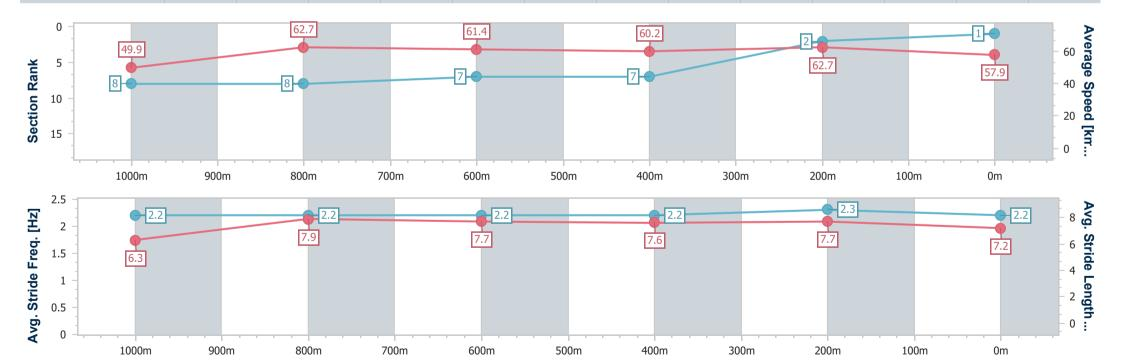
Race 7: STANLEY RIVER THOROUGHBREDS Class 1 Plate - 1200m



22 June 2025 - 15:58

Track Rating: Soft 7, Weather: Overcast, Rail Position: +12m Entire

Section	Overall	1000m	800m	600m	400m	200m
Section	Overall	1000m	ouum	600M	400M	200M
Section Times	1:13.60 [1] (0:14.44)	0:59.16 [8] (0:11.57)	0:47.59 [8] (0:11.78)	0:35.81 [7] (0:11.90)	0:23.91 [7] (0:11.51)	0:12.40 [2] (0:12.40)
Average Speed [km/h]	49.9	62.7	61.4	60.2	62.7	57.9
Top Speed [km/h]	64.0	63.2	62.2	61.5	63.7	60.8
Avg. Dist. to Rail [m]	5.4	1.7	0.6	0.2	0.7	1.2
Avg. Stride Freq. [Hz]	2.2	2.2	2.2	2.2	2.3	2.2
Avg. Stride Length [m]	6.3	7.9	7.7	7.6	7.7	7.2



Report Created: Sun 22 June 2025 16:38 GMT+10

[] Ranking at each section and finish

-:--- No data available at this section

NA No data available





Horse/Jockey Name	Retainer
Final Rank	2
Fastest Section Time (Section)	0:11.49 (1000m)
Top Speed [km/h] (Section)	65.7 (Overall)
Paca State	Finished



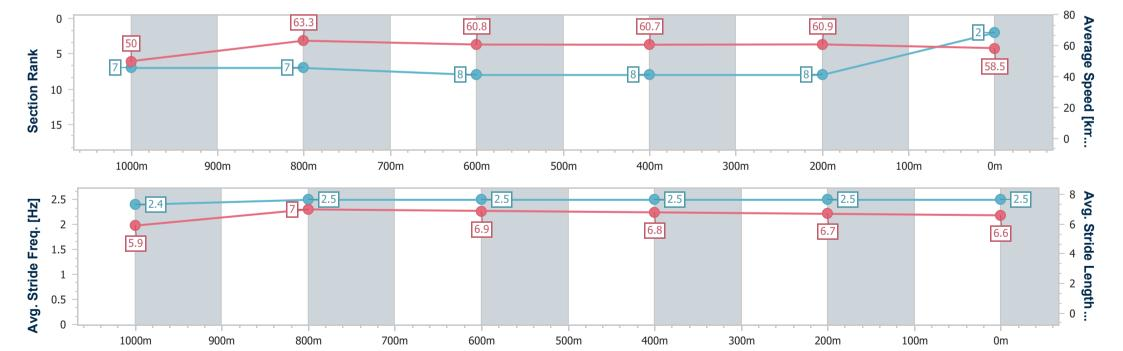
Race 7: STANLEY RIVER THOROUGHBREDS Class 1 Plate - 1200m



22 June 2025 - 15:58

Track Rating: Soft 7, Weather: Overcast, Rail Position: +12m Entire

Section	Overall	1000m	800m	600m	400m	200m			
Section Times	1:13.85 [2] (0:14.39)	0:59.46 [7] (0:11.49)	0:47.97 [7] (0:11.92)	0:36.05 [8] (0:11.90)	0:24.15 [8] (0:11.84)	0:12.31 [8] (0:12.31)			
Average Speed [km/h]	50.0	63.3	60.8	60.7	60.9	58.5			
Top Speed [km/h]	65.7	65.4	63.0	61.0	61.9	60.0			
Avg. Dist. to Rail [m]	7.2	3.1	1.4	0.5	2.1	0.8			
Avg. Stride Freq. [Hz]	2.4	2.5	2.5	2.5	2.5	2.5			
Avg. Stride Length [m]	5.9	7.0	6.9	6.8	6.7	6.6			



Report Created: Sun 22 June 2025 16:38 GMT+10

[] Ranking at each section and finish

-:--- No data available at this section

NA No data available





Horse/Jockey Name	Rickythesteamboat
Final Rank	3
Fastest Section Time (Section)	0:11.59 (1000m)
Top Speed [km/h] (Section)	64.8 (1000m)
Race State	Finished



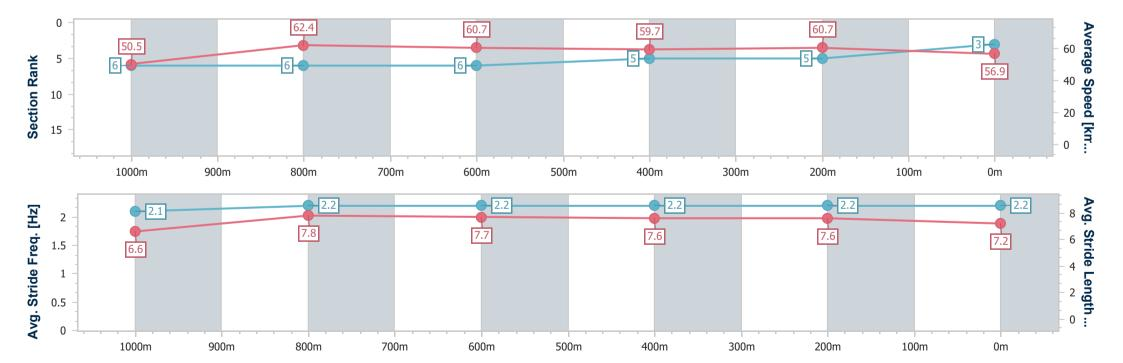
Race 7: STANLEY RIVER THOROUGHBREDS Class 1 Plate - 1200m



22 June 2025 - 15:58

Track Rating: Soft 7, Weather: Overcast, Rail Position: +12m Entire

Section	Overall	1000m	800m	600m	400m	200m
Section Times	1:14.04 [3] (0:14.26)	0:59.78 [6] (0:11.59)	0:48.19 [6] (0:11.78)	0:36.41 [6] (0:11.87)	0:24.54 [5] (0:11.89)	0:12.65 [5] (0:12.65)
Average Speed [km/h]	50.5	62.4	60.7	59.7	60.7	56.9
Top Speed [km/h]	63.7	64.8	62.0	60.7	61.6	59.5
Avg. Dist. to Rail [m]	2.6	1.9	1.1	2.7	1.0	3.4
Avg. Stride Freq. [Hz]	2.1	2.2	2.2	2.2	2.2	2.2
Avg. Stride Length [m]	6.6	7.8	7.7	7.6	7.6	7.2



Report Created: Sun 22 June 2025 16:38 GMT+10

[] Ranking at each section and finish

-:--- No data available at this section

NA No data available



Page 4/9



Horse/Jockey Name Final Rank Fastest Section Time (Section) Top Speed [km/h] (Section) Race State Kettlebell 4 0:11.49 (1000m) 64.9 (1000m) Finished



Sunshine CoastProfessional

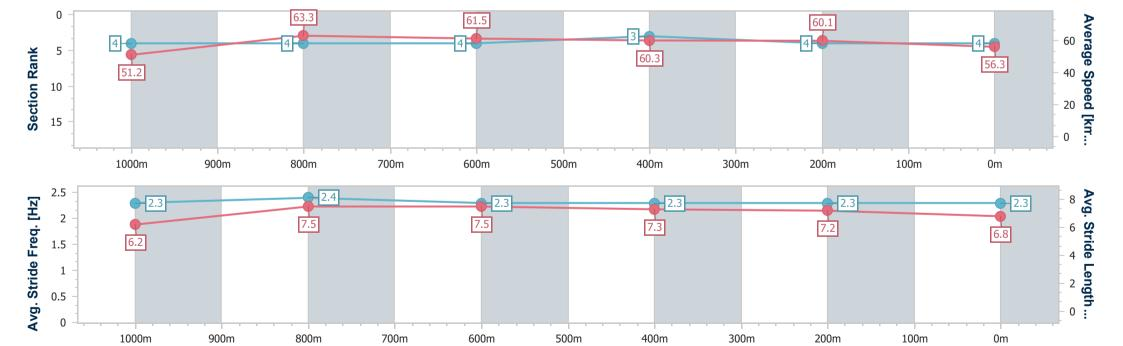
Race 7: STANLEY RIVER THOROUGHBREDS Class 1 Plate - 1200m



22 June 2025 - 15:58

Track Rating: Soft 7, Weather: Overcast, Rail Position: +12m Entire

Section	Overall	1000m	800m	600m	400m	200m
Section Times	1:14.12 [4] (0:14.06)	1:00.06 [4] (0:11.49)	0:48.57 [4] (0:11.81)	0:36.76 [4] (0:11.98)	0:24.78 [3] (0:11.99)	0:12.79 [4] (0:12.79)
Average Speed [km/h]	51.2	63.3	61.5	60.3	60.1	56.3
Top Speed [km/h]	64.0	64.9	62.6	61.1	61.0	59.3
Avg. Dist. to Rail [m]	4.2	2.9	1.5	0.9	2.4	4.4
Avg. Stride Freq. [Hz]	2.3	2.4	2.3	2.3	2.3	2.3
Avg. Stride Length [m]	6.2	7.5	7.5	7.3	7.2	6.8



Report Created: Sun 22 June 2025 16:38 GMT+10

[] Ranking at each section and finish

-:--- No data available at this section

NA No data available





Horse/Jockey Name Final Rank 5 Fastest Section Time (Section) Top Speed [km/h] (Section) Race State Gagnante Enchere 5 0:11.54 (1000m) 64.2 (1000m) Finished



Sunshine CoastProfessional

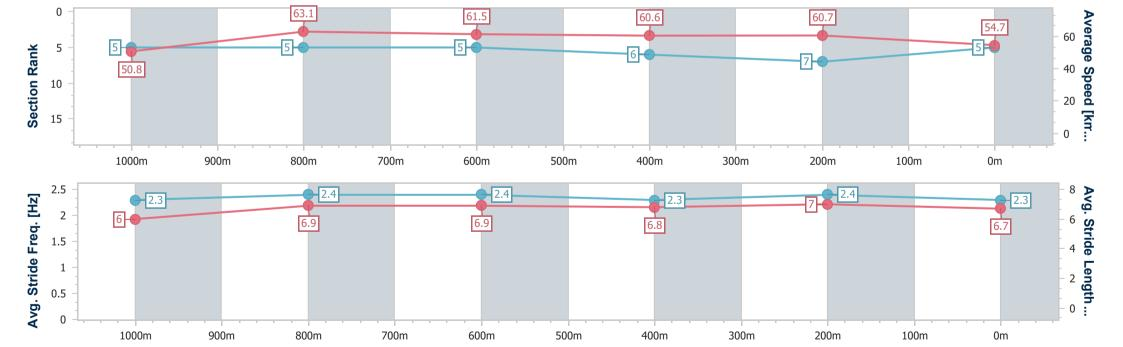
Race 7: STANLEY RIVER THOROUGHBREDS Class 1 Plate - 1200m



22 June 2025 - 15:58

Track Rating: Soft 7, Weather: Overcast, Rail Position: +12m Entire

Section	Overall	1000m	800m	600m	400m	200m			
Section Times	1:14.57 [5] (0:14.19)	1:00.38 [5] (0:11.54)	0:48.84 [5] (0:11.83)	0:37.01 [5] (0:11.97)	0:25.04 [6] (0:11.87)	0:13.17 [7] (0:13.17)			
Average Speed [km/h]	50.8	63.1	61.5	60.6	60.7	54.7			
Top Speed [km/h]	63.2	64.2	62.2	61.1	61.7	58.2			
Avg. Dist. to Rail [m]	6.5	3.8	2.3	1.3	2.8	4.8			
Avg. Stride Freq. [Hz]	2.3	2.4	2.4	2.3	2.4	2.3			
Avg. Stride Length [m]	6.0	6.9	6.9	6.8	7.0	6.7			



Report Created: Sun 22 June 2025 16:38 GMT+10

[] Ranking at each section and finish

-:--- No data available at this section

NA No data available



Page 6/9



Horse/Jockey Name Red Feather Boa Final Rank 6 Fastest Section Time (Section) 0:11.53 (1000m) Top Speed [km/h] (Section) 64.4 (1000m) Race State Finished



Sunshine CoastProfessional

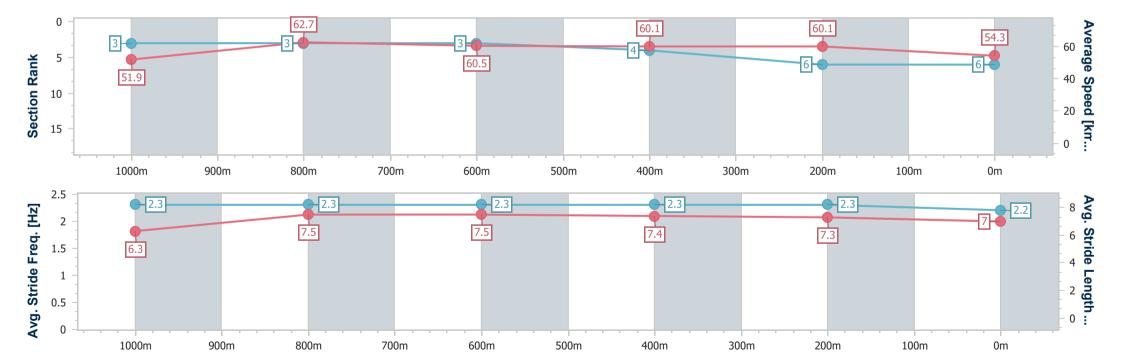
Race 7: STANLEY RIVER THOROUGHBREDS Class 1 Plate - 1200m



22 June 2025 - 15:58

Track Rating: Soft 7, Weather: Overcast, Rail Position: +12m Entire

Section	Overall	1000m	800m	600m	400m	200m
Section Times	1:14.66 [6] (0:13.85)	1:00.81 [3] (0:11.53)	0:49.28 [3] (0:11.96)	0:37.32 [3] (0:12.04)	0:25.28 [4] (0:12.02)	0:13.26 [6] (0:13.26)
Average Speed [km/h]	51.9	62.7	60.5	60.1	60.1	54.3
Top Speed [km/h]	63.9	64.4	61.6	60.9	61.0	56.6
Avg. Dist. to Rail [m]	3.2	1.9	1.1	0.9	1.2	1.8
Avg. Stride Freq. [Hz]	2.3	2.3	2.3	2.3	2.3	2.2
Avg. Stride Length [m]	6.3	7.5	7.5	7.4	7.3	7.0



Report Created: Sun 22 June 2025 16:38 GMT+10

[] Ranking at each section and finish

-:--- No data available at this section

NA No data available



Page 7/9



Horse/Jockey Name Spirit Of Mac Final Rank 7 Fastest Section Time (Section) 0:11.36 (1000m) Top Speed [km/h] (Section) 65.8 (1000m) Race State Finished



Sunshine CoastProfessional

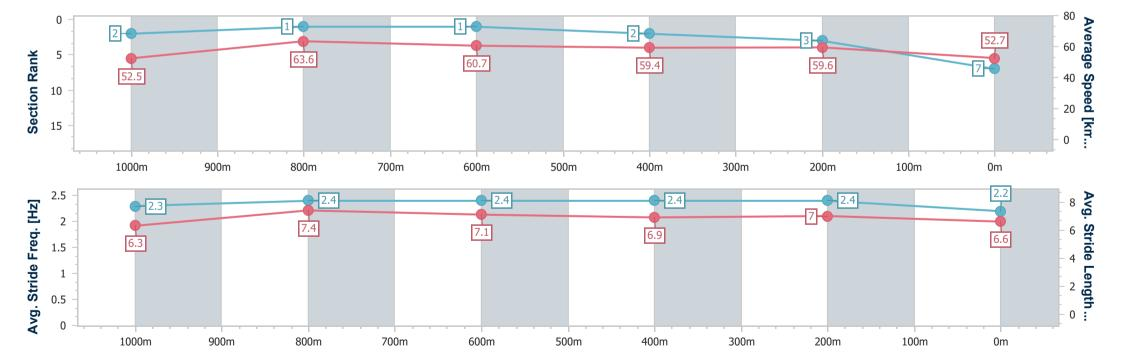
Race 7: STANLEY RIVER THOROUGHBREDS Class 1 Plate - 1200m



22 June 2025 - 15:58

Track Rating: Soft 7, Weather: Overcast, Rail Position: +12m Entire

Section	Overall	1000m	800m	600m	400m	200m
Section Times	1:14.86 [7] (0:13.77)	1:01.09 [2] (0:11.36)	0:49.73 [1] (0:11.93)	0:37.80 [1] (0:12.05)	0:25.75 [2] (0:12.10)	0:13.65 [3] (0:13.65)
verage Speed [km/h]	52.5	63.6	60.7	59.4	59.6	52.7
Top Speed [km/h]	65.5	65.8	62.0	60.4	61.6	57.1
Avg. Dist. to Rail [m]	3.7	2.3	1.0	0.8	1.4	1.4
Avg. Stride Freq. [Hz]	2.3	2.4	2.4	2.4	2.4	2.2
Avg. Stride Length [m]	6.3	7.4	7.1	6.9	7.0	6.6



Report Created: Sun 22 June 2025 16:38 GMT+10

[] Ranking at each section and finish

-:--- No data available at this section

NA No data available



Page 8/9



Horse/Jockey Name Final Rank Fastest Section Time (Section) Top Speed [km/h] (Section) Race State Dravid 8 0:11.46 (1000m) Finished



Sunshine CoastProfessional

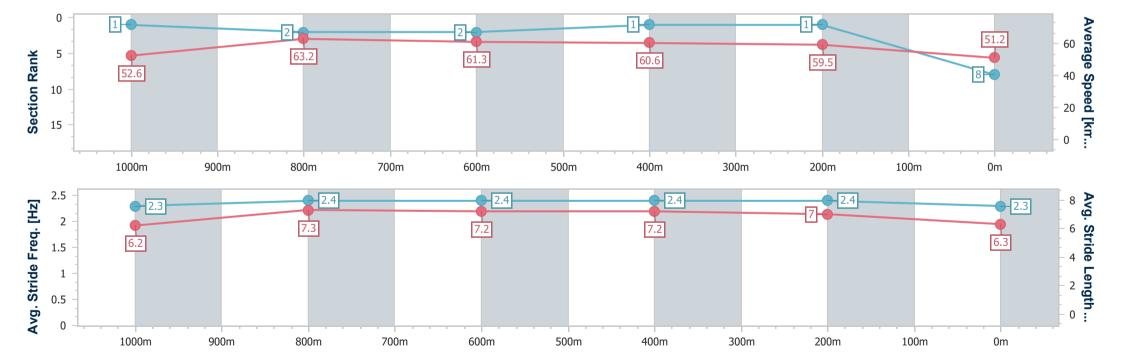
Race 7: STANLEY RIVER THOROUGHBREDS Class 1 Plate - 1200m



22 June 2025 - 15:58

Track Rating: Soft 7, Weather: Overcast, Rail Position: +12m Entire

Section	Overall	1000m	800m	600m	400m	200m
Section Times	1:15.20 [8] (0:13.72)	1:01.48 [1] (0:11.46)	0:50.02 [2] (0:11.90)	0:38.12 [2] (0:12.02)	0:26.10 [1] (0:12.07)	0:14.03 [1] (0:14.03)
Average Speed [km/h]	52.6	63.2	61.3	60.6	59.5	51.2
Top Speed [km/h]	65.2	65.0	61.7	60.9	61.2	56.6
Avg. Dist. to Rail [m]	5.2	2.8	2.2	1.7	1.8	2.9
Avg. Stride Freq. [Hz]	2.3	2.4	2.4	2.4	2.4	2.3
Avg. Stride Length [m]	6.2	7.3	7.2	7.2	7.0	6.3



Report Created: Sun 22 June 2025 16:38 GMT+10

[] Ranking at each section and finish

-:--- No data available at this section

NA No data available



Page 9/9



Race 8: TAB BM65 Handicap - 1300m

22 June 2025 - 16:35



Track Rating: Heavy 8, Weather: Overcast, Rail Position: +12m Entire

Sectio Field 1		5				Overall 1:22.58 (0:07.92)	1200m 1:14.66 (0:11.33)	1000m 1:03.33 (0:11.72)	800m 0:51.61 (0:12.50)	600m 0:39.11 (0:12.65)	400m 0:26.46 (0:12.80)	Last 600m 0:39.11	
Rank	TAB	B Horse/Jockey	Barrier	Top Speed [km/h]	Fastest Section								Distance Travelled [m]
1	3	GOOD LIEUTENANT	3	64.8	0:08.01	1:22.58 [1]	1:14.57 [2]	1:03.20 [2]	0:51.40 [2]	0:39.03 [2]	0:26.43 [2]	0:39.03	
		Angela Jones		1200m	Overall	(0:08.01)	(0:11.37)	(0:11.80)	(0:12.37)	(0:12.60)	(0:12.79)		
2	13	TURBULENT	2	64.4	0:08.63	1:22.89 [2]	1:14.26 [9]	1:02.78 [8]	0:51.06 [8]	0:38.74 [8]	0:26.02 [8]	0:38.74	-1
		Dale Smith		1200m	Overall	(0:08.63)	(0:11.48)	(0:11.72)	(0:12.32)	(0:12.72)	(0:12.53)		
3	10	UMETINI	1	64.3	0:08.25	1:22.98 [3]	1:14.73 [7]	1:03.24 [7]	0:51.51 [5]	0:39.07 [5]	0:26.32 [5]	0:39.07	-1
		Taylor Marshall		1200m	Overall	(0:08.25)	(0:11.49)	(0:11.73)	(0:12.44)	(0:12.75)	(0:12.77)		
4	15	FAMOUS PEDRILLE	5	65.0	0:07.92	1:23.01 [4]	1:15.09 [1]	1:03.76 [1]	0:52.04 [1]	0:39.54 [1]	0:26.89 [1]	0:39.54	+1
		Brandon Lerena		1200m	Overall	(0:07.92)	(0:11.33)	(0:11.72)	(0:12.50)	(0:12.65)	(0:12.80)		
5	12	YES TO EXCESS	4	64.0	0:08.14	1:23.03 [5]	1:14.89 [5]	1:03.51 [3]	0:51.67 [4]	0:39.24 [4]	0:26.51 [4]	0:39.24	+1
		Cobi Vitler		1200m	Overall	(0:08.14)	(0:11.38)	(0:11.84)	(0:12.43)	(0:12.73)	(0:12.82)		
6	4	PERSEVERE	7	63.3	0:08.59	1:23.30 [6]	1:14.71 [8]	1:03.15 [9]	0:51.27 [9]	0:38.77 [9]	0:25.77 [9]	0:38.77	+1
		Montana Philpot		1200m	Overall	(0:08.59)	(0:11.56)	(0:11.88)	(0:12.50)	(0:13.00)	(0:12.39)		
7	1	FIGHTING IDOL	8	64.0	0:08.03	1:23.54 [7]	1:15.51 [3]	1:03.97 [5]	0:51.89 [6]	0:39.47 [7]	0:26.70 [6]	0:39.47	+7
		Chelsea Baker		1200m	Overall	(0:08.03)	(0:11.54)	(0:12.08)	(0:12.42)	(0:12.77)	(0:12.67)		
8	5	LIMERO	6	63.5	0:08.18	1:25.12 [8]	1:16.94 [6]	1:05.47 [6]	0:53.46 [7]	0:41.10 [6]	0:28.26 [7]	0:41.10	+0
		Kyle Wilson-Taylor		1200m	Overall	(0:08.18)	(0:11.47)	(0:12.01)	(0:12.36)	(0:12.84)	(0:13.02)		
9	11	PROVANCE	9	64.7	0:08.07	1:25.29 [9]	1:17.22 [4]	1:05.75 [4]	0:54.01 [3]	0:41.64 [3]	0:28.98 [3]	0:41.64	+3
		Jag Guthmann-Chester		1200m	Overall	(0:08.07)	(0:11.47)	(0:11.74)	(0:12.37)	(0:12.66)	(0:13.31)		

Scratched: Araminta (#17), Malarina (#16), Poseidon Ruler (#2), Kiwi Spirit (#14), Better Be Nordy (#6), Sujeed (#9), Fourth Spargo (#7), Rocketeer Girl (#8)

Report Created: Sun 22 June 2025 17:01 GMT+10 (Note: Timing is based on position data)

[] Ranking at each section and finish .:-..- No data available at this section

NA No data available

SCN Saddle cloth number
DNF Did not finish
DNT Did not track





Race 8: TAB BM65 Handicap - 1300m



22 June 2025 - 16:35

Track Rating: Heavy 8, Weather: Overcast, Rail Position: +12m Entire

 Section
 200m
 Last 600m

 Field Times
 0:13.66 (0:13.66)
 0:39.11

Rank TAB Horse/Jockey Barrier Top Speed Fastest Section Section							(0.13.00)			
Angela Jones 1200m Overall (0:13.64) 2 13 TURBULENT 2 64.4 0:08.63 0:13.49 [4] 1.8L Dale Smith 1200m Overall (0:13.49) 3 10 UMETINI 1 64.3 0:08.25 0:13.55 [5] 2.2L Taylor Marshall 1200m Overall (0:13.55) 4 15 FAMOUS PEDRILLE 5 65.0 0:07.92 0:14.09 [1] 2.3L Brandon Lerena 1200m Overall (0:14.09) 5 12 YES TO EXCESS 4 64.0 0:08.14 0:13.69 [3] 2.4L Cobi Vitler 1200m Overall (0:13.69) 6 4 PERSEVERE 7 63.3 0:08.59 0:13.38 [9] Montana Philpot 1200m Overall (0:13.08) 7 1 FIGHTING IDOL 8 64.0 0:08.03 0:14.03 [6] 5.2L Chelsea Baker 1200m Overall (0:14.03) 8 5 LIMERO 6 63.5 0:08.18 0:15.24 [8] 14.5L Kyle Wilson-Taylor 9 64.7 0:08.07 0:15.67 [7] 15.5L	Rank	TAB	B Horse/Jockey	Barrier				Margin		Distance Travelled [m]
2 13 TURBULENT Dale Smith 2 64.4 0:08.63 0:13.49 [4] 1.8L 3 10 UMETINI Taylor Marshall 1 64.3 0:08.25 0:13.55 [5] 2.2L 4 15 FAMOUS PEDRILLE Brandon Lerena 5 65.0 0:07.92 0:14.09 [1] 2.3L 5 12 YES TO EXCESS 4 64.0 0:08.14 0:13.69 [3] 2.4L Cobi Vitler 1200m Overall (0:13.69) 3.9L 6 4 PERSEVERE PARSEVERE PA	1	3	GOOD LIEUTENANT	3	64.8	0:08.01	0:13.64 [2]	1:22.58	0:39.03	
Dale Smith 1200m Overall (0:13.49)			Angela Jones		1200m	Overall	(0:13.64)			
3 10 UMETINI Taylor Marshall 1 64.3 0:08.25 0:13.55 [5] 2.2L 4 15 FAMOUS PEDRILLE Brandon Lerena 5 65.0 0:07.92 0:14.09 [1] 2.3L 5 12 YES TO EXCESS 4 64.0 0:08.14 0:13.69 [3] 2.4L Cobi Vitler 1200m Overall (0:13.69) 0:13.38 [9] 3.9L Montana Philpot 1200m Overall (0:13.38) 3.9L 7 1 FIGHTING IDOL 8 64.0 0:08.03 0:14.03 [6] 5.2L Chelsea Baker 1200m Overall (0:14.03) 14.5L Kyle Wilson-Taylor 1200m Overall (0:15.24) 9 11 PROVANCE 9 64.7 0:08.07 0:15.67 [7] 15.5L	2	13	TURBULENT	2	64.4	0:08.63	0:13.49 [4]	1.8L	0:38.74	-1
Taylor Marshall 1200m Overall (0:13.55) 4 15 FAMOUS PEDRILLE 5 65.0 0:07.92 0:14.09 [1] 2.3L Brandon Lerena 1200m Overall (0:14.09) 5 12 YES TO EXCESS 4 64.0 0:08.14 0:13.69 [3] 2.4L Cobi Vitler 1200m Overall (0:13.69) 6 4 PERSEVERE 7 63.3 0:08.59 0:13.38 [9] Montana Philpot 1200m Overall (0:13.38) 7 1 FIGHTING IDOL 8 64.0 0:08.03 0:14.03 [6] 5.2L Chelsea Baker 1200m Overall (0:14.03) 8 5 LIMERO 6 63.5 0:08.18 0:15.24 [8] 14.5L Kyle Wilson-Taylor 1200m Overall (0:15.24) 9 11 PROVANCE 9 64.7 0:08.07 0:15.67 [7] 15.5L			Dale Smith		1200m	Overall	(0:13.49)			
4 15 FAMOUS PEDRILLE 5 65.0 0:07.92 0:14.09 [1] 2.3L Brandon Lerena 1200m Overall (0:14.09) 5 12 YES TO EXCESS 4 64.0 0:08.14 0:13.69 [3] 2.4L Cobi Vitler 1200m Overall (0:13.69) 6 4 PERSEVERE AMONTAN Philpot 7 63.3 0:08.59 0:13.38 [9] 3.9L Montana Philpot 1200m Overall (0:13.38) 0:14.03 [6] 5.2L Chelsea Baker 1200m Overall (0:14.03) 0:014.03 8 5 LIMERO AMONTANIOR 6 63.5 0:08.18 0:15.24 [8] 14.5L Kyle Wilson-Taylor 1200m Overall (0:15.24) 9 11 PROVANCE 9 64.7 0:08.07 0:15.67 [7] 15.5L	3	10	UMETINI	1	64.3	0:08.25	0:13.55 [5]	2.2L	0:39.07	-1
Brandon Lerena 1200m Overall (0:14.09) 5 12 YES TO EXCESS 4 64.0 0:08.14 0:13.69 [3] 2.4L Cobi Vitler 1200m Overall (0:13.69) 6 4 PERSEVERE 7 63.3 0:08.59 0:13.38 [9] Montana Philpot 1200m Overall (0:13.38) 7 1 FIGHTING IDOL 8 64.0 0:08.03 0:14.03 [6] 5.2L Chelsea Baker 1200m Overall (0:14.03) 8 5 LIMERO 6 63.5 0:08.18 0:15.24 [8] 14.5L Kyle Wilson-Taylor 1200m Overall (0:15.24) 9 11 PROVANCE 9 64.7 0:08.07 0:15.67 [7] 15.5L			Taylor Marshall		1200m	Overall	(0:13.55)			
5 12 YES TO EXCESS 4 64.0 0:08.14 0:13.69 [3] 2.4L Cobi Vitler 1200m Overall (0:13.69) 6 4 PERSEVERE 7 63.3 0:08.59 0:13.38 [9] 3.9L Montana Philpot 1200m Overall (0:13.38) 0:14.03 [6] 5.2L Chelsea Baker 1200m Overall (0:14.03) 8 5 LIMERO 6 63.5 0:08.18 0:15.24 [8] 14.5L Kyle Wilson-Taylor 1200m Overall (0:15.24) 9 11 PROVANCE 9 64.7 0:08.07 0:15.67 [7] 15.5L	4	15	FAMOUS PEDRILLE	5	65.0	0:07.92	0:14.09 [1]	2.3L	0:39.54	+1
Cobi Vitler 1200m Overall (0:13.69) 6 4 PERSEVERE 7 63.3 0:08.59 0:13.38 [9] 3.9L Montana Philpot 1200m Overall (0:13.38) 7 1 FIGHTING IDOL 8 64.0 0:08.03 0:14.03 [6] 5.2L Chelsea Baker 1200m Overall (0:14.03) 8 5 LIMERO 6 63.5 0:08.18 0:15.24 [8] 14.5L Kyle Wilson-Taylor 1200m Overall (0:15.24) 9 11 PROVANCE 9 64.7 0:08.07 0:15.67 [7] 15.5L			Brandon Lerena		1200m	Overall	(0:14.09)			
6 4 PERSEVERE 7 63.3 0:08.59 0:13.38 [9] 3.9L Montana Philpot 1200m Overall (0:13.38) 7 1 FIGHTING IDOL 8 64.0 0:08.03 0:14.03 [6] 5.2L Chelsea Baker 1200m Overall (0:14.03) 8 5 LIMERO 6 63.5 0:08.18 0:15.24 [8] 14.5L Kyle Wilson-Taylor 1200m Overall (0:15.24) 9 11 PROVANCE 9 64.7 0:08.07 0:15.67 [7] 15.5L	5	12	YES TO EXCESS	4	64.0	0:08.14	0:13.69 [3]	2.4L	0:39.24	+1
Montana Philpot 1200m Overall (0:13.38) 7 1 FIGHTING IDOL 8 64.0 0:08.03 0:14.03 [6] 5.2L Chelsea Baker 1200m Overall (0:14.03) 8 5 LIMERO 6 63.5 0:08.18 0:15.24 [8] 14.5L Kyle Wilson-Taylor 1200m Overall (0:15.24) 9 11 PROVANCE 9 64.7 0:08.07 0:15.67 [7] 15.5L			Cobi Vitler		1200m	Overall	(0:13.69)			
7 1 FIGHTING IDOL 8 64.0 0:08.03 0:14.03 [6] 5.2L Chelsea Baker 1200m Overall (0:14.03) 8 5 LIMERO 6 63.5 0:08.18 0:15.24 [8] 14.5L Kyle Wilson-Taylor 1200m Overall (0:15.24) 9 11 PROVANCE 9 64.7 0:08.07 0:15.67 [7] 15.5L	6	4	PERSEVERE	7	63.3	0:08.59	0:13.38 [9]	3.9L	0:38.77	+1
Chelsea Baker 1200m Overall (0:14.03) 8			Montana Philpot		1200m	Overall	(0:13.38)			
8 5 LIMERO 6 63.5 0:08.18 0:15.24 [8] 14.5L Kyle Wilson-Taylor 1200m Overall (0:15.24) 9 11 PROVANCE 9 64.7 0:08.07 0:15.67 [7] 15.5L	7	1	FIGHTING IDOL	8	64.0	0:08.03	0:14.03 [6]	5.2L	0:39.47	+7
Kyle Wilson-Taylor 1200m Overall (0:15.24) 9 11 PROVANCE 9 64.7 0:08.07 0:15.67 [7] 15.5L			Chelsea Baker		1200m	Overall	(0:14.03)			
9 11 PROVANCE 9 64.7 0:08.07 0:15.67 [7] 15.5L	8	5	LIMERO	6	63.5	0:08.18	0:15.24 [8]	14.5L	0:41.10	+0
			Kyle Wilson-Taylor		1200m	Overall	(0:15.24)			
Jag Guthmann-Chester 1200m Overall (0:15.67)	9	11	PROVANCE	9	64.7	0:08.07	0:15.67 [7]	15.5L	0:41.64	+3
12000 (01000)			Jag Guthmann-Chester		1200m	Overall	(0:15.67)			

Scratched: Araminta (#17), Malarina (#16), Poseidon Ruler (#2), Kiwi Spirit (#14), Better Be Nordy (#6), Sujeed (#9), Fourth Spargo (#7), Rocketeer Girl (#8)

Report Created: Sun 22 June 2025 17:01 GMT+10 (Note: Timing is based on position data)

[] Ranking at each section and finish .:-..- No data available at this section

NA

No data available at this s

SCN Saddle cloth number
DNF Did not finish
DNT Did not track





Horse/Jockey Name Good Lieutenant Final Rank 1 Fastest Section Time (Section) 0:08.01 (Overall) Top Speed [km/h] (Section) 64.8 (1200m) Race State Finished



Sunshine CoastProfessional

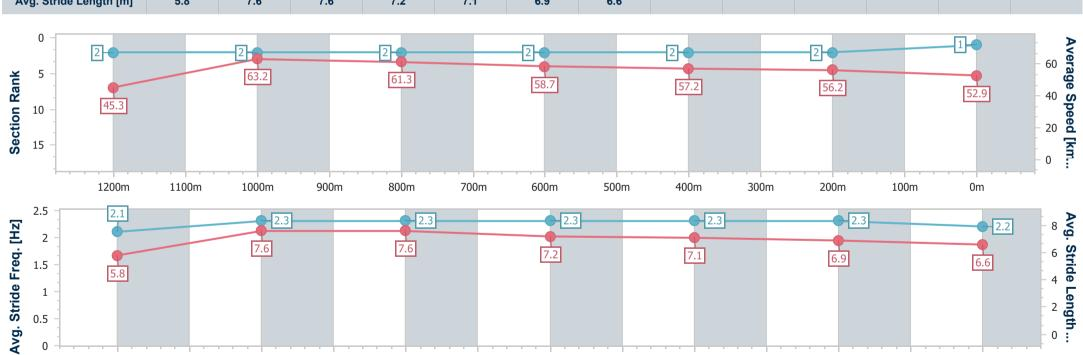
Race 8: TAB BM65 Handicap - 1300m



22 June 2025 - 16:35

Track Rating: Heavy 8, Weather: Overcast, Rail Position: +12m

Section	Overall	1200m	1000m	800m	600m	400m	200m	
Section Times	1:22.58 [1] (0:08.01)	1:14.57 [2] (0:11.37)	1:03.20 [2] (0:11.80)	0:51.40 [2] (0:12.37)	0:39.03 [2] (0:12.60)	0:26.43 [2] (0:12.79)	0:13.64 [2] (0:13.64)	
Average Speed [km/h]	45.3	63.2	61.3	58.7	57.2	56.2	52.9	
Top Speed [km/h]	60.5	64.8	63.4	59.8	57.7	57.5	55.3	
Avg. Dist. to Rail [m]	3.5	1.9	1.8	1.1	0.3	0.9	0.5	
Avg. Stride Freq. [Hz]	2.1	2.3	2.3	2.3	2.3	2.3	2.2	
Avg. Stride Length [m]	5.8	7.6	7.6	7.2	7.1	6.9	6.6	



600m

500m

400m

300m

200m

Report Created: Sun 22 June 2025 17:01 GMT+10

1100m

1000m

900m

800m

700m

[] Ranking at each section and finish

-:--- No data available at this section

1200m

NA No data available



0m

Page 3/11

100m



Horse/Jockey Name Final Rank 2 Fastest Section Time (Section) Top Speed [km/h] (Section) Race State Turbulent 2 64.4 (1200m) Finished



Sunshine CoastProfessional

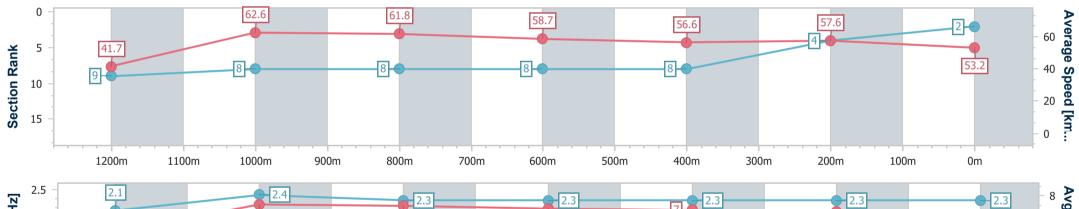
Race 8: TAB BM65 Handicap - 1300m

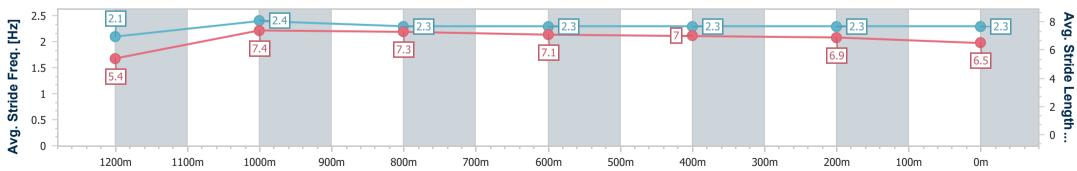


22 June 2025 - 16:35

Track Rating: Heavy 8, Weather: Overcast, Rail Position: +12m

Section	Overall	1200m	1000m	800m	600m	400m	200m
Section Times	1:22.89 [2] (0:08.63)	1:14.26 [9] (0:11.48)	1:02.78 [8] (0:11.72)	0:51.06 [8] (0:12.32)	0:38.74 [8] (0:12.72)	0:26.02 [8] (0:12.53)	0:13.49 [4] (0:13.49)
Average Speed [km/h]	41.7	62.6	61.8	58.7	56.6	57.6	53.2
Top Speed [km/h]	59.5	64.4	63.9	60.1	57.7	57.9	56.5
Avg. Dist. to Rail [m]	2.5	1.2	1.3	1.1	0.2	1.2	4.1
Avg. Stride Freq. [Hz]	2.1	2.4	2.3	2.3	2.3	2.3	2.3
Avg. Stride Length [m]	5.4	7.4	7.3	7.1	7.0	6.9	6.5





Report Created: Sun 22 June 2025 17:01 GMT+10

[] Ranking at each section and finish

-:--- No data available at this section

NA No data available



Page 4/11



Horse/Jockey Name Umetini **Final Rank** 3 0:08.25 (Overall) **Fastest Section Time (Section)** Top Speed [km/h] (Section) 64.3 (1200m) Race State Finished



Sunshine CoastProfessional

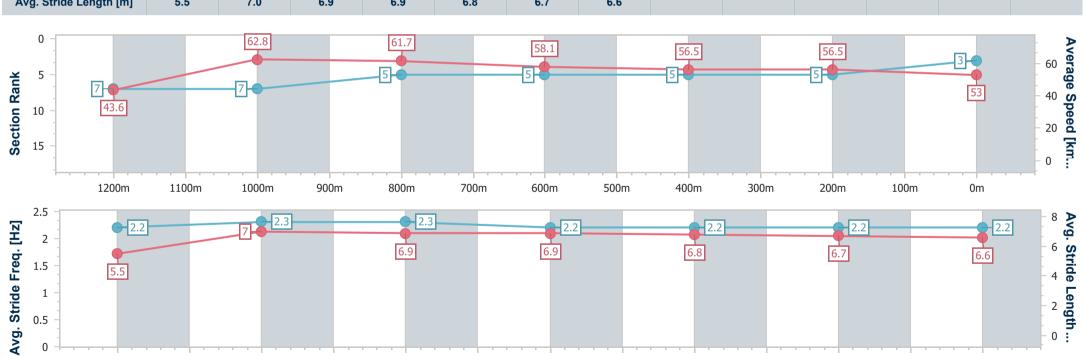
Race 8: TAB BM65 Handicap - 1300m



22 June 2025 - 16:35

Track Rating: Heavy 8, Weather: Overcast, Rail Position: +12m

Section	Overall	1200m	1000m	800m	600m	400m	200m	
Section Times	1:22.98 [3] (0:08.25)	1:14.73 [7] (0:11.49)	1:03.24 [7] (0:11.73)	0:51.51 [5] (0:12.44)	0:39.07 [5] (0:12.75)	0:26.32 [5] (0:12.77)	0:13.55 [5] (0:13.55)	
Average Speed [km/h]	43.6	62.8	61.7	58.1	56.5	56.5	53.0	
Top Speed [km/h]	59.6	64.3	64.1	60.1	56.8	57.0	55.7	
Avg. Dist. to Rail [m]	2.1	1.8	1.6	0.8	0.2	0.2	0.9	
Avg. Stride Freq. [Hz]	2.2	2.3	2.3	2.2	2.2	2.2	2.2	
Avg. Stride Length [m]	5.5	7.0	6.9	6.9	6.8	6.7	6.6	



600m

500m

400m

300m

200m

700m

Report Created: Sun 22 June 2025 17:01 GMT+10

1100m

1000m

900m

800m

[] Ranking at each section and finish No data available at this section

1200m

No data available NA

0.5

-0----

0



0m

100m



Horse/Jockey Name **Famous Pedrille Final Rank Fastest Section Time (Section)** 0:07.92 (Overall) Top Speed [km/h] (Section) 65.0 (1200m) Race State Finished



Sunshine CoastProfessional

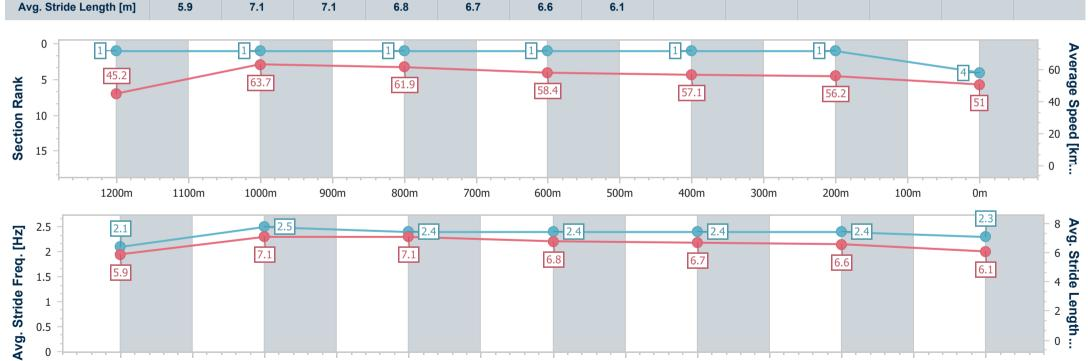
Race 8: TAB BM65 Handicap - 1300m



22 June 2025 - 16:35

Track Rating: Heavy 8, Weather: Overcast, Rail Position: +12m

Section	Overall	1200m	1000m	800m	600m	400m	200m			
Section Times	1:23.01 [4] (0:07.92)	1:15.09 [1] (0:11.33)	1:03.76 [1] (0:11.72)	0:52.04 [1] (0:12.50)	0:39.54 [1] (0:12.65)	0:26.89 [1] (0:12.80)	0:14.09 [1] (0:14.09)			
Average Speed [km/h]	45.2	63.7	61.9	58.4	57.1	56.2	51.0			
Top Speed [km/h]	60.7	65.0	64.9	60.5	58.2	57.5	55.0			
Avg. Dist. to Rail [m]	6.4	4.0	2.3	2.6	0.8	0.4	1.8			
Avg. Stride Freq. [Hz]	2.1	2.5	2.4	2.4	2.4	2.4	2.3			
Avg. Stride Length [m]	5.9	7.1	7.1	6.8	6.7	6.6	6.1			



600m

500m

400m

300m

200m

700m

Report Created: Sun 22 June 2025 17:01 GMT+10

1100m

1000m

900m

800m

[] Ranking at each section and finish No data available at this section

1200m

No data available NA

-0----



0m

100m

Page 6/11



Horse/Jockey Name	Yes To Excess
Final Rank	5
Fastest Section Time (Section)	0:08.14 (Overall)
Top Speed [km/h] (Section)	64.0 (1200m)
Race State	Finished



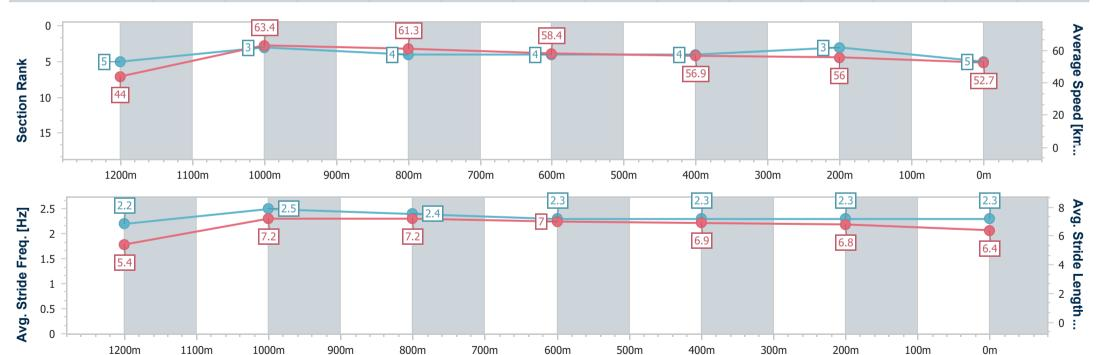
Race 8: TAB BM65 Handicap - 1300m



22 June 2025 - 16:35

Track Rating: Heavy 8, Weather: Overcast, Rail Position: +12m

Section	Overall	1200m	1000m	800m	600m	400m	200m
Section Times	1:23.03 [5] (0:08.14)	1:14.89 [5] (0:11.38)	1:03.51 [3] (0:11.84)	0:51.67 [4] (0:12.43)	0:39.24 [4] (0:12.73)	0:26.51 [4] (0:12.82)	0:13.69 [3] (0:13.69)
Average Speed [km/h]	44.0	63.4	61.3	58.4	56.9	56.0	52.7
Top Speed [km/h]	61.4	64.0	63.8	60.3	57.6	57.3	55.5
Avg. Dist. to Rail [m]	5.5	3.3	2.7	2.0	0.7	2.1	5.9
Avg. Stride Freq. [Hz]	2.2	2.5	2.4	2.3	2.3	2.3	2.3
Avg. Stride Length [m]	5.4	7.2	7.2	7.0	6.9	6.8	6.4



Report Created: Sun 22 June 2025 17:01 GMT+10

[] Ranking at each section and finish

-:--- No data available at this section

NA No data available



Page 7/11



Horse/Jockey Name Persevere Final Rank 6 Fastest Section Time (Section) Top Speed [km/h] (Section) Race State Persevere 6 0:08.59 (Overall) Finished



Sunshine CoastProfessional

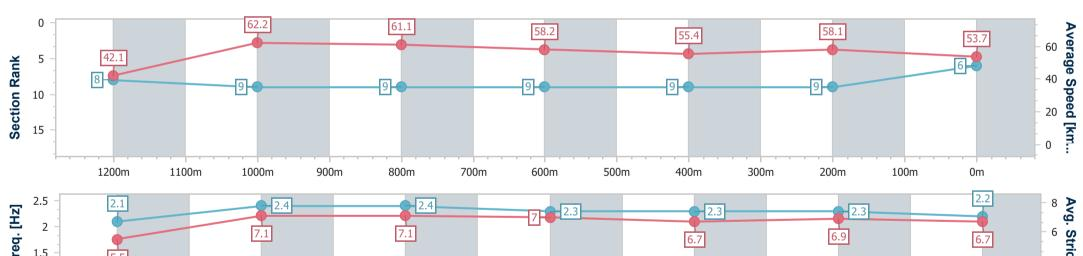
Race 8: TAB BM65 Handicap - 1300m

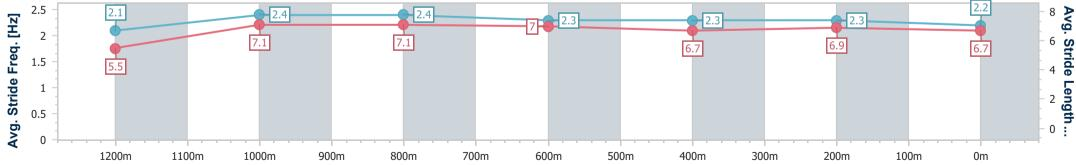


22 June 2025 - 16:35

Track Rating: Heavy 8, Weather: Overcast, Rail Position: +12m

Section	Overall	1200m	1000m	800m	600m	400m	200m			
Section Times	1:23.30 [6] (0:08.59)	1:14.71 [8] (0:11.56)	1:03.15 [9] (0:11.88)	0:51.27 [9] (0:12.50)	0:38.77 [9] (0:13.00)	0:25.77 [9] (0:12.39)	0:13.38 [9] (0:13.38)			
Average Speed [km/h]	42.1	62.2	61.1	58.2	55.4	58.1	53.7			
Top Speed [km/h]	58.5	63.3	62.8	59.4	56.8	58.8	57.5			
Avg. Dist. to Rail [m]	7.3	3.3	2.5	1.4	0.2	0.2	1.5			
Avg. Stride Freq. [Hz]	2.1	2.4	2.4	2.3	2.3	2.3	2.2			
Avg. Stride Length [m]	5.5	7.1	7.1	7.0	6.7	6.9	6.7			





Report Created: Sun 22 June 2025 17:01 GMT+10

[] Ranking at each section and finish

-:--- No data available at this section

NA No data available

Page 8/11



Horse/Jockey Name Fighting Idol Final Rank 7 Fastest Section Time (Section) 0:08.03 (Overall) Top Speed [km/h] (Section) 64.0 (1200m) Race State Finished



Sunshine CoastProfessional

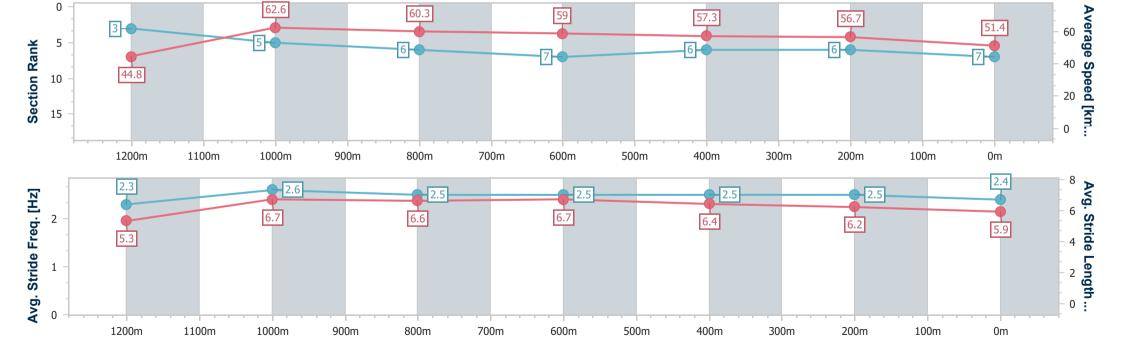
Race 8: TAB BM65 Handicap - 1300m



22 June 2025 - 16:35

Track Rating: Heavy 8, Weather: Overcast, Rail Position: +12m

Section	Overall	1200m	1000m	800m	600m	400m	200m
Section Times	1:23.54 [7] (0:08.03)	1:15.51 [3] (0:11.54)	1:03.97 [5] (0:12.08)	0:51.89 [6] (0:12.42)	0:39.47 [7] (0:12.77)	0:26.70 [6] (0:12.67)	0:14.03 [6] (0:14.03)
Average Speed [km/h]	44.8	62.6	60.3	59.0	57.3	56.7	51.4
Top Speed [km/h]	60.1	64.0	62.9	60.9	59.6	58.2	55.1
Avg. Dist. to Rail [m]	8.0	6.0	5.0	3.1	2.7	2.9	5.3
Avg. Stride Freq. [Hz]	2.3	2.6	2.5	2.5	2.5	2.5	2.4
Avg. Stride Length [m]	5.3	6.7	6.6	6.7	6.4	6.2	5.9



Report Created: Sun 22 June 2025 17:01 GMT+10

[] Ranking at each section and finish

-:--- No data available at this section

NA No data available



Page 9/11



Horse/Jockey Name Final Rank Fastest Section Time (Section) Top Speed [km/h] (Section) Race State Limero 8 0:08.18 (Overall) 63.5 (1200m) Finished



Sunshine CoastProfessional

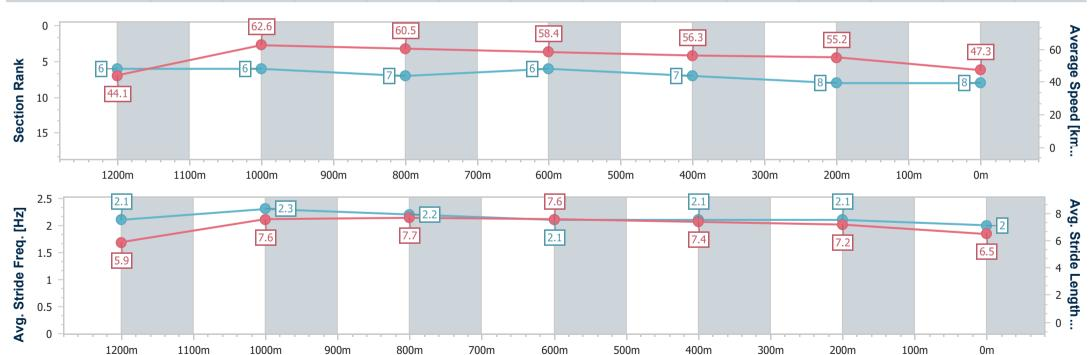
Race 8: TAB BM65 Handicap - 1300m



22 June 2025 - 16:35

Track Rating: Heavy 8, Weather: Overcast, Rail Position: +12m

Section	Overall	1200m	1000m	800m	600m	400m	200m			
Section Times	1:25.12 [8] (0:08.18)	1:16.94 [6] (0:11.47)	1:05.47 [6] (0:12.01)	0:53.46 [7] (0:12.36)	0:41.10 [6] (0:12.84)	0:28.26 [7] (0:13.02)	0:15.24 [8] (0:15.24)			
Average Speed [km/h]	44.1	62.6	60.5	58.4	56.3	55.2	47.3			
Top Speed [km/h]	61.8	63.5	61.7	59.7	57.5	57.1	52.5			
Avg. Dist. to Rail [m]	5.9	4.2	2.3	0.8	0.6	2.3	4.2			
Avg. Stride Freq. [Hz]	2.1	2.3	2.2	2.1	2.1	2.1	2.0			
Avg. Stride Length [m]	5.9	7.6	7.7	7.6	7.4	7.2	6.5			



Report Created: Sun 22 June 2025 17:01 GMT+10

[] Ranking at each section and finish

-:--- No data available at this section

NA No data available



Page 10/11



Horse/Jockey Name Provance Final Rank 9 Fastest Section Time (Section) 0:08.07 (Overall) Top Speed [km/h] (Section) 64.7 (1200m) Race State Finished



Sunshine CoastProfessional

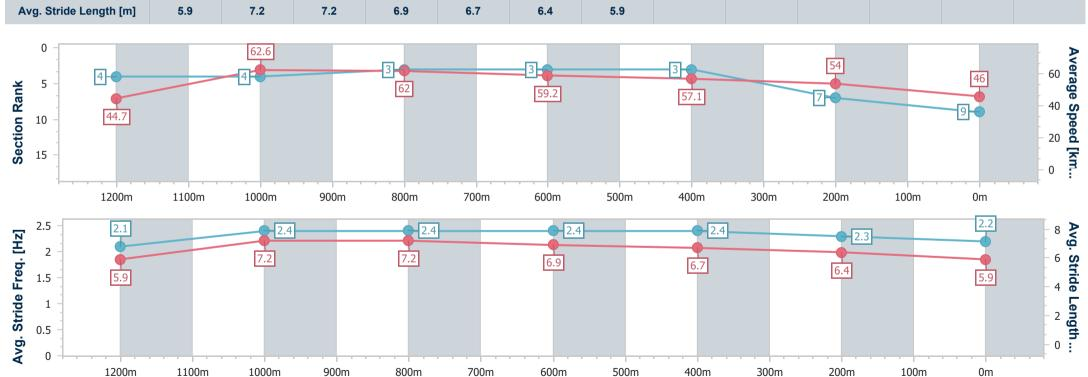
Race 8: TAB BM65 Handicap - 1300m



22 June 2025 - 16:35

Track Rating: Heavy 8, Weather: Overcast, Rail Position: +12m

Section	Overall	1200m	1000m	800m	600m	400m	200m	
Section Times	1:25.29 [9] (0:08.07)	1:17.22 [4] (0:11.47)	1:05.75 [4] (0:11.74)	0:54.01 [3] (0:12.37)	0:41.64 [3] (0:12.66)	0:28.98 [3] (0:13.31)	0:15.67 [7] (0:15.67)	
Average Speed [km/h]	44.7	62.6	62.0	59.2	57.1	54.0	46.0	
Top Speed [km/h]	60.3	64.7	63.4	60.7	57.7	57.2	51.3	
Avg. Dist. to Rail [m]	9.0	7.1	4.1	2.5	0.9	1.2	1.3	
Avg. Stride Freq. [Hz]	2.1	2.4	2.4	2.4	2.4	2.3	2.2	
Avg. Stride Length [m]	5.9	7.2	7.2	6.9	6.7	6.4	5.9	



Report Created: Sun 22 June 2025 17:01 GMT+10

[] Ranking at each section and finish

-:--- No data available at this section

NA No data available



Page 11/11